

# BPTC Key Statistics 2020

# Part 2: Key statistics by provider (full-time BPTC students)

# **Contents**

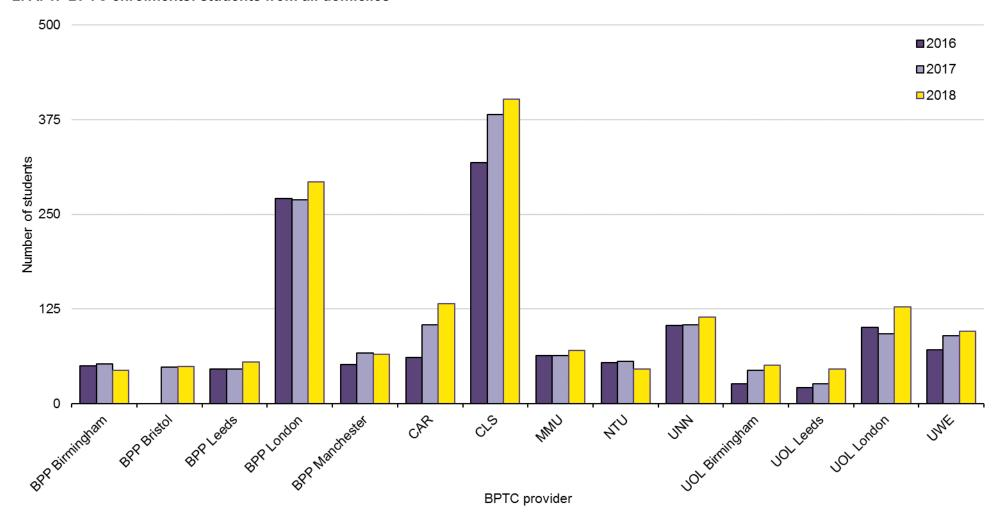
2. A. 2. 1. BPTC results obtained by full-time students: students from all domiciles 2. A. 2. 2. BPTC results obtained by full-time students (grades of BPTC graduates only): students from all domiciles 2. A. 3. Percentage of enrolled full-time students who have completed the BPTC as of summer 2019; students from all domiciles 2. A. 4. Number and percentage of full-time students who passed all BPTC assessments at first or second attempt by provider: students from all domiciles 2. A. 5. 1. Grades obtained by, and outcomes for, full-time BPTC students, by first degree classification: students from all domiciles 2. A. 5. 1. Grades obtained by, and outcomes for, full-time BPTC students, by first degree classification: students from all domiciles – 2016-2018 aggregated 2. A. 5. 3. Grades obtained by, and outcomes for, full-time BPTC students, by first degree classification: UK/EU domiciled students – 2016-2018 aggregated 2. A. 5. 4. Grades obtained by, and outcomes for, full-time BPTC graduates, by first degree classification: UK/EU domiciled students – 2016-2018 aggregated 2. A. 5. 6. Grades obtained by, and outcomes for, full-time BPTC students, by first degree classification: Overseas domiciled students – 2016-2018 aggregated 3. A. 5. 6. Grades obtained by, and outcomes for, full-time BPTC students, by direct degree classification: Overseas domiciled students – 2016-2018 aggregated 3. A. 5. 6. Grades obtained by, and outcomes for, full-time BPTC students, by demicile: those with an upper second-class first-degree classification only – 2016-2018 aggregated 3. A. 7. 1. Grades obtained by, and outcomes for, full-time BPTC students, by ethnicity: UK/EU domiciled students – 2016-2018 aggregated 3. A. 7. 3. Grades obtained by, and outcomes for, full-time BPTC students, by ethnicity: UK/EU domiciled students – 2016-2018 aggregated 3. A. 7. 3. Grades obtained by, and outcomes for, full-time BPTC students, by ethnicity: OK/EU domiciled students – 2016-2018 aggregated 3. A. 8. 2. Grades obtained by, and outcomes for, full-t	2. A. BPTC results and outcomes of full-time students	4
2. A. 2. 2. BPTC results obtained by full-time students (grades of BPTC graduates only): students from all domiciles 2. A. 3. Percentage of enrolled full-time students who passed all BPTC assessments at first or second attempt by provider: students from all domiciles 2. A. 5. 1. Grades obtained by, and outcomes for, full-time BPTC students, by first degree classification: students from all domiciles 2. A. 5. 1. Grades obtained by, and outcomes for, full-time BPTC students, by first degree classification: students from all domiciles – 2016-2018 aggregated 2. A. 5. 3. Grades obtained by, and outcomes for, full-time BPTC students, by first degree classification: UK/EU domiciled students – 2016-2018 aggregated 2. A. 5. 3. Grades obtained by, and outcomes for, full-time BPTC students, by first degree classification: UK/EU domiciled students – 2016-2018 aggregated 2. A. 5. 4. Grades obtained by, and outcomes for, full-time BPTC students, by first degree classification: Overseas domiciled students – 2016-2018 aggregated 2. A. 5. 6. Grades obtained by, and outcomes for, full-time BPTC students, by first degree classification: Overseas domiciled students – 2016-2018 aggregated 2. A. 6. Grades obtained by, and outcomes for, full-time BPTC students, by domicile: those with an upper second-class first-degree classification only 2. A. 5. 4. Grades obtained by, and outcomes for, full-time BPTC students, by demicile: those with an upper second-class first-degree classification only 2. A. 7. 1. Grades obtained by, and outcomes for, full-time BPTC students, by ethnicity: UK/EU domiciled students - 2016-2018 aggregated 2. A. 7. 1. Grades obtained by, and outcomes for, full-time BPTC students, by ethnicity: UK/EU domiciled students - 2016-2018 aggregated 2. A. 7. 3. Grades obtained by, and outcomes for, full-time BPTC students, by gender: Students from all domiciles - 2016-2018 aggregated 2. A. 8. 1. Grades obtained by, and outcomes for, full-time BPTC students, by gender: Students from all domiciles - 2016-2018 aggregated 2. A.	2. A. 1. BPTC enrolments: students from all domiciles	4
2. A. 3. Percentage of enrolled full-time students who have completed the BPTC as of summer 2019: students from all domiciles 2. A. 4. Number and percentage of full-time students who passed all BPTC assessments at first or second attempt by provider: students from all domiciles 2. A. 5. 1. Grades obtained by, and outcomes for, full-time BPTC students, by first degree classification: students from all domiciles – 2016-2018 aggregated 2. A. 5. 2. Grades obtained by, and outcomes for, full-time BPTC students, by first degree classification: UK/EU domiciled students – 2016-2018 aggregated 2. A. 5. 3. Grades obtained by, and outcomes for, full-time BPTC students, by first degree classification: UK/EU domiciled students – 2016-2018 aggregated 2. A. 5. 4. Grades obtained by, and outcomes for, full-time BPTC students, by first degree classification: UK/EU domiciled students – 2016-2018 aggregated 2. A. 5. 6. Grades obtained by, and outcomes for, full-time BPTC students, by first degree classification: Overseas domiciled students – 2016-2018 aggregated 2. A. 5. 6. Grades obtained by, and outcomes for, full-time BPTC students, by domicile: those with an upper second-class first-degree classification only – 2016-2018 aggregated 2. A. 7. 1. Grades obtained by, and outcomes for, full-time BPTC students, by ethnicity: students from all domiciles – 2016-2018 aggregated 2. A. 7. 2. Grades obtained by, and outcomes for, full-time BPTC students, by ethnicity: UK/EU domiciled students – 2016-2018 aggregated 2. A. 7. 3. Grades obtained by, and outcomes for, full-time BPTC students, by ethnicity: UK/EU domiciled students – 2016-2018 aggregated 2. A. 7. 3. Grades obtained by, and outcomes for, full-time BPTC students, by gender: students from all domiciles – 2016-2018 aggregated 2. A. 8. 2. Grades obtained by, and outcomes for, full-time BPTC students, by gender: UK/EU domiciled students – 2016-2018 aggregated 2. A. 8. 2. Grades obtained by, and outcomes for, full-time BPTC students, by gender: students from all domiciles – 2016-201	2. A. 2. 1. BPTC results obtained by full-time students: students from all domiciles	ţ
2. A. 4. Number and percentage of full-time students who passed all BPTC assessments at first or second attempt by provider: students from all domiciles 2. A. 5. 1. Grades obtained by, and outcomes for, full-time BPTC students, by first degree classification: students from all domiciles – 2016-2018 aggregated 2. A. 5. 2. Grades obtained by, and outcomes for, full-time BPTC students, by first degree classification: students from all domiciles – 2016-2018 aggregated 2. A. 5. 3. Grades obtained by, and outcomes for, full-time BPTC students, by first degree classification: UK/EU domiciled students – 2016-2018 aggregated 2. A. 5. 4. Grades obtained by, and outcomes for, full-time BPTC students, by first degree classification: UK/EU domiciled students – 2016-2018 aggregated 2. A. 5. 5. Grades obtained by, and outcomes for, full-time BPTC students, by first degree classification: Overseas domiciled students – 2016-2018 aggregated 2. A. 5. 6. Grades obtained by, and outcomes for, full-time BPTC students, by domicile: those with an upper second-class first-degree classification only – 2016-2018 aggregated 2. A. 7. 1. Grades obtained by, and outcomes for, full-time BPTC students, by ethnicity: UK/EU domiciled students – 2016-2018 aggregated 2. A. 7. 3. Grades obtained by, and outcomes for, full-time BPTC students, by ethnicity: UK/EU domiciled students – 2016-2018 aggregated 2. A. 7. 3. Grades obtained by, and outcomes for, full-time BPTC students, by ethnicity: UK/EU domiciled students – 2016-2018 aggregated 2. A. 8. 3. Grades obtained by, and outcomes for, full-time BPTC students, by gender: uK/EU domiciled students – 2016-2018 aggregated 2. A. 8. 3. Grades obtained by, and outcomes for, full-time BPTC students, by gender: uK/EU domiciled students – 2016-2018 aggregated 2. A. 8. 3. Grades obtained by, and outcomes for, full-time BPTC students, by gender: uK/EU domiciled students – 2016-2018 aggregated 2. A. 8. 3. Grades obtained by, and outcomes for, full-time BPTC students, by gender: uk/EU domiciled students – 2016-2	2. A. 2. 2. BPTC results obtained by full-time students (grades of BPTC graduates only): students from all domiciles	(
domiciles 2. A. 5. 1. Grades obtained by, and outcomes for, full-time BPTC students, by first degree classification: students from all domiciles – 2016-2018 aggregated 2. A. 5. 2. Grades obtained by, and outcomes for, full-time BPTC students, by first degree classification: students from all domiciles – 2016-2018 aggregated 2. A. 5. 3. Grades obtained by, and outcomes for, full-time BPTC students, by first degree classification: UK/EU domiciled students – 2016-2018 aggregated 2. A. 5. 4. Grades obtained by, and outcomes for, full-time BPTC graduates, by first degree classification: UK/EU domiciled students – 2016-2018 aggregated 2. A. 5. 5. Grades obtained by, and outcomes for, full-time BPTC students, by first degree classification: Overseas domiciled students – 2016-2018 aggregated 2. A. 5. 6. Grades obtained by, and outcomes for, full-time BPTC graduates, by first degree classification: Overseas domiciled students – 2016-2018 aggregated 2. A. 5. 6. Grades obtained by, and outcomes for, full-time BPTC students, by domicile: those with an upper second-class first-degree classification only – 2016-2018 aggregated 2. A. 7. 1. Grades obtained by, and outcomes for, full-time BPTC students, by ethnicity: UK/EU domiciled students – 2016-2018 aggregated 2. A. 7. 2. Grades obtained by, and outcomes for, full-time BPTC students, by ethnicity: UK/EU domiciled students - 2016-2018 aggregated 2. A. 8. 2. Grades obtained by, and outcomes for, full-time BPTC students, by gender: UK/EU domiciled students - 2016-2018 aggregated 2. A. 8. 2. Grades obtained by, and outcomes for, full-time BPTC students, by gender: UK/EU domiciled students - 2016-2018 aggregated 2. A. 9. 2. Grades obtained by, and outcomes for, full-time BPTC students, by gender: UK/EU domiciled students - 2016-2018 aggregated 2. A. 9. 2. Grades obtained by, and outcomes for, full-time BPTC students, by gender: voverseas domiciled students - 2016-2018 aggregated 2. A. 9. 2. Grades obtained by, and outcomes for, full-time BPTC students, by gender: voverseas domic	2. A. 3. Percentage of enrolled full-time students who have completed the BPTC as of summer 2019: students from all domiciles	-
2. A. 5. 1. Grades obtained by, and outcomes for, full-time BPTC students, by first degree classification: students from all domiciles – 2016-2018 aggregated 2. A. 5. 2. Grades obtained by, and outcomes for, full-time BPTC students, by first degree classification: UK/EU domiciled students – 2016-2018 aggregated 2. A. 5. 3. Grades obtained by, and outcomes for, full-time BPTC students, by first degree classification: UK/EU domiciled students – 2016-2018 aggregated 2. A. 5. 4. Grades obtained by, and outcomes for, full-time BPTC students, by first degree classification: UK/EU domiciled students – 2016-2018 aggregated 2. A. 5. 5. Grades obtained by, and outcomes for, full-time BPTC students, by first degree classification: Overseas domiciled students – 2016-2018 aggregated 2. A. 5. 6. Grades obtained by, and outcomes for, full-time BPTC students, by domicile: those with an upper second-class first-degree classification only – 2016-2018 aggregated 2. A. 7. 1. Grades obtained by, and outcomes for, full-time BPTC students, by ethnicity: UK/EU domiciled students – 2016-2018 aggregated 2. A. 7. 2. Grades obtained by, and outcomes for, full-time BPTC students, by ethnicity: UK/EU domiciled students - 2016-2018 aggregated 2. A. 8. 1. Grades obtained by, and outcomes for, full-time BPTC students, by ethnicity: Overseas domiciled students - 2016-2018 aggregated 2. A. 8. 2. Grades obtained by, and outcomes for, full-time BPTC students, by ethnicity: UK/EU domiciled students - 2016-2018 aggregated 3. A. 7. 2. Grades obtained by, and outcomes for, full-time BPTC students, by ethnicity: Overseas domiciled students - 2016-2018 aggregated 3. A. 8. 3. Grades obtained by, and outcomes for, full-time BPTC students, by ethnicity: Overseas domiciled students - 2016-2018 aggregated 3. A. 8. 3. Grades obtained by, and outcomes for, full-time BPTC students, by ender: UK/EU domiciled students - 2016-2018 aggregated 3. A. 8. 3. Grades obtained by, and outcomes for, full-time BPTC students, by ender: UK/EU domiciled students - 2016-2018 ag	2. A. 4. Number and percentage of full-time students who passed all BPTC assessments at first or second attempt by provider: students from all	
aggregated 2. A. 5. 2. Grades obtained by, and outcomes for, full-time BPTC graduates, by first degree classification: students from all domiciles – 2016-2018 aggregated 2. A. 5. 3. Grades obtained by, and outcomes for, full-time BPTC students, by first degree classification: UK/EU domiciled students – 2016-2018 aggregated 2. A. 5. 4. Grades obtained by, and outcomes for, full-time BPTC graduates, by first degree classification: UK/EU domiciled students – 2016-2018 aggregated 2. A. 5. 5. Grades obtained by, and outcomes for, full-time BPTC students, by first degree classification: Overseas domiciled students – 2016-2018 aggregated 2. A. 5. 6. Grades obtained by, and outcomes for, full-time BPTC graduates, by first degree classification: Overseas domiciled students – 2016-2018 aggregated 2. A. 6. Grades obtained by, and outcomes for, full-time BPTC students, by domicile: those with an upper second-class first-degree classification only – 2016-2018 aggregated 2. A. 7. 1. Grades obtained by, and outcomes for, full-time BPTC students, by ethnicity: students from all domiciles – 2016-2018 aggregated 2. A. 7. 2. Grades obtained by, and outcomes for, full-time BPTC students, by ethnicity: UK/EU domiciled students – 2016-2018 aggregated 2. A. 8. 1. Grades obtained by, and outcomes for, full-time BPTC students, by ethnicity: overseas domiciled students – 2016-2018 aggregated 2. A. 8. 2. Grades obtained by, and outcomes for, full-time BPTC students, by gender: students from all domiciles - 2016-2018 aggregated 2. A. 8. 2. Grades obtained by, and outcomes for, full-time BPTC students, by gender: UK/EU domiciled students - 2016-2018 aggregated 2. A. 8. 3. Grades obtained by, and outcomes for, full-time BPTC students, by gender: UK/EU domiciled students - 2016-2018 aggregated 2. A. 9. 1. Grades obtained by, and outcomes for, full-time BPTC students, by disability: UK/EU domiciled students - 2016-2018 aggregated 2. A. 9. 2. Grades obtained by, and outcomes for, full-time BPTC students, by disability: UK/EU domiciled students	domiciles	8
2. Ā. 5. 2. Grades obtained by, and outcomes for, full-time BPTC students, by first degree classification: UK/EU domiciled students – 2016-2018 aggregated 2. A. 5. 3. Grades obtained by, and outcomes for, full-time BPTC students, by first degree classification: UK/EU domiciled students – 2016-2018 aggregated 2. A. 5. 4. Grades obtained by, and outcomes for, full-time BPTC students, by first degree classification: UK/EU domiciled students – 2016-2018 aggregated 2. A. 5. 5. Grades obtained by, and outcomes for, full-time BPTC students, by first degree classification: Overseas domiciled students – 2016-2018 aggregated 2. A. 5. 6. Grades obtained by, and outcomes for, full-time BPTC students, by domicile: those with an upper second-class first-degree classification only – 2016-2018 aggregated 2. A. 7. 1. Grades obtained by, and outcomes for, full-time BPTC students, by ethnicity: students from all domiciles – 2016-2018 aggregated 2. A. 7. 3. Grades obtained by, and outcomes for, full-time BPTC students, by ethnicity: UK/EU domiciled students – 2016-2018 aggregated 2. A. 7. 3. Grades obtained by, and outcomes for, full-time BPTC students, by ethnicity: overseas domiciled students – 2016-2018 aggregated 2. A. 8. 1. Grades obtained by, and outcomes for, full-time BPTC students, by gender: students from all domiciles – 2016-2018 aggregated 2. A. 8. 2. Grades obtained by, and outcomes for, full-time BPTC students, by gender: ut/EU domiciled students – 2016-2018 aggregated 2. A. 8. 3. Grades obtained by, and outcomes for, full-time BPTC students, by gender: overseas domiciled students – 2016-2018 aggregated 2. A. 9. 1. Grades obtained by, and outcomes for, full-time BPTC students, by gender: overseas domiciled students – 2016-2018 aggregated 2. A. 9. 2. Grades obtained by, and outcomes for, full-time BPTC students, by gender: overseas domiciled students – 2016-2018 aggregated 2. A. 9. 2. Grades obtained by, and outcomes for, full-time BPTC students, by gender: overseas domiciled students – 2016-2018 aggregated 2. A. 9. 2	2. A. 5. 1. Grades obtained by, and outcomes for, full-time BPTC students, by first degree classification: students from all domiciles – 2016-2018	
aggregated 2. A. 5. 3. Grades obtained by, and outcomes for, full-time BPTC students, by first degree classification: UK/EU domiciled students – 2016-2018 aggregated 2. A. 5. 4. Grades obtained by, and outcomes for, full-time BPTC students, by first degree classification: UK/EU domiciled students – 2016-2018 aggregated 2. A. 5. 5. Grades obtained by, and outcomes for, full-time BPTC students, by first degree classification: Overseas domiciled students – 2016-2018 aggregated 2. A. 5. 6. Grades obtained by, and outcomes for, full-time BPTC graduates, by first degree classification: Overseas domiciled students – 2016-2018 aggregated 2. A. 6. Grades obtained by, and outcomes for, full-time BPTC students, by domicile: those with an upper second-class first-degree classification only – 2016-2018 aggregated 2. A. 7. 1. Grades obtained by, and outcomes for, full-time BPTC students, by ethnicity: students from all domiciles – 2016-2018 aggregated 2. A. 7. 2. Grades obtained by, and outcomes for, full-time BPTC students, by ethnicity: overseas domiciled students - 2016-2018 aggregated 2. A. 7. 3. Grades obtained by, and outcomes for, full-time BPTC students, by ethnicity: overseas domiciled students - 2016-2018 aggregated 2. A. 8. 1. Grades obtained by, and outcomes for, full-time BPTC students, by gender: UK/EU domiciled students - 2016-2018 aggregated 2. A. 8. 2. Grades obtained by, and outcomes for, full-time BPTC students, by gender: UK/EU domiciled students - 2016-2018 aggregated 2. A. 8. 3. Grades obtained by, and outcomes for, full-time BPTC students, by gender: UK/EU domiciled students - 2016-2018 aggregated 2. A. 9. 2. Grades obtained by, and outcomes for, full-time BPTC students, by gender: overseas domiciled students - 2016-2018 aggregated 2. A. 9. 2. Grades obtained by, and outcomes for, full-time BPTC students, by disability: students from all domiciles - 2016-2018 aggregated 2. A. 9. 2. Grades obtained by, and outcomes for, full-time BPTC students, by disability: UK/EU domiciled students - 2016-2018 aggrega		(
2. Ä. Š. 3. Grades obtained by, and outcomes for, full-time BPTC students, by first degree classification: UK/EU domiciled students – 2016-2018 aggregated 2. A. 5. 4. Grades obtained by, and outcomes for, full-time BPTC graduates, by first degree classification: UK/EU domiciled students – 2016-2018 aggregated 2. A. 5. 5. Grades obtained by, and outcomes for, full-time BPTC students, by first degree classification: Overseas domiciled students – 2016-2018 aggregated 2. A. 5. 6. Grades obtained by, and outcomes for, full-time BPTC graduates, by first degree classification: Overseas domiciled students – 2016-2018 aggregated 2. A. 6. 6. Grades obtained by, and outcomes for, full-time BPTC students, by domicile: those with an upper second-class first-degree classification only – 2016-2018 aggregated 2. A. 7. 1. Grades obtained by, and outcomes for, full-time BPTC students, by ethnicity: UK/EU domiciled students – 2016-2018 aggregated 2. A. 7. 2. Grades obtained by, and outcomes for, full-time BPTC students, by ethnicity: UK/EU domiciled students – 2016-2018 aggregated 2. A. 8. 1. Grades obtained by, and outcomes for, full-time BPTC students, by gender: students from all domiciles – 2016-2018 aggregated 3. A. 8. 2. Grades obtained by, and outcomes for, full-time BPTC students, by gender: UK/EU domiciled students – 2016-2018 aggregated 3. A. 8. 3. Grades obtained by, and outcomes for, full-time BPTC students, by gender: overseas domiciled students – 2016-2018 aggregated 3. A. 9. 2. Grades obtained by, and outcomes for, full-time BPTC students, by disability: UK/EU domiciled students – 2016-2018 aggregated 3. A. 9. 2. Grades obtained by, and outcomes for, full-time BPTC students, by disability: UK/EU domiciled students – 2016-2018 aggregated 3. A. 9. 2. Grades obtained by, and outcomes for, full-time BPTC students, by disability: UK/EU domiciled students – 2016-2018 aggregated 3. A. 9. 2. Grades obtained by, and outcomes for, full-time BPTC students, by disability: UK/EU domiciled students – 2016-2018 aggregated 3. B. 2	2. A. 5. 2. Grades obtained by, and outcomes for, full-time BPTC graduates, by first degree classification: students from all domiciles – 2016-2018	
aggregated 2. A. 5. 4. Grades obtained by, and outcomes for, full-time BPTC graduates, by first degree classification: UK/EU domiciled students – 2016-2018 aggregated 2. A. 5. 5. Grades obtained by, and outcomes for, full-time BPTC students, by first degree classification: Overseas domiciled students – 2016-2018 aggregated 2. A. 5. 6. Grades obtained by, and outcomes for, full-time BPTC graduates, by first degree classification: Overseas domiciled students – 2016-2018 aggregated 2. A. 6. Grades obtained by, and outcomes for, full-time BPTC students, by domicile: those with an upper second-class first-degree classification only – 2016-2018 aggregated 2. A. 7. 1. Grades obtained by, and outcomes for, full-time BPTC students, by ethnicity: students from all domiciles – 2016-2018 aggregated 2. A. 7. 2. Grades obtained by, and outcomes for, full-time BPTC students, by ethnicity: UK/EU domiciled students - 2016-2018 aggregated 2. A. 7. 3. Grades obtained by, and outcomes for, full-time BPTC students, by gender: students from all domiciles - 2016-2018 aggregated 3. A. 8. 1. Grades obtained by, and outcomes for, full-time BPTC students, by gender: UK/EU domiciled students - 2016-2018 aggregated 3. A. 8. 3. Grades obtained by, and outcomes for, full-time BPTC students, by gender: UK/EU domiciled students - 2016-2018 aggregated 3. A. 9. 1. Grades obtained by, and outcomes for, full-time BPTC students, by gender: Overseas domiciled students - 2016-2018 aggregated 3. A. 9. 2. Grades obtained by, and outcomes for, full-time BPTC students, by gender: Overseas domiciled students - 2016-2018 aggregated 3. A. 9. 2. Grades obtained by, and outcomes for, full-time BPTC students, by disability: UK/EU domiciled students - 2016-2018 aggregated 3. A. 9. 2. Grades obtained by, and outcomes for, full-time BPTC students, by disability: UK/EU domiciled students - 2016-2018 aggregated 3. A. 9. 2. Grades obtained by, and outcomes for, full-time BPTC students, by disability: UK/EU domiciled students - 2016-2018 aggregated 3. A. 9. 2. Grades		10
2. Å. Š. 4. Grades obtained by, and outcomes for, full-time BPTC students, by first degree classification: UK/EU domiciled students – 2016-2018 aggregated 2. Å. Š. 5. Grades obtained by, and outcomes for, full-time BPTC students, by first degree classification: Overseas domiciled students – 2016-2018 aggregated 2. Å. Š. 6. Grades obtained by, and outcomes for, full-time BPTC students, by domicile: those with an upper second-class first-degree classification only – 2016-2018 aggregated 2. Å. 6. Grades obtained by, and outcomes for, full-time BPTC students, by domicile: those with an upper second-class first-degree classification only – 2016-2018 aggregated 2. Å. 7. 1. Grades obtained by, and outcomes for, full-time BPTC students, by ethnicity: students from all domiciles – 2016-2018 aggregated 2. Å. 7. 2. Grades obtained by, and outcomes for, full-time BPTC students, by ethnicity: overseas domiciled students - 2016-2018 aggregated 2. Å. 7. 3. Grades obtained by, and outcomes for, full-time BPTC students, by gender: students from all domiciles - 2016-2018 aggregated 2. Å. 8. 1. Grades obtained by, and outcomes for, full-time BPTC students, by gender: students from all domiciles - 2016-2018 aggregated 2. Å. 8. 3. Grades obtained by, and outcomes for, full-time BPTC students, by gender: UK/EU domiciled students - 2016-2018 aggregated 2. Å. 9. 1. Grades obtained by, and outcomes for, full-time BPTC students, by disability: students from all domiciles - 2016-2018 aggregated 2. Å. 9. 2. Grades obtained by, and outcomes for, full-time BPTC students, by disability: students from all domiciles - 2016-2018 aggregated 2. Å. 9. 2. Grades obtained by, and outcomes for, full-time BPTC students, by disability: students from all domiciles - 2016-2018 aggregated 2. Å. 9. 2. Grades obtained by, and outcomes for, full-time BPTC students, by disability: students from all domiciles - 2016-2018 aggregated 2. Å. 9. 2. Grades obtained by and outcomes for, full-time BPTC students, by disability: students from all domiciles 2. B. 9. Firs	2. A. 5. 3. Grades obtained by, and outcomes for, full-time BPTC students, by first degree classification: UK/EU domiciled students – 2016-2018	
aggregated 2. A. 5. 5. Grades obtained by, and outcomes for, full-time BPTC students, by first degree classification: Overseas domiciled students – 2016-2018 aggregated 2. A. 5. 6. Grades obtained by, and outcomes for, full-time BPTC graduates, by first degree classification: Overseas domiciled students – 2016-2018 aggregated 2. A. 6. Grades obtained by, and outcomes for, full-time BPTC students, by domicile: those with an upper second-class first-degree classification only 2. A. 7. 1. Grades obtained by, and outcomes for, full-time BPTC students, by ethnicity: students from all domiciles – 2016-2018 aggregated 2. A. 7. 2. Grades obtained by, and outcomes for, full-time BPTC students, by ethnicity: UK/EU domiciled students - 2016-2018 aggregated 2. A. 7. 3. Grades obtained by, and outcomes for, full-time BPTC students, by ethnicity: overseas domiciled students - 2016-2018 aggregated 2. A. 8. 1. Grades obtained by, and outcomes for, full-time BPTC students, by gender: students from all domiciles - 2016-2018 aggregated 2. A. 8. 2. Grades obtained by, and outcomes for, full-time BPTC students, by gender: UK/EU domiciled students - 2016-2018 aggregated 2. A. 9. 1. Grades obtained by, and outcomes for, full-time BPTC students, by gender: overseas domiciled students - 2016-2018 aggregated 2. A. 9. 1. Grades obtained by, and outcomes for, full-time BPTC students, by disability: students from all domiciles - 2016-2018 aggregated 2. A. 9. 1. Grades obtained by, and outcomes for, full-time BPTC students, by disability: UK/EU domiciled students - 2016-2018 aggregated 2. A. 9. 1. Grades obtained by, and outcomes for, full-time BPTC students, by disability: UK/EU domiciled students - 2016-2018 aggregated 2. A. 9. 1. Grades obtained by, and outcomes for full-time BPTC students, by disability: UK/EU domiciled students - 2016-2018 aggregated 2. A. 9. 1. First degree classification of BPTC full-time students; students from all domiciles 2. B. 9. First degree classification of BPTC full-time students; students from all domiciles		1
2. Ä. Š. 5. Grades obtained by, and outcomes for, full-time BPTC students, by first degree classification: Overseas domiciled students – 2016-2018 aggregated 2. A. 5. 6. Grades obtained by, and outcomes for, full-time BPTC graduates, by first degree classification: Overseas domiciled students – 2016-2018 aggregated 2. A. 6. Grades obtained by, and outcomes for, full-time BPTC students, by domicile: those with an upper second-class first-degree classification only – 2016-2018 aggregated 2. A. 7. 1. Grades obtained by, and outcomes for, full-time BPTC students, by ethnicity: students from all domiciles – 2016-2018 aggregated 2. A. 7. 2. Grades obtained by, and outcomes for, full-time BPTC students, by ethnicity: UK/EU domiciled students - 2016-2018 aggregated 2. A. 7. 3. Grades obtained by, and outcomes for, full-time BPTC students, by ethnicity: overseas domiciled students - 2016-2018 aggregated 2. A. 8. 1. Grades obtained by, and outcomes for, full-time BPTC students, by gender: UK/EU domiciled students - 2016-2018 aggregated 2. A. 8. 2. Grades obtained by, and outcomes for, full-time BPTC students, by gender: overseas domiciled students - 2016-2018 aggregated 2. A. 8. 3. Grades obtained by, and outcomes for, full-time BPTC students, by dender: overseas domiciled students - 2016-2018 aggregated 2. A. 9. 1. Grades obtained by, and outcomes for, full-time BPTC students, by disability: students from all domiciles - 2016-2018 aggregated 2. A. 9. 2. Grades obtained by, and outcomes for, full-time BPTC students, by disability: UK/EU domiciled students - 2016-2018 aggregated 2. A. 9. 2. Grades obtained by, and outcomes for, full-time BPTC students, by disability: Students from all domiciles - 2016-2018 aggregated 2. B. 1. Age of full-time BPTC students 2. B. 2. Domicile of full-time BPTC students 3. Erist degree classification of BPTC full-time students: students from all domiciles 3. E. 8. 4. First degree classification of full-time BPTC students, by domicile: 2016-2018 aggregated 3. E. 8. 5. Ranking of university at		
aggregated 2. A. 5. 6. Grades obtained by, and outcomes for, full-time BPTC graduates, by first degree classification: Overseas domiciled students – 2016-2018 aggregated 2. A. 6. Grades obtained by, and outcomes for, full-time BPTC students, by domicile: those with an upper second-class first-degree classification only – 2016-2018 aggregated 2. A. 7. 1. Grades obtained by, and outcomes for, full-time BPTC students, by ethnicity: students from all domiciles – 2016-2018 aggregated 2. A. 7. 2. Grades obtained by, and outcomes for, full-time BPTC students, by ethnicity: UK/EU domiciled students - 2016-2018 aggregated 2. A. 7. 3. Grades obtained by, and outcomes for, full-time BPTC students, by ethnicity: overseas domiciled students - 2016-2018 aggregated 2. A. 8. 1. Grades obtained by, and outcomes for, full-time BPTC students, by gender: students from all domiciles - 2016-2018 aggregated 2. A. 8. 2. Grades obtained by, and outcomes for, full-time BPTC students, by gender: UK/EU domiciled students - 2016-2018 aggregated 2. A. 8. 3. Grades obtained by, and outcomes for, full-time BPTC students, by gender: overseas domiciled students - 2016-2018 aggregated 2. A. 9. 1. Grades obtained by, and outcomes for, full-time BPTC students, by gender: overseas domiciled students - 2016-2018 aggregated 2. A. 9. 1. Grades obtained by, and outcomes for, full-time BPTC students, by disability: students from all domiciles - 2016-2018 aggregated 2. A. 9. 2. Grades obtained by, and outcomes for, full-time BPTC students, by disability: UK/EU domiciled students - 2016-2018 aggregated 2. A. 9. 2. Grades obtained by, and outcomes for, full-time BPTC students, by disability: UK/EU domiciled students - 2016-2018 aggregated 2. A. 9. 2. Grades obtained by, and outcomes for, full-time BPTC students, by disability: UK/EU domiciled students - 2016-2018 aggregated 2. B. 9. 1. Age of full-time BPTC students 2. B. 1. Age of full-time BPTC students 3. Experimental domiciles 3. Experimental domiciles 3. Experimental domiciles 3. Experimental domicile		
2. A. 5. 6. Grades obtained by, and outcomes for, full-time BPTC graduates, by first degree classification: Overseas domiciled students – 2016-2018 aggregated  2. A. 6. Grades obtained by, and outcomes for, full-time BPTC students, by domicile: those with an upper second-class first-degree classification only 2. Deforming aggregated  2. A. 7. 1. Grades obtained by, and outcomes for, full-time BPTC students, by ethnicity: students from all domiciles – 2016-2018 aggregated  2. A. 7. 2. Grades obtained by, and outcomes for, full-time BPTC students, by ethnicity: UK/EU domiciled students - 2016-2018 aggregated  2. A. 7. 3. Grades obtained by, and outcomes for, full-time BPTC students, by ethnicity: overseas domiciled students - 2016-2018 aggregated  2. A. 8. 1. Grades obtained by, and outcomes for, full-time BPTC students, by gender: Students from all domiciles - 2016-2018 aggregated  2. A. 8. 2. Grades obtained by, and outcomes for, full-time BPTC students, by gender: UK/EU domiciled students - 2016-2018 aggregated  2. A. 8. 3. Grades obtained by, and outcomes for, full-time BPTC students, by gender: Overseas domiciled students - 2016-2018 aggregated  2. A. 8. 1. Grades obtained by, and outcomes for, full-time BPTC students, by gender: Overseas domiciled students - 2016-2018 aggregated  2. A. 9. 1. Grades obtained by, and outcomes for, full-time BPTC students, by disability: Students from all domiciles - 2016-2018 aggregated  2. A. 9. 2. Grades obtained by, and outcomes for, full-time BPTC students, by disability: UK/EU domiciled students - 2016-2018 aggregated  2. B. 1. Age of full-time BPTC students  2. B. 2. Domicile of full-time BPTC students  2. B. 3. First degree classification of BPTC full-time students: students from all domiciles  2. B. 4. First degree classification of full-time BPTC students, by domicile: 2016-2018 aggregated  2. B. 5. Ranking of university at which full-time BPTC students studied for first degree: students from all domiciles		,
aggregated 2. A. 6. Grades obtained by, and outcomes for, full-time BPTC students, by domicile: those with an upper second-class first-degree classification only – 2016-2018 aggregated 2. A. 7. 1. Grades obtained by, and outcomes for, full-time BPTC students, by ethnicity: students from all domiciles – 2016-2018 aggregated 2. A. 7. 2. Grades obtained by, and outcomes for, full-time BPTC students, by ethnicity: UK/EU domiciled students - 2016-2018 aggregated 2. A. 7. 3. Grades obtained by, and outcomes for, full-time BPTC students, by ethnicity: overseas domiciled students - 2016-2018 aggregated 2. A. 8. 1. Grades obtained by, and outcomes for, full-time BPTC students, by gender: students from all domiciles - 2016-2018 aggregated 2. A. 8. 2. Grades obtained by, and outcomes for, full-time BPTC students, by gender: UK/EU domiciled students - 2016-2018 aggregated 2. A. 8. 3. Grades obtained by, and outcomes for, full-time BPTC students, by gender: overseas domiciled students - 2016-2018 aggregated 2. A. 9. 1. Grades obtained by, and outcomes for, full-time BPTC students, by gender: overseas domiciled students - 2016-2018 aggregated 2. A. 9. 2. Grades obtained by, and outcomes for, full-time BPTC students, by disability: students from all domiciles - 2016-2018 aggregated 2. A. 9. 2. Grades obtained by, and outcomes for, full-time BPTC students, by disability: UK/EU domiciled students - 2016-2018 aggregated 2. A. 9. 2. Grades obtained by, and outcomes for, full-time BPTC students, by disability: UK/EU domiciled students - 2016-2018 aggregated 2. B. Profile of full-time BPTC students 2. B. 1. Age of full-time BPTC students 2. B. 3. First degree classification of BPTC full-time students: students from all domiciles 2. B. 4. First degree classification of full-time BPTC students, by domicile: 2016-2018 aggregated 2. B. 5. Ranking of university at which full-time BPTC students students form all domiciles		
2. Ä. 6. Grades obtained by, and outcomes for, full-time BPTC students, by domicile: those with an upper second-class first-degree classification only – 2016-2018 aggregated 2. A. 7. 1. Grades obtained by, and outcomes for, full-time BPTC students, by ethnicity: students from all domiciles – 2016-2018 aggregated 2. A. 7. 2. Grades obtained by, and outcomes for, full-time BPTC students, by ethnicity: UK/EU domiciled students - 2016-2018 aggregated 2. A. 7. 3. Grades obtained by, and outcomes for, full-time BPTC students, by ethnicity: overseas domiciled students - 2016-2018 aggregated 2. A. 8. 1. Grades obtained by, and outcomes for, full-time BPTC students, by gender: students from all domiciles - 2016-2018 aggregated 2. A. 8. 2. Grades obtained by, and outcomes for, full-time BPTC students, by gender: UK/EU domiciled students - 2016-2018 aggregated 2. A. 8. 3. Grades obtained by, and outcomes for, full-time BPTC students, by gender: overseas domiciled students - 2016-2018 aggregated 2. A. 9. 1. Grades obtained by, and outcomes for, full-time BPTC students, by disability: students from all domiciles - 2016-2018 aggregated 2. A. 9. 2. Grades obtained by, and outcomes for, full-time BPTC students, by disability: UK/EU domiciled students - 2016-2018 aggregated 2. A. 9. 2. Grades obtained by, and outcomes for, full-time BPTC students, by disability: UK/EU domiciled students - 2016-2018 aggregated 2. B. 1. Age of full-time BPTC students 2. B. 1. Age of full-time BPTC students 2. B. 2. Domicile of full-time BPTC students 2. B. 3. First degree classification of BPTC full-time students: students from all domiciles 2. B. 4. First degree classification of BPTC students, by domicile: 2016-2018 aggregated 2. B. 5. Ranking of university at which full-time BPTC students studied for first degree: students from all domiciles		8
2. A. 7. 1. Grades obtained by, and outcomes for, full-time BPTC students, by ethnicity: students from all domiciles – 2016-2018 aggregated 2. A. 7. 2. Grades obtained by, and outcomes for, full-time BPTC students, by ethnicity: UK/EU domiciled students - 2016-2018 aggregated 2. A. 7. 3. Grades obtained by, and outcomes for, full-time BPTC students, by ethnicity: overseas domiciled students - 2016-2018 aggregated 2. A. 8. 1. Grades obtained by, and outcomes for, full-time BPTC students, by gender: students from all domiciles - 2016-2018 aggregated 2. A. 8. 2. Grades obtained by, and outcomes for, full-time BPTC students, by gender: UK/EU domiciled students - 2016-2018 aggregated 2. A. 8. 3. Grades obtained by, and outcomes for, full-time BPTC students, by gender: overseas domiciled students - 2016-2018 aggregated 2. A. 9. 1. Grades obtained by, and outcomes for, full-time BPTC students, by disability: students from all domiciles - 2016-2018 aggregated 2. A. 9. 2. Grades obtained by, and outcomes for, full-time BPTC students, by disability: UK/EU domiciled students - 2016-2018 aggregated 2. A. 9. 2. Grades obtained by, and outcomes for, full-time BPTC students, by disability: UK/EU domiciled students - 2016-2018 aggregated 2. A. 9. 2. Grades obtained by, and outcomes for, full-time BPTC students, by disability: UK/EU domiciled students - 2016-2018 aggregated 2. A. 9. 2. B. 1. Age of full-time BPTC students 2. B. 2. Domicile of full-time BPTC students 2. B. 3. First degree classification of BPTC full-time students: students from all domiciles 2. B. 3. First degree classification of full-time BPTC students, by domicile: 2016-2018 aggregated 2. B. 5. Ranking of university at which full-time BPTC students studied for first degree: students from all domiciles 2. B. 5. Ranking of university at which full-time BPTC students studied for first degree: students from all domiciles 2. B. 2. B. 2. B. 2. B. 2. B. 2. B. 3. First degree classification of full-time BPTC students, by domicile: 2016-2018 aggregated 2. B. 3. First		14
2. A. 7. 1. Grades obtained by, and outcomes for, full-time BPTC students, by ethnicity: students from all domiciles – 2016-2018 aggregated 2. A. 7. 2. Grades obtained by, and outcomes for, full-time BPTC students, by ethnicity: UK/EU domiciled students - 2016-2018 aggregated 2. A. 7. 3. Grades obtained by, and outcomes for, full-time BPTC students, by ethnicity: overseas domiciled students - 2016-2018 aggregated 2. A. 8. 1. Grades obtained by, and outcomes for, full-time BPTC students, by gender: students from all domiciles - 2016-2018 aggregated 2. A. 8. 2. Grades obtained by, and outcomes for, full-time BPTC students, by gender: UK/EU domiciled students - 2016-2018 aggregated 2. A. 8. 3. Grades obtained by, and outcomes for, full-time BPTC students, by gender: overseas domiciled students - 2016-2018 aggregated 2. A. 9. 1. Grades obtained by, and outcomes for, full-time BPTC students, by disability: students from all domiciles - 2016-2018 aggregated 2. A. 9. 2. Grades obtained by, and outcomes for, full-time BPTC students, by disability: UK/EU domiciled students - 2016-2018 aggregated 2. A. 9. 2. Grades obtained by, and outcomes for, full-time BPTC students, by disability: UK/EU domiciled students - 2016-2018 aggregated 2. A. 9. 2. Grades obtained by, and outcomes for, full-time BPTC students, by disability: UK/EU domiciled students - 2016-2018 aggregated 2. B. 1. Age of full-time BPTC students (as at 1 October in the year of enrolling on a BPTC): students from all domiciles 2. B. 2. Domicile of full-time BPTC students 2. B. 2. Domicile of full-time BPTC students 2. B. 3. First degree classification of BPTC full-time students: students from all domiciles 2. B. 4. First degree classification of full-time BPTC students, by domicile: 2016-2018 aggregated 2. B. 5. Ranking of university at which full-time BPTC students students from all domiciles 2. B. 5. Ranking of university at which full-time BPTC students students from all domiciles 2. B. 5. Ranking of university at which full-time BPTC students students from		nly
2. A. 7. 2. Grades obtained by, and outcomes for, full-time BPTC students, by ethnicity: UK/EU domiciled students - 2016-2018 aggregated 2. A. 7. 3. Grades obtained by, and outcomes for, full-time BPTC students, by ethnicity: overseas domiciled students - 2016-2018 aggregated 2. A. 8. 1. Grades obtained by, and outcomes for, full-time BPTC students, by gender: students from all domiciles - 2016-2018 aggregated 2. A. 8. 2. Grades obtained by, and outcomes for, full-time BPTC students, by gender: UK/EU domiciled students - 2016-2018 aggregated 2. A. 8. 3. Grades obtained by, and outcomes for, full-time BPTC students, by gender: overseas domiciled students - 2016-2018 aggregated 2. A. 9. 1. Grades obtained by, and outcomes for, full-time BPTC students, by disability: students from all domiciles - 2016-2018 aggregated 2. A. 9. 2. Grades obtained by, and outcomes for, full-time BPTC students, by disability: UK/EU domiciled students - 2016-2018 aggregated 2. A. 9. 2. Grades obtained by, and outcomes for, full-time BPTC students, by disability: UK/EU domiciled students - 2016-2018 aggregated 2. A. 9. 2. Grades obtained by, and outcomes for, full-time BPTC students, by disability: UK/EU domiciled students - 2016-2018 aggregated 2. A. 9. 2. B. 1. Age of full-time BPTC students (as at 1 October in the year of enrolling on a BPTC): students from all domiciles 2. B. 2. Domicile of full-time BPTC students 2. B. 2. Domicile of full-time BPTC students students: students from all domiciles 2. B. 2. B. 4. First degree classification of BPTC full-time BPTC students, by domicile: 2016-2018 aggregated 2. B. 5. Ranking of university at which full-time BPTC students studied for first degree: students from all domiciles 2. B. 5. Ranking of university at which full-time BPTC students studied for first degree: students from all domiciles 2. B. 5.		1
2. A. 7. 3. Grades obtained by, and outcomes for, full-time BPTC students, by ethnicity: overseas domiciled students - 2016-2018 aggregated 2. A. 8. 1. Grades obtained by, and outcomes for, full-time BPTC students, by gender: students from all domiciles - 2016-2018 aggregated 2. A. 8. 2. Grades obtained by, and outcomes for, full-time BPTC students, by gender: UK/EU domiciled students - 2016-2018 aggregated 2. A. 8. 3. Grades obtained by, and outcomes for, full-time BPTC students, by gender: overseas domiciled students - 2016-2018 aggregated 2. A. 9. 1. Grades obtained by, and outcomes for, full-time BPTC students, by disability: students from all domiciles - 2016-2018 aggregated 2. A. 9. 2. Grades obtained by, and outcomes for, full-time BPTC students, by disability: UK/EU domiciled students - 2016-2018 aggregated 2. A. 9. 2. Grades obtained by, and outcomes for, full-time BPTC students, by disability: UK/EU domiciled students - 2016-2018 aggregated 2. B. 1. Age of full-time BPTC students (as at 1 October in the year of enrolling on a BPTC): students from all domiciles 2. B. 2. Domicile of full-time BPTC students 2. B. 3. First degree classification of BPTC full-time students: students from all domiciles 2. B. 4. First degree classification of full-time BPTC students, by domicile: 2016-2018 aggregated 2. B. 5. Ranking of university at which full-time BPTC students studied for first degree: students from all domiciles 2.		
2. A. 8. 1. Grades obtained by, and outcomes for, full-time BPTC students, by gender: students from all domiciles - 2016-2018 aggregated 2. A. 8. 2. Grades obtained by, and outcomes for, full-time BPTC students, by gender: UK/EU domiciled students - 2016-2018 aggregated 2. A. 8. 3. Grades obtained by, and outcomes for, full-time BPTC students, by gender: overseas domiciled students - 2016-2018 aggregated 2. A. 9. 1. Grades obtained by, and outcomes for, full-time BPTC students, by disability: students from all domiciles - 2016-2018 aggregated 2. A. 9. 2. Grades obtained by, and outcomes for, full-time BPTC students, by disability: UK/EU domiciled students - 2016-2018 aggregated 2. B. Profile of full-time BPTC students 2. B. 1. Age of full-time students (as at 1 October in the year of enrolling on a BPTC): students from all domiciles 2. B. 2. Domicile of full-time BPTC students 2. B. 3. First degree classification of BPTC full-time students: students from all domiciles 2. B. 4. First degree classification of full-time BPTC students, by domicile: 2016-2018 aggregated 2. B. 5. Ranking of university at which full-time BPTC students studied for first degree: students from all domiciles		
2. A. 8. 2. Grades obtained by, and outcomes for, full-time BPTC students, by gender: UK/EU domiciled students - 2016-2018 aggregated 2. A. 8. 3. Grades obtained by, and outcomes for, full-time BPTC students, by gender: overseas domiciled students - 2016-2018 aggregated 2. A. 9. 1. Grades obtained by, and outcomes for, full-time BPTC students, by disability: students from all domiciles - 2016-2018 aggregated 2. A. 9. 2. Grades obtained by, and outcomes for, full-time BPTC students, by disability: UK/EU domiciled students - 2016-2018 aggregated 2. B. 1. Age of full-time BPTC students (as at 1 October in the year of enrolling on a BPTC): students from all domiciles 2. B. 2. Domicile of full-time BPTC students 2. B. 3. First degree classification of BPTC full-time students: students from all domiciles 2. B. 4. First degree classification of full-time BPTC students, by domicile: 2016-2018 aggregated 2. B. 5. Ranking of university at which full-time BPTC students studied for first degree: students from all domiciles 2.		
<ul> <li>2. A. 8. 3. Grades obtained by, and outcomes for, full-time BPTC students, by gender: overseas domiciled students - 2016-2018 aggregated</li> <li>2. A. 9. 1. Grades obtained by, and outcomes for, full-time BPTC students, by disability: students from all domiciles - 2016-2018 aggregated</li> <li>2. A. 9. 2. Grades obtained by, and outcomes for, full-time BPTC students, by disability: UK/EU domiciled students – 2016-2018 aggregated</li> <li>2. B. Profile of full-time BPTC students</li> <li>2. B. 1. Age of full-time students (as at 1 October in the year of enrolling on a BPTC): students from all domiciles</li> <li>2. B. 2. Domicile of full-time BPTC students</li> <li>2. B. 3. First degree classification of BPTC full-time students: students from all domiciles</li> <li>2. B. 4. First degree classification of full-time BPTC students, by domicile: 2016-2018 aggregated</li> <li>2. B. 5. Ranking of university at which full-time BPTC students studied for first degree: students from all domiciles</li> </ul>		
<ul> <li>2. A. 9. 1. Grades obtained by, and outcomes for, full-time BPTC students, by disability: students from all domiciles - 2016-2018 aggregated</li> <li>2. A. 9. 2. Grades obtained by, and outcomes for, full-time BPTC students, by disability: UK/EU domiciled students – 2016-2018 aggregated</li> <li>2. B. Profile of full-time BPTC students</li> <li>2. B. 1. Age of full-time students (as at 1 October in the year of enrolling on a BPTC): students from all domiciles</li> <li>2. B. 2. Domicile of full-time BPTC students</li> <li>2. B. 3. First degree classification of BPTC full-time students: students from all domiciles</li> <li>2. B. 4. First degree classification of full-time BPTC students, by domicile: 2016-2018 aggregated</li> <li>2. B. 5. Ranking of university at which full-time BPTC students studied for first degree: students from all domiciles</li> </ul>		20
<ul> <li>2. A. 9. 2. Grades obtained by, and outcomes for, full-time BPTC students, by disability: UK/EU domiciled students – 2016-2018 aggregated</li> <li>2. B. Profile of full-time BPTC students</li> <li>2. B. 1. Age of full-time students (as at 1 October in the year of enrolling on a BPTC): students from all domiciles</li> <li>2. B. 2. Domicile of full-time BPTC students</li> <li>2. B. 3. First degree classification of BPTC full-time students: students from all domiciles</li> <li>2. B. 4. First degree classification of full-time BPTC students, by domicile: 2016-2018 aggregated</li> <li>2. B. 5. Ranking of university at which full-time BPTC students studied for first degree: students from all domiciles</li> </ul>		
2. B. Profile of full-time BPTC students 2. B. 1. Age of full-time students (as at 1 October in the year of enrolling on a BPTC): students from all domiciles 2. B. 2. Domicile of full-time BPTC students 2. B. 3. First degree classification of BPTC full-time students: students from all domiciles 2. B. 4. First degree classification of full-time BPTC students, by domicile: 2016-2018 aggregated 2. B. 5. Ranking of university at which full-time BPTC students studied for first degree: students from all domiciles 2. B. 5. Ranking of university at which full-time BPTC students studied for first degree: students from all domiciles		
<ul> <li>2. B. 1. Age of full-time students (as at 1 October in the year of enrolling on a BPTC): students from all domiciles</li> <li>2. B. 2. Domicile of full-time BPTC students</li> <li>2. B. 3. First degree classification of BPTC full-time students: students from all domiciles</li> <li>2. B. 4. First degree classification of full-time BPTC students, by domicile: 2016-2018 aggregated</li> <li>2. B. 5. Ranking of university at which full-time BPTC students studied for first degree: students from all domiciles</li> <li>2. B. 5. Ranking of university at which full-time BPTC students studied for first degree: students from all domiciles</li> </ul>	2. A. 9. 2. Grades obtained by, and outcomes for, full-time BPTC students, by disability: UK/EU domiciled students – 2016-2018 aggregated	2.
<ul> <li>2. B. 1. Age of full-time students (as at 1 October in the year of enrolling on a BPTC): students from all domiciles</li> <li>2. B. 2. Domicile of full-time BPTC students</li> <li>2. B. 3. First degree classification of BPTC full-time students: students from all domiciles</li> <li>2. B. 4. First degree classification of full-time BPTC students, by domicile: 2016-2018 aggregated</li> <li>2. B. 5. Ranking of university at which full-time BPTC students studied for first degree: students from all domiciles</li> <li>2. B. 5. Ranking of university at which full-time BPTC students studied for first degree: students from all domiciles</li> </ul>	2 B Profile of full-time RPTC students	2
<ul> <li>2. B. 2. Domicile of full-time BPTC students</li> <li>2. B. 3. First degree classification of BPTC full-time students: students from all domiciles</li> <li>2. B. 4. First degree classification of full-time BPTC students, by domicile: 2016-2018 aggregated</li> <li>2. B. 5. Ranking of university at which full-time BPTC students studied for first degree: students from all domiciles</li> </ul>		
<ul> <li>2. B. 3. First degree classification of BPTC full-time students: students from all domiciles</li> <li>2. B. 4. First degree classification of full-time BPTC students, by domicile: 2016-2018 aggregated</li> <li>2. B. 5. Ranking of university at which full-time BPTC students studied for first degree: students from all domiciles</li> <li>2. B. 5. Ranking of university at which full-time BPTC students studied for first degree: students from all domiciles</li> </ul>	· · · · · · · · · · · · · · · · · · ·	
2. B. 4. First degree classification of full-time BPTC students, by domicile: 2016-2018 aggregated 2. B. 5. Ranking of university at which full-time BPTC students studied for first degree: students from all domiciles 2. B. 5. Ranking of university at which full-time BPTC students studied for first degree: students from all domiciles		
2. B. 5. Ranking of university at which full-time BPTC students studied for first degree: students from all domiciles		
	2. B. 6. Full-time BPTC students who completed a law degree or Graduate Diploma in Law (GDL): students from all domiciles	29

2. B. 7. 1. Ethnicity of full-time BPTC students: students from all domiciles – 2016-2018 aggregated	30
2. B. 7. 2. Ethnicity of full-time BPTC students: UK/EU domiciled students – 2016-2018 aggregated	31
2. B. 7. 3. Ethnicity of full-time BPTC students: overseas domiciled students only – 2016-2018 aggregated	32
2. B. 8. Gender of full-time BPTC students: students from all domiciles – 2016-2018 aggregated	33
2. B. 9. Declared disability of full-time BPTC students: students from all domiciles - 2016-2018 aggregated	34

# 2. A. BPTC results and outcomes of full-time students

2. A. sets out an overview of the results and outcomes obtained by full-time students enrolled on the BPTC.

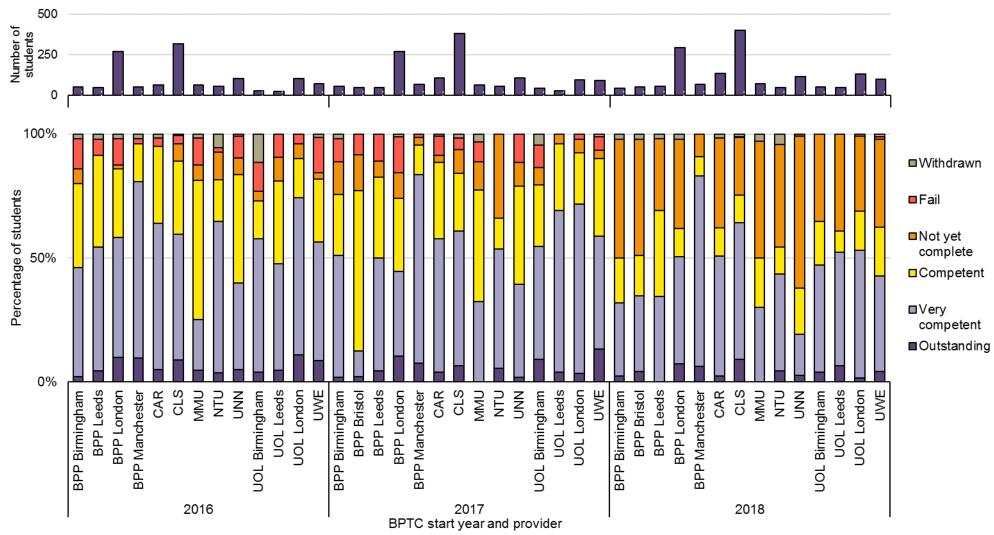
#### 2. A. 1. BPTC enrolments: students from all domiciles



Note

1. The number of enrolments are those reported and validated by providers in the collection of key statistics.

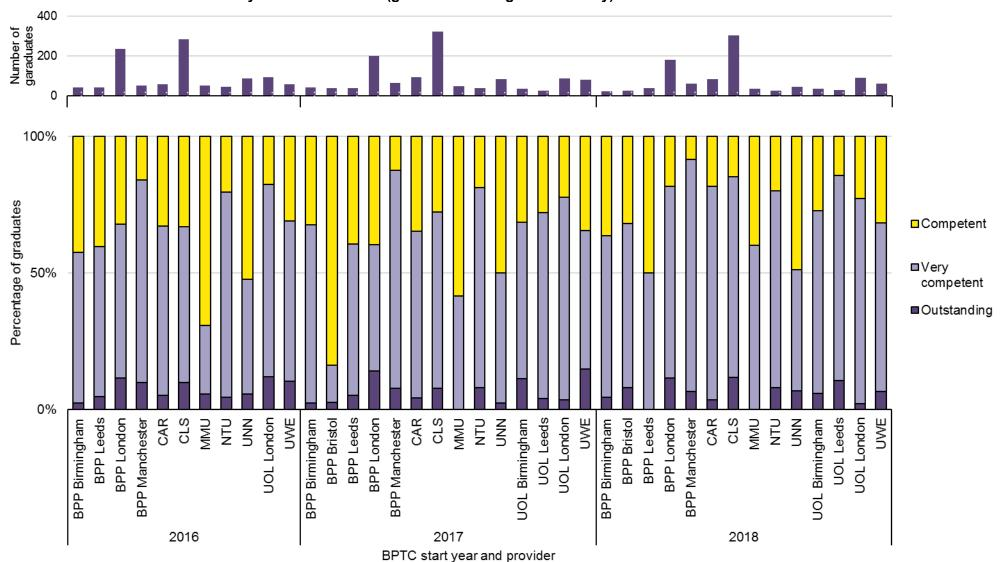
# 2. A. 2. 1. BPTC results obtained by full-time students: students from all domiciles



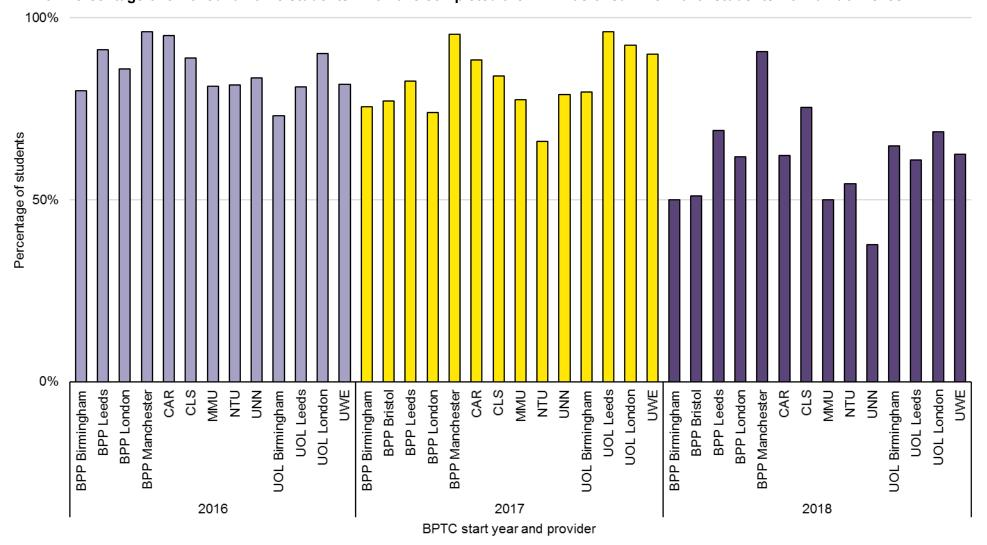
#### Note

1. Up until 2016/17, a student who failed an assessment was usually permitted one further opportunity to re-take the failed assessment. From 2016/17 this was changed to two further opportunities. As of when this data was collected, students who enrolled in 2018/19 who undertook a re-sit and did not pass would be yet to undertake their second re-sit, meaning these students could not have yet failed the course other than in exceptional circumstances.

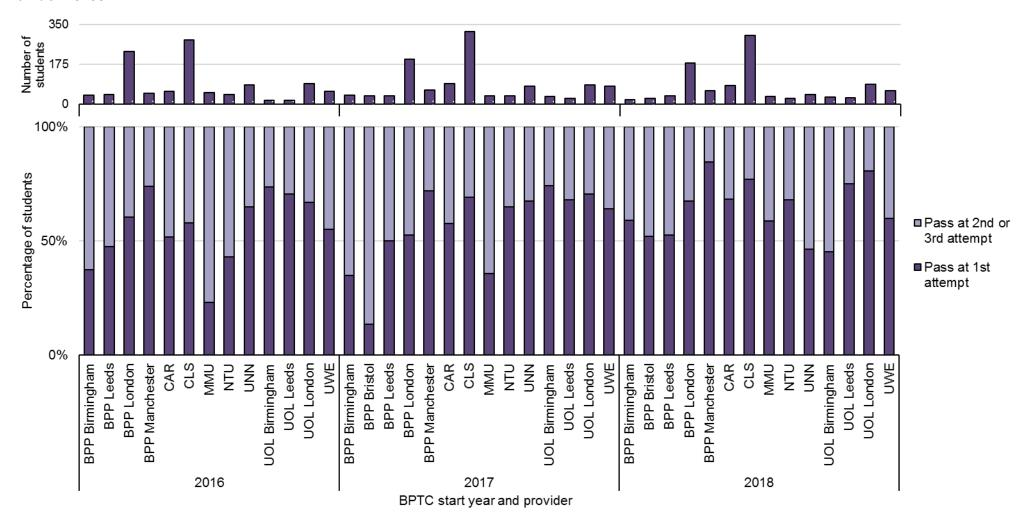
# 2. A. 2. 2. BPTC results obtained by full-time students (grades of BPTC graduates only): students from all domiciles



# 2. A. 3. Percentage of enrolled full-time students who have completed the BPTC as of summer 2019: students from all domiciles

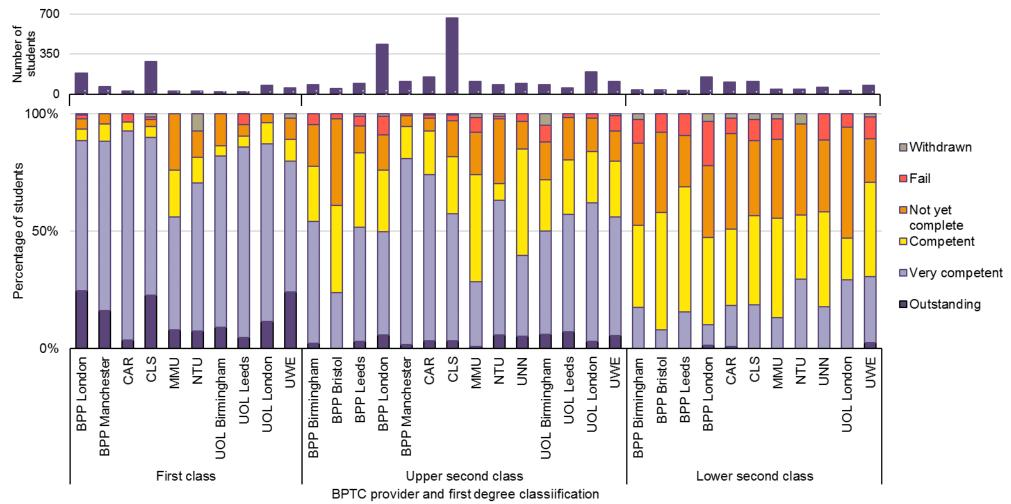


# 2. A. 4. Number and percentage of full-time students who passed all BPTC assessments at first or second attempt by provider: students from all domiciles



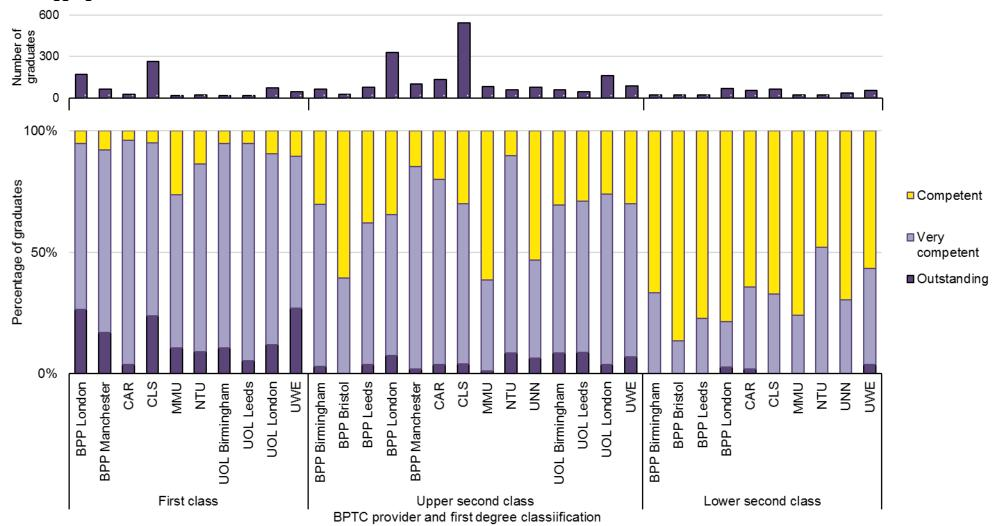
- 1. Previously, a student who failed an assessment was usually permitted one further opportunity to re-take the failed assessment (shown as "Pass at 2nd attempt" in the chart). From 2016/17 this was changed to two further opportunities. Information on failure and re-assessment is contained in the <a href="https://example.com/BPTC">BPTC</a>
  Handbook.
- 2. If a student takes more than one attempt to pass all BPTC assessments they will not be able to achieve an "Outstanding" grade.

# 2. A. 5. 1. Grades obtained by, and outcomes for, full-time BPTC students, by first degree classification: students from all domiciles – 2016-2018 aggregated



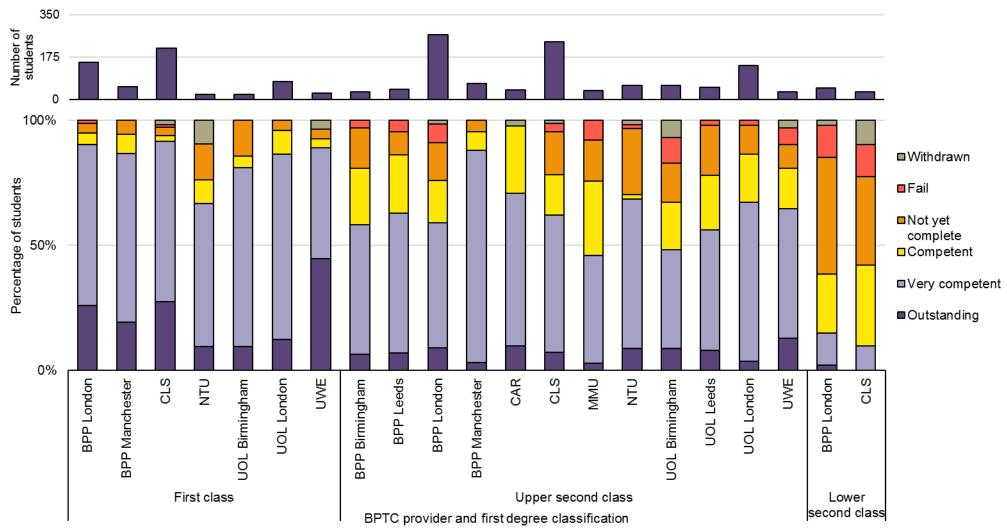
- 1. The minimum entry requirement for admission to the BPTC is a lower second class degree; in exceptional circumstances, students may be admitted to the BPTC with a different academic qualification. This is conditional on the granting of a waiver by the Bar Standards Board. Such students are not included in these charts.
- 2. The results of several providers are not represented in the above owing to a small number of students (<20).

# 2. A. 5. 2. Grades obtained by, and outcomes for, full-time BPTC graduates, by first degree classification: students from all domiciles – 2016-2018 aggregated



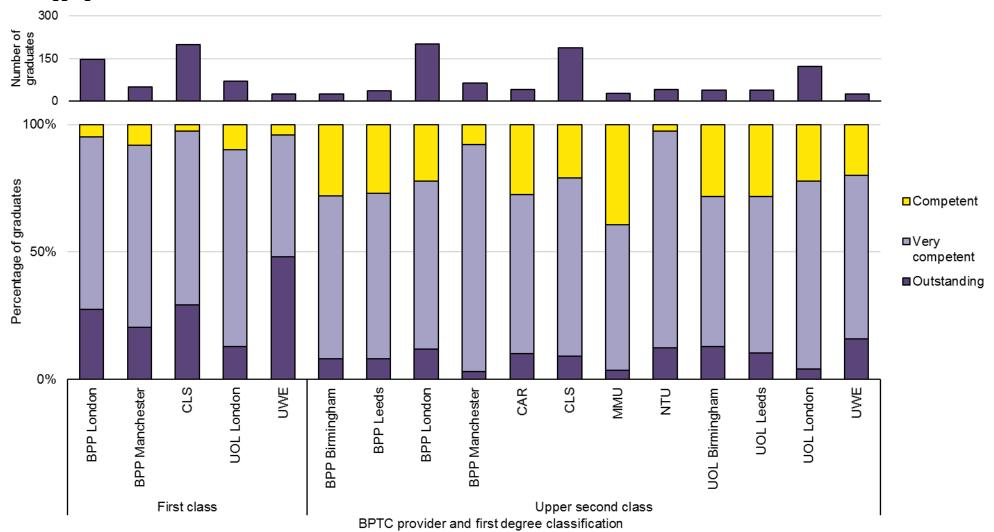
- 1. The minimum entry requirement for admission to the BPTC is a lower second class degree; in exceptional circumstances, students may be admitted to the BPTC with a different academic qualification. This is conditional on the granting of a waiver by the Bar Standards Board. Such students are not included in these charts.
- 2. The results of several providers are not represented in the above owing to a small number of students (<20).

# 2. A. 5. 3. Grades obtained by, and outcomes for, full-time BPTC students, by first degree classification: UK/EU domiciled students – 2016-2018 aggregated



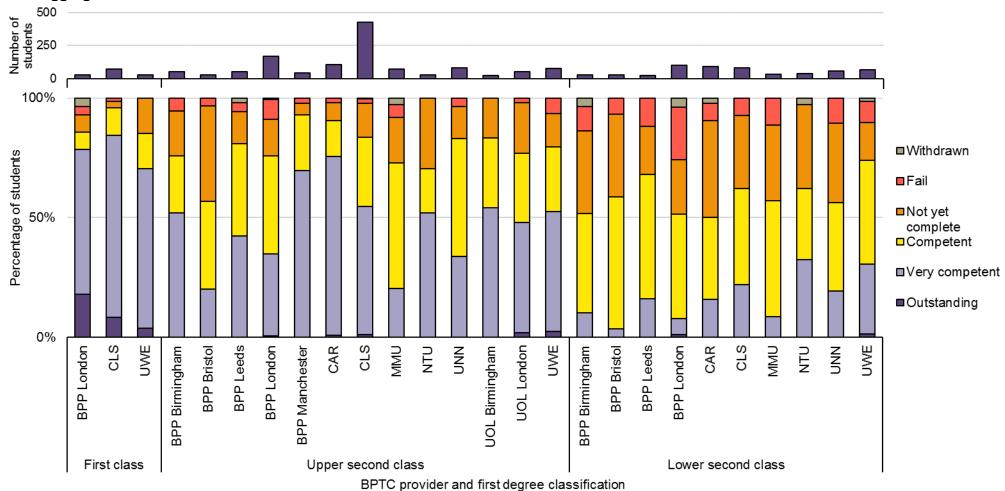
- 1. The minimum entry requirement for admission to the BPTC is a lower second class degree; in exceptional circumstances, students may be admitted to the BPTC with a different academic qualification. This is conditional on the granting of a waiver by the Bar Standards Board. Such students are not included in these charts.
- 2. The results of several providers are not represented in the above owing to a small number of students (<20).

# 2. A. 5. 4. Grades obtained by, and outcomes for, full-time BPTC graduates, by first degree classification: UK/EU domiciled students – 2016-2018 aggregated



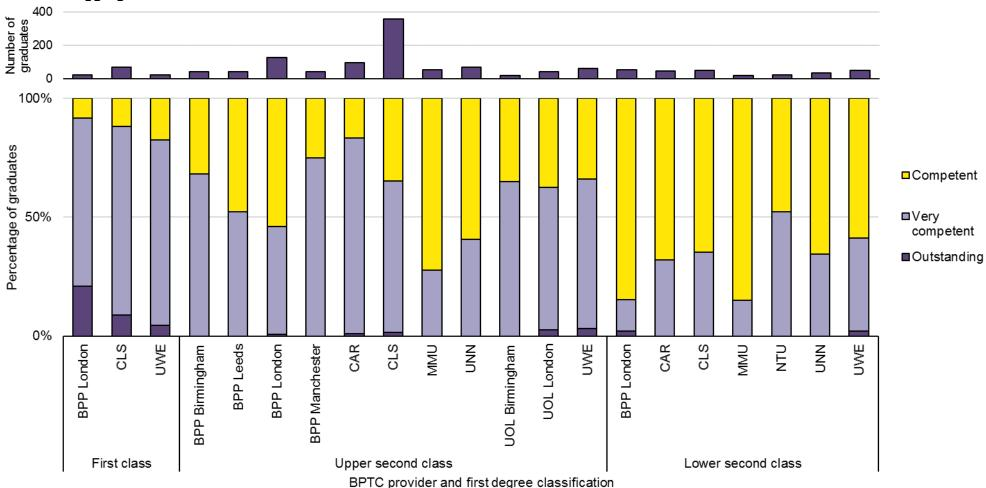
- 1. The minimum entry requirement for admission to the BPTC is a lower second class degree; in exceptional circumstances, students may be admitted to the BPTC with a different academic qualification. This is conditional on the granting of a waiver by the Bar Standards Board. Such students are not included in these charts.
- 2. The results of several providers are not represented in the above owing to a small number of students (<20).

# 2. A. 5. 5. Grades obtained by, and outcomes for, full-time BPTC students, by first degree classification: Overseas domiciled students – 2016-2018 aggregated



- 1. The minimum entry requirement for admission to the BPTC is a lower second class degree; in exceptional circumstances, students may be admitted to the BPTC with a different academic qualification. This is conditional on the granting of a waiver by the Bar Standards Board. Such students are not included in these charts.
- 2. The results of several providers are not represented in the above owing to a small number of students (< 20).

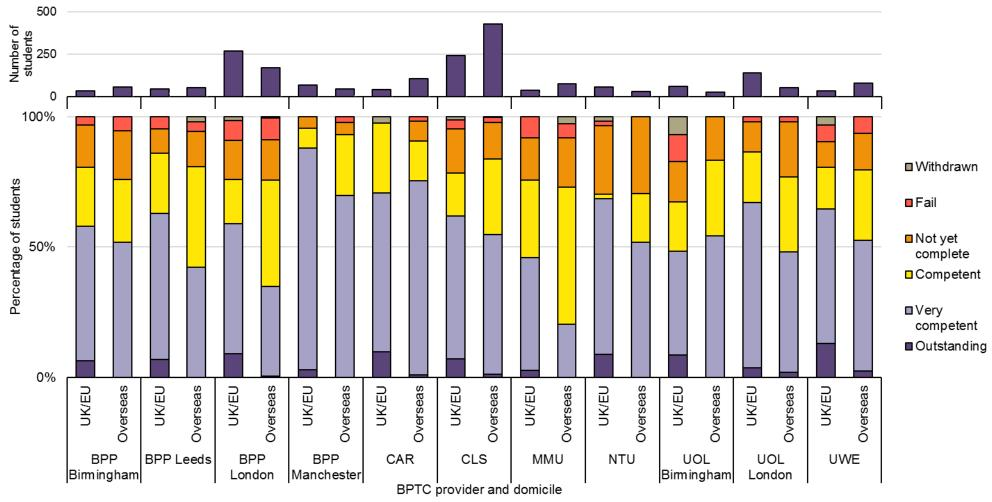
# 2. A. 5. 6. Grades obtained by, and outcomes for, full-time BPTC graduates, by first degree classification: Overseas domiciled students – 2016-2018 aggregated



#### Notes

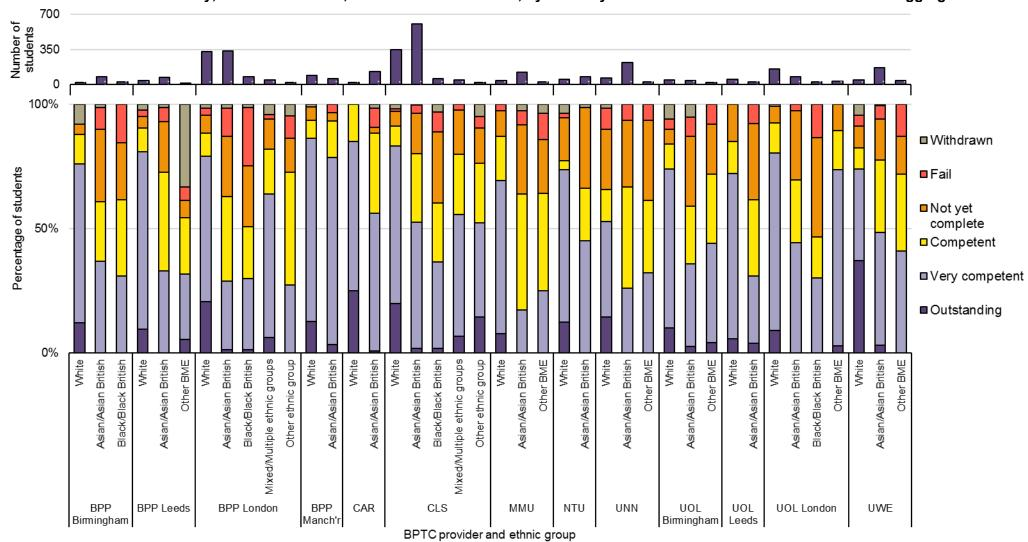
1. The minimum entry requirement for admission to the BPTC is a lower second class degree; in exceptional circumstances, students may be admitted to the BPTC with a different academic qualification. This is conditional on the granting of a waiver by the Bar Standards Board. Such students are not included in these charts. The results of several providers are not represented in the above owing to a small number of students (<20).

# 2. A. 6. Grades obtained by, and outcomes for, full-time BPTC students, by domicile: those with an upper second-class first-degree classification only – 2016-2018 aggregated



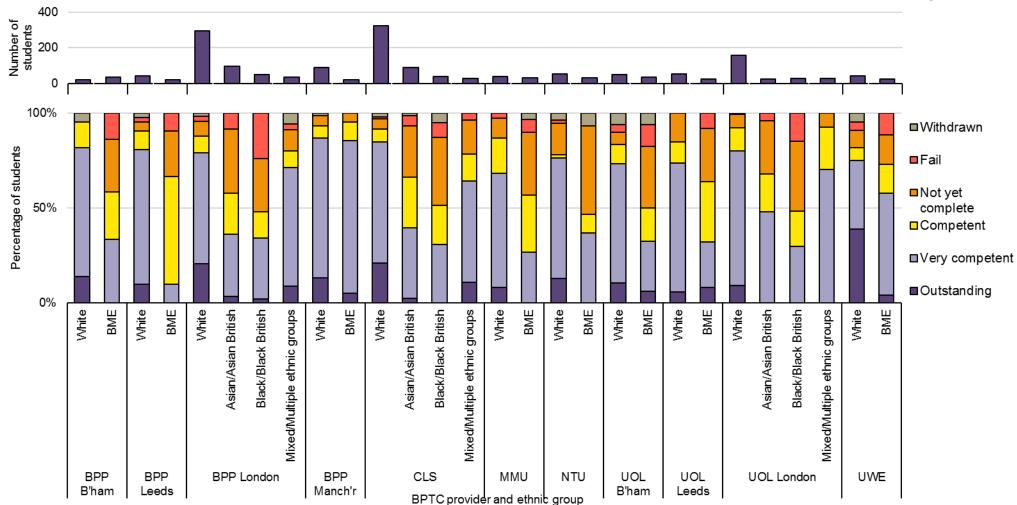
- 1. This chart shows domicile i.e. the student's place of permanent residence prior to starting the course.
- 2. Data for students from the United Kingdom and the European Union have been merged.
- 3. The results of several providers are not represented in the above owing to a small number of students (<20).
- 4. Chart 2.A.6.2 has not been included this year owing to there only being three providers with 20 or more UK/EU students with a lower second class degree.

## 2. A. 7. 1. Grades obtained by, and outcomes for, full-time BPTC students, by ethnicity: students from all domiciles - 2016-2018 aggregated



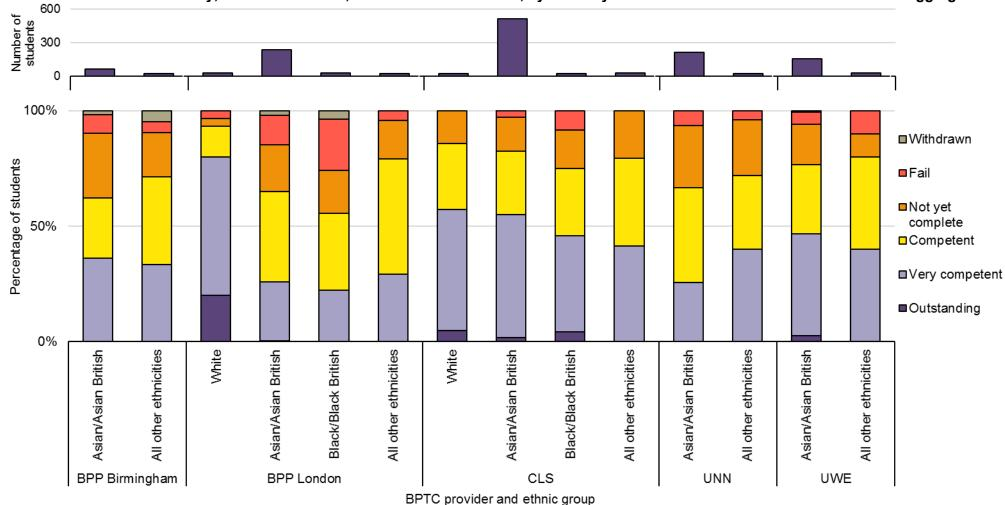
- 1. Students are not required to declare their ethnicity, but around 94 per cent of 2016-2018 full-time students have done so. Data for those where information on ethnicity has not been provided are not included in the above.
- 2. Where relevant data are further grouped in cases where the number of students in more dissagregated ethnic groupings that would be considered a Black, Asian or other minority ethnic group are too small to provide meaningful statistics.
- 3. The results of several providers are not represented in the above owing to a small number of students (<20).

# 2. A. 7. 2. Grades obtained by, and outcomes for, full-time BPTC students, by ethnicity: UK/EU domiciled students - 2016-2018 aggregated



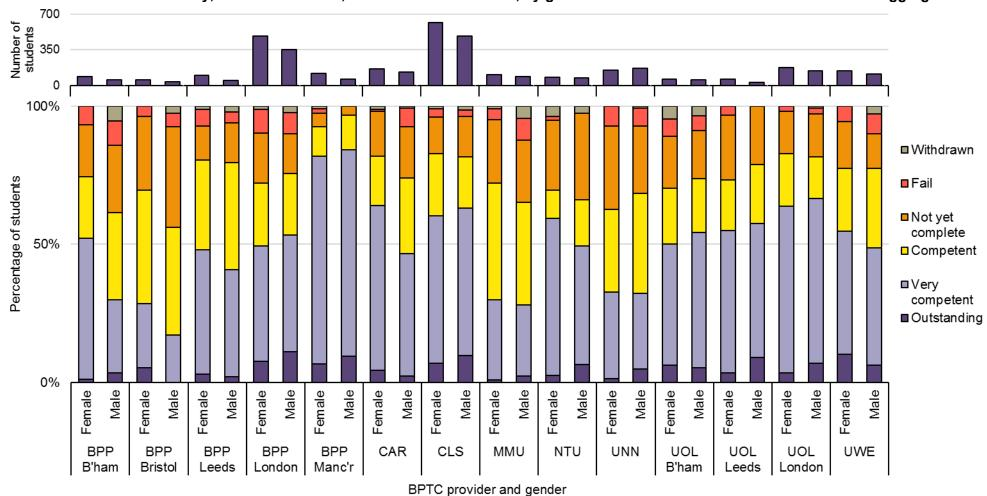
- 1. Students are not required to declare their ethnicity, but around 94 per cent of 2016-2018 full-time students have done so. Data for those where information on ethnicity has not been provided are not included in the above.
- 2. Data are grouped in cases where the number of students in the relevant ethnic groups are too small to provide meaningful statistics. Such groupings are categorised as "BME" (Black and Minority Ethnic) in the above.
- 3. The results of several providers are not represented in the above owing to a small number of students (<20).

## 2. A. 7. 3. Grades obtained by, and outcomes for, full-time BPTC students, by ethnicity: overseas domiciled students - 2016-2018 aggregated



- 1. Students are not required to declare their ethnicity, but around 94 per cent of 2016-2018 full-time students have done so. Data for those where information on ethnicity has not been provided are not included in the above.
- 2. Data are grouped in cases where the number of students in the relevant ethnic groups is too small to provide meaningful statistics. Such groupings are categorised as "Other" in the above.
- 3. The results of several providers are not represented in the above owing to a small number of students (<20).

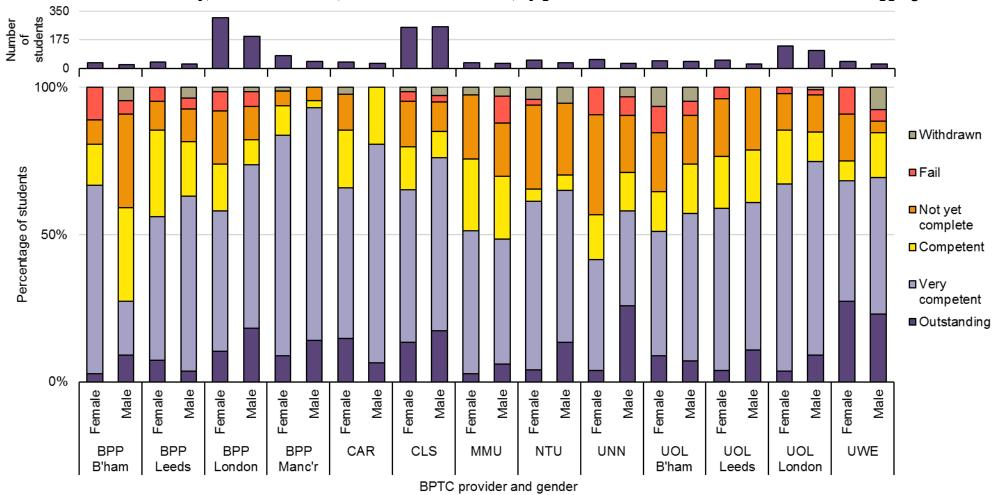
## 2. A. 8. 1. Grades obtained by, and outcomes for, full-time BPTC students, by gender: students from all domiciles - 2016-2018 aggregated



#### Notes

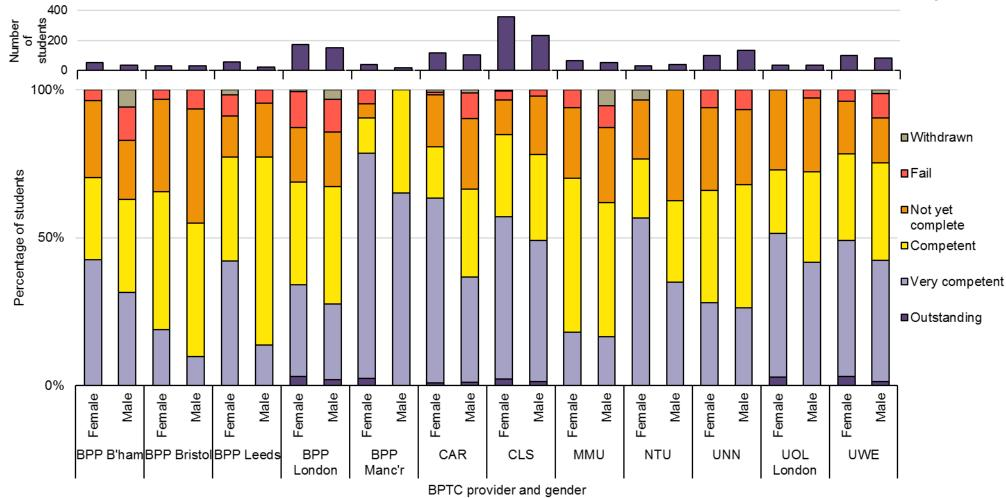
1. Students are not required to declare their gender, but almost 100 per cent of 2016-2018 full-time students have done so. Data for those where information on gender has not been provided are not included in the above.

## 2. A. 8. 2. Grades obtained by, and outcomes for, full-time BPTC students, by gender: UK/EU domiciled students - 2016-2018 aggregated



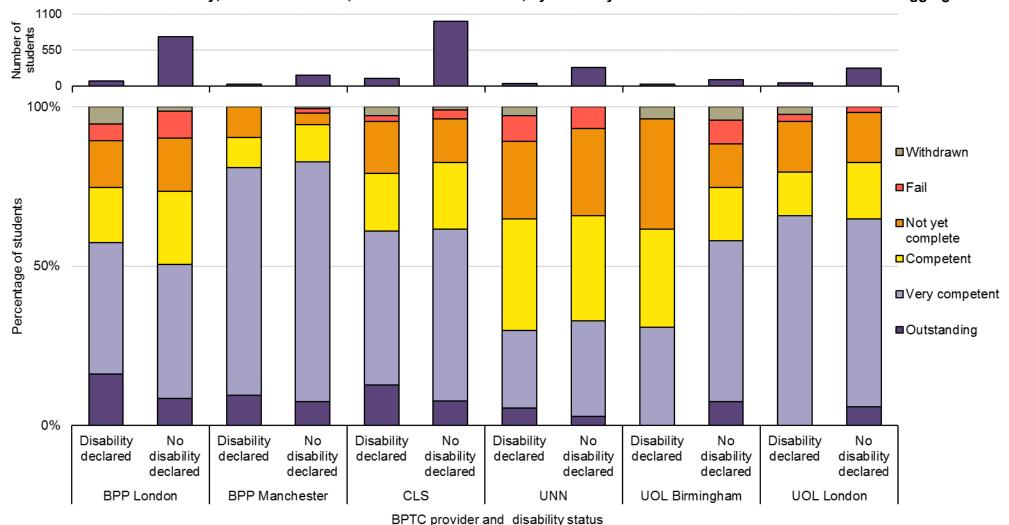
- 1. Students are not required to declare their gender, but almost 100 per cent of 2016-2018 full-time students have done so. Data for those where information on gender has not been provided are not included in the above.
- 2. Results for BPP Bristol have not been included in the above owing to small cohort size (<20) for males and females.

# 2. A. 8. 3. Grades obtained by, and outcomes for, full-time BPTC students, by gender: overseas domiciled students - 2016-2018 aggregated



- 1. Students are not required to declare their gender, but almost 100 per cent of 2016-2018 full-time students have done so. Data for those where information on gender has not been provided are not included in the above.
- 2. Results for UOL Birmingham and UOL Leeds have not been included in the above owing to small cohort size (<20) for males and females.

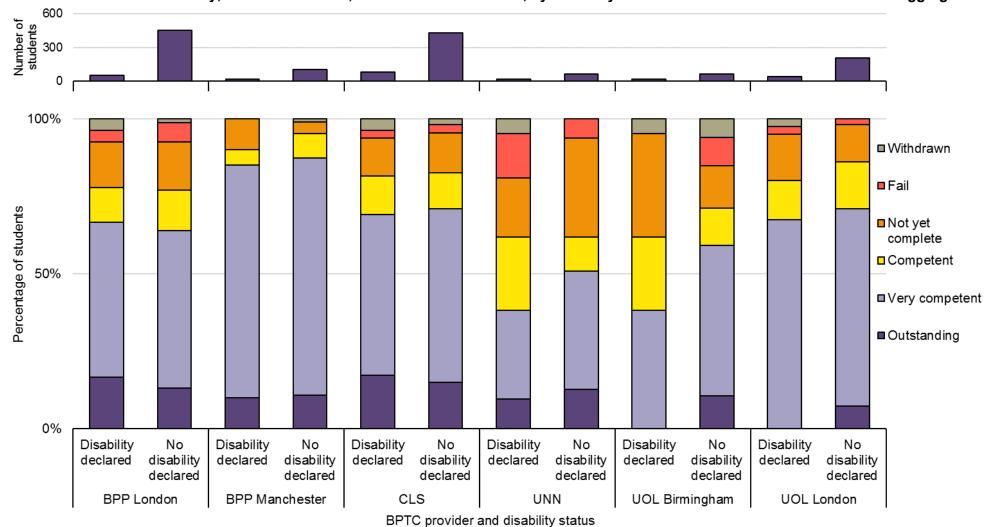
## 2. A. 9. 1. Grades obtained by, and outcomes for, full-time BPTC students, by disability: students from all domiciles - 2016-2018 aggregated



# BP1C provider and disa

- 1. Students are not required to declare their disability status, but almost 100 per cent of 2016-2018 full-time students have done so. Data for those where information on disability status has not been provided are not included in the above.
- 2. The results of several providers are not represented in the above owing to them having a small number of students (<20) who declared a disability.

## 2. A. 9. 2. Grades obtained by, and outcomes for, full-time BPTC students, by disability: UK/EU domiciled students - 2016-2018 aggregated

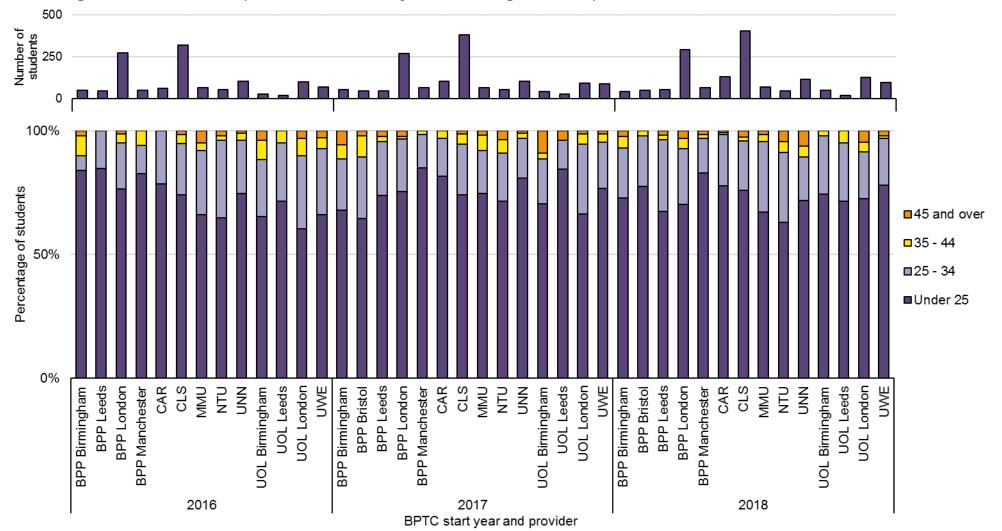


- 1. Students are not required to declare their disability status, but almost 100 per cent of 2016-2018 full-time students have done so. Data for those where information on disability status has not been provided are not included in the above.
- 2. The number of Overseas domiciled students with a declared disability was too small to provide additional charts for these students.
- 3. The results of several providers are not represented in the above owing to them having a small number of students (<20) who declared a disability.

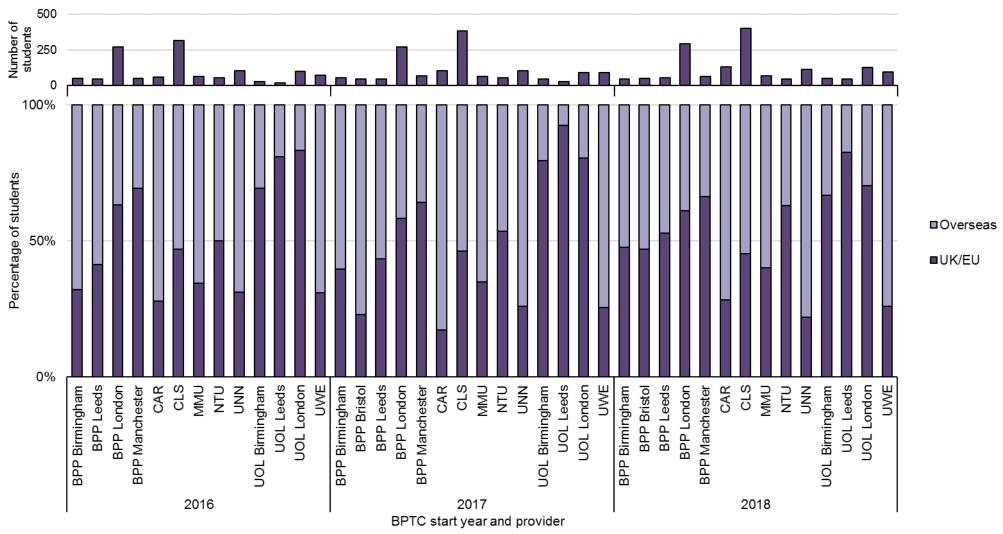
# 2. B. Profile of full-time BPTC students

2. B. sets out an overview of key profile data for full-time students enrolled on the BPTC.

# 2. B. 1. Age of full-time students (as at 1 October in the year of enrolling on a BPTC): students from all domiciles

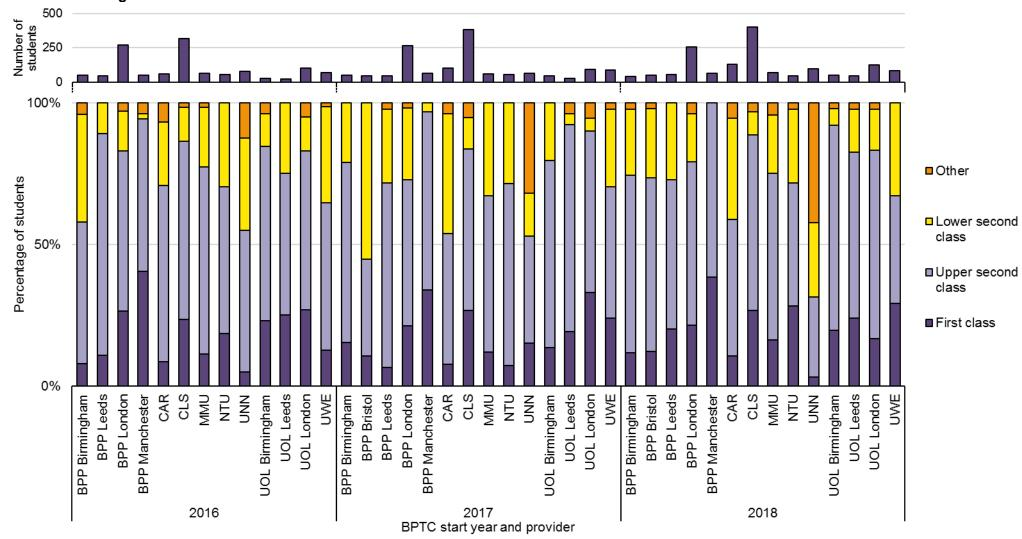


#### 2. B. 2. Domicile of full-time BPTC students



- 1. This chart shows domicile i.e. the student's place of permanent residence prior to starting the course.
- 2. Data for students from the United Kingdom and the European Union have been merged.

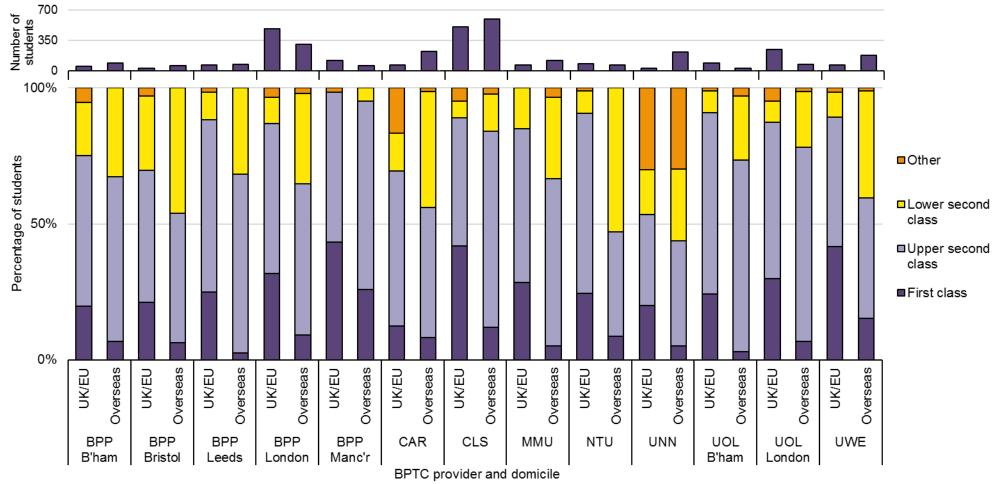
## 2. B. 3. First degree classification of BPTC full-time students: students from all domiciles



#### Notes

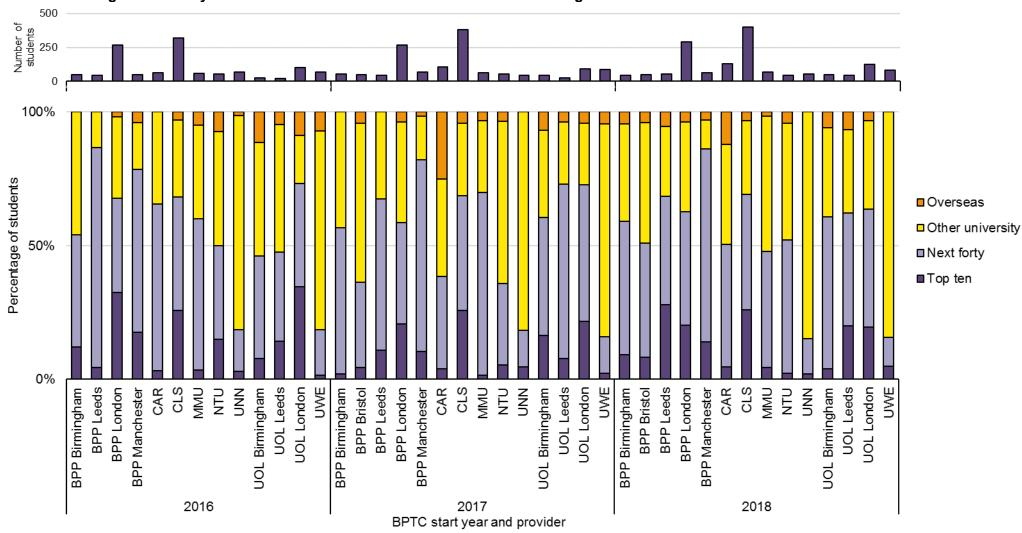
1. The minimum entry requirement for admission to the BPTC is a lower second class degree; in exceptional circumstances, students may be admitted to the BPTC with a different academic qualification. This is conditional on the granting of a waiver by the Bar Standards Board. Such students are classified as "Other".

# 2. B. 4. First degree classification of full-time BPTC students, by domicile: 2016-2018 aggregated



- 1. This table shows the distribution of first degree classifications grouped by domicile.
- 2. Not all providers have provided domicile and first-degree classification for all students.
- 3. Students who did not gain a first class, upper second class or lower second class degree and were admitted to the BPTC with a different academic qualification are classified as "Other".
- 4. Data for UOL Leeds have not been included in the above owing to small cohort size (<20) when broken down by domicile.

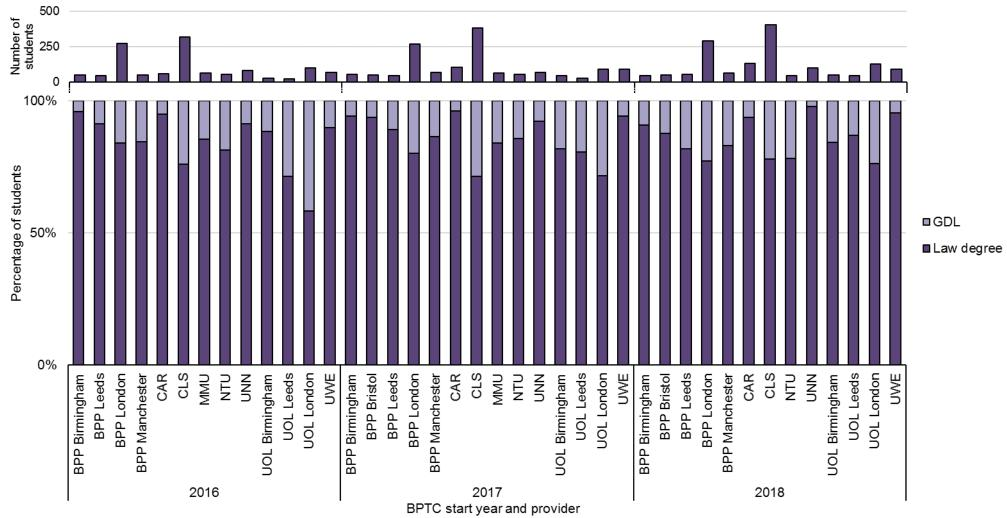
## 2. B. 5. Ranking of university at which full-time BPTC students studied for first degree: students from all domiciles



Note

1. The top fifty universities for each year have been taken from The Times and Sunday Times Good University Guide (for each academic year).

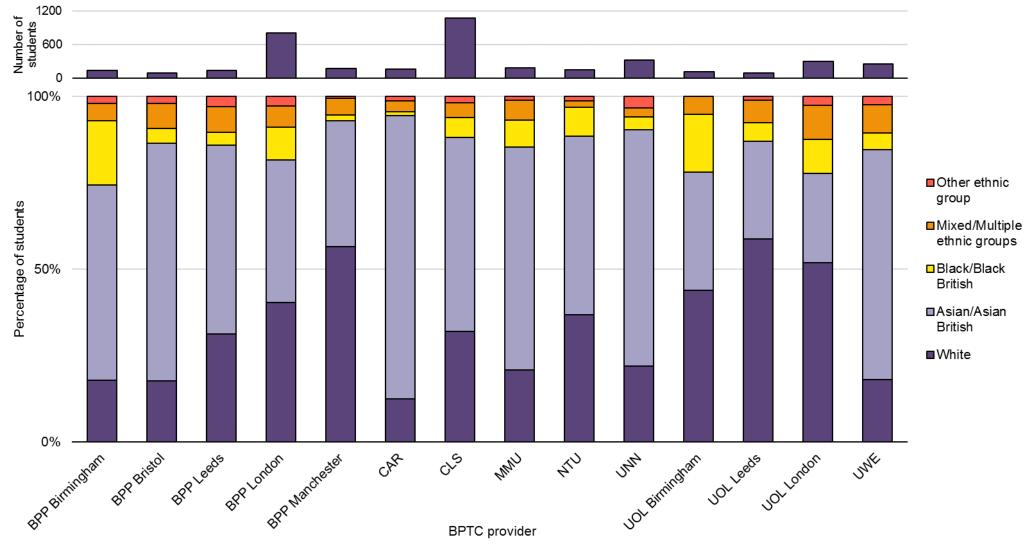
# 2. B. 6. Full-time BPTC students who completed a law degree or Graduate Diploma in Law (GDL): students from all domiciles



- 1. The specific entry requirements for the BPTC are contained in the <u>BPTC Handbook</u>.
- 2. The GDL is also known as the Common Professional Examination.
- 3. The data for MMU for 2018 are not represented in the above owing missing data for qualifying law degree (<20).

Tables B7, B8 and B9 set out data on protected characteristics in line with the Bar Standards Board equality and diversity guidelines

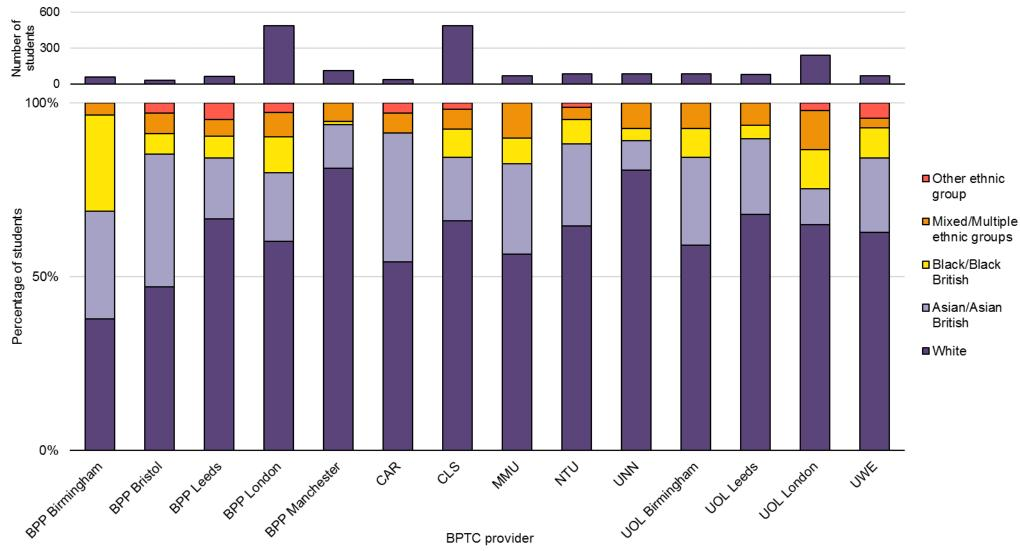
# 2. B. 7. 1. Ethnicity of full-time BPTC students: students from all domiciles - 2016-2018 aggregated



Note

<sup>1.</sup> Students are not required to declare their ethnicity, but around 94 per cent of 2016-2018 full-time students have done so. Data for those where information on ethnicity has not been provided are not included in the above.

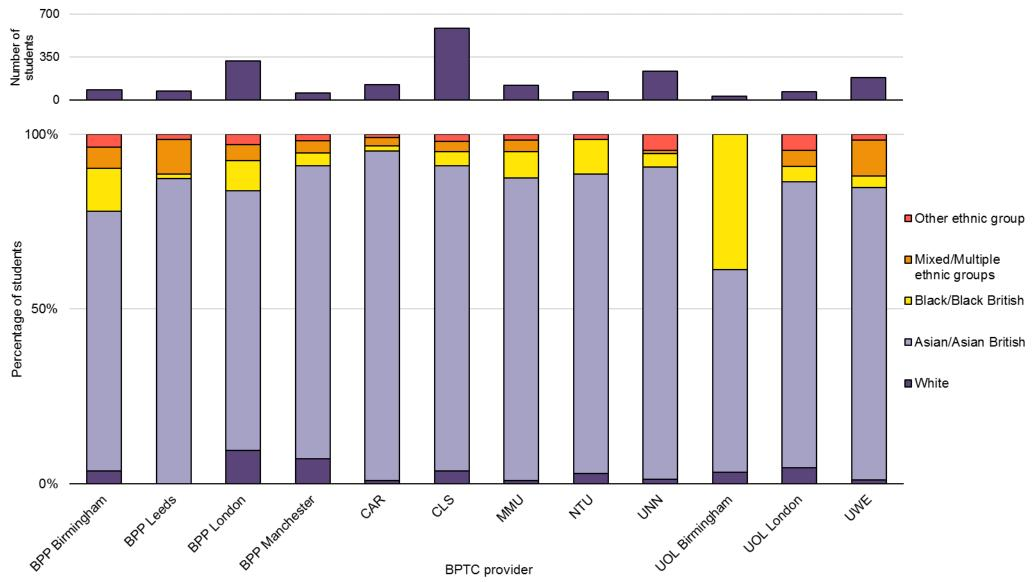
# 2. B. 7. 2. Ethnicity of full-time BPTC students: UK/EU domiciled students - 2016-2018 aggregated



#### Note

1. Students are not required to declare their ethnicity, but around 94 per cent of 2016-2018 full-time students have done so. Data for those where information on ethnicity has not been provided are not included in the above.

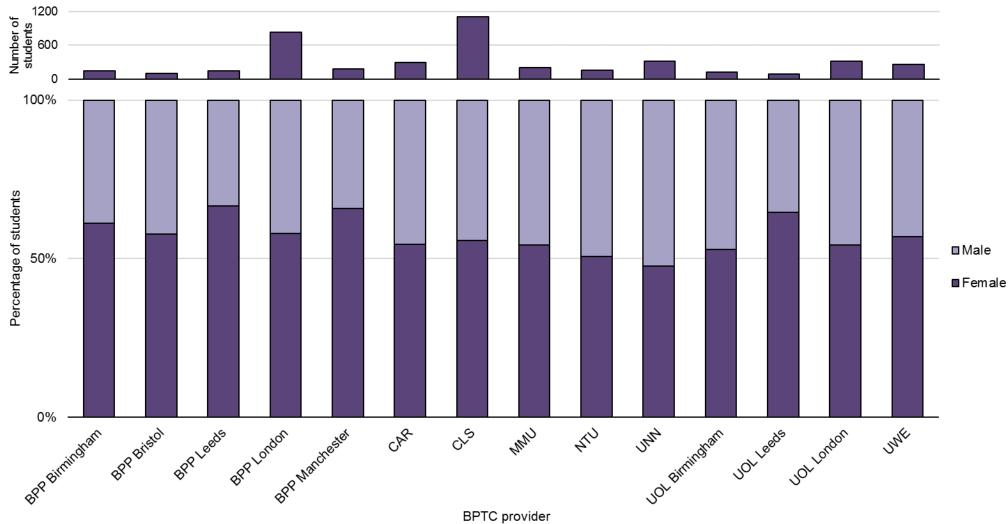
# 2. B. 7. 3. Ethnicity of full-time BPTC students: overseas domiciled students only - 2016-2018 aggregated



#### Note

1. Students are not required to declare their ethnicity, but around 94 per cent of 2016-2018 full-time students have done so. Data for those where information on ethnicity has not been provided are not included in the above.

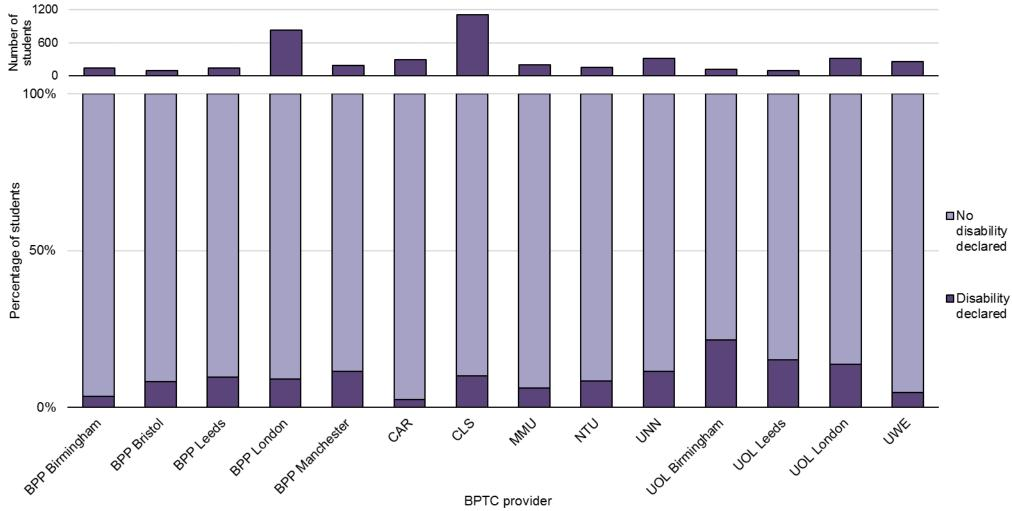
# 2. B. 8. Gender of full-time BPTC students: students from all domiciles - 2016-2018 aggregated



#### Note

1. Students are not required to declare their gender, but almost 100 per cent of 2016-2018 full-time students have done so. Data for those where information on gender has not been provided are not included in the above.

# 2. B. 9. Declared disability of full-time BPTC students: students from all domiciles - 2016-2018 aggregated



Note

1. Students are not required to declare their disability status, but almost 100 per cent of 2016-2018 full-time students have done so. Data for those where information on disability status has not been provided are not included in the above.

Bar Standards Board 289 – 293 High Holborn LONDON