

BPTC Key Statistics 2018

Part 1: Key statistics aggregated for all providers (full-time and part-time BPTC students)

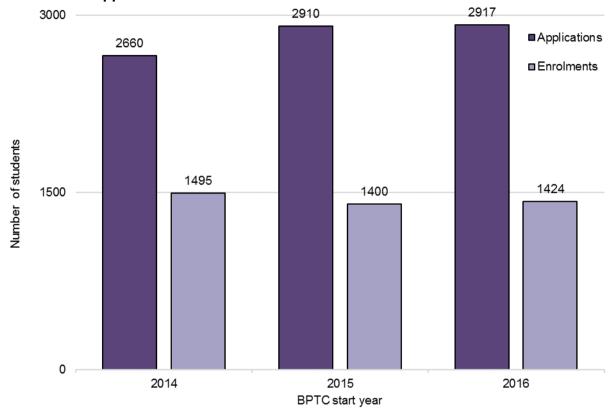
Contents

1. A. BPTC results and outcomes for full-time and part-time students	3
1. A. 1. BPTC applications and enrolments: students from all domiciles	3
1. A. 2. BPTC results obtained by students: students from all domiciles	4
1. A. 3. 1. Grades obtained by, and outcomes for, full-time and part-time BPTC students, by year and first degree classification: students from all	
domiciles	5
1. A. 3. 2. Grades obtained by, and outcomes for, full-time and part-time BPTC students by first degree classification: UK/EU domiciled students -	_
2014-2015 aggregated	6
1. A. 4. Grades obtained by full-time and part-time BPTC students (indicating whether all BPTC assessments were passed at the first attempt):	
students from all domiciles	7
1. A. 5. 1. Grades obtained by, and outcomes for, full-time and part-time BPTC students, by first degree classification: students from all domiciles	8
1. A. 5. 2. Grades obtained by, and outcomes for, full-time and part-time BPTC students, by first degree classification: UK/EU domiciled students	9
1. A. 5. 3. Grades obtained by, and outcomes for, full-time and part-time BPTC students, by first degree classification: overseas domiciled student	ts 10
1. A. 6. Grades obtained by, and outcomes for, full-time and part-time BPTC students, by domicile	11
1. A. 7. 1. Grades obtained by, and outcomes for, full-time and part-time BPTC students, by ethnicity: students from all domiciles	12
1. A. 7. 2. Grades obtained by, and outcomes for, full-time and part-time BPTC students, by ethnicity and first degree classification: UK/EU domic	ciled
students - 2014-2016 aggregated	13
1. A. 7. 3. Grades obtained by, and outcomes for, full-time and part-time BPTC students, by ethnicity and first degree classification: overseas	
domiciled students - 2014-2016 aggregated	14
1. A. 8. 1. Grades obtained by, and outcomes for, full-time and part-time BPTC students, by gender: students from all domiciles	15
1. A. 8. 2. Grades obtained by, and outcomes for, full-time and part-time BPTC students, by gender and first degree classification: UK/EU domicile	∍d
students - 2014-2016 aggregated	16
1. A. 8. 3. Grades obtained by, and outcomes for, full-time and part-time BPTC students, by gender and first degree classification: overseas domic	ciled
students - 2014-2016 aggregated	17
1. A. 9. 1. Grades obtained by, and outcomes for, full-time and part-time BPTC students, by disability: students from all domiciles	18
1. A. 9. 2. Grades obtained by, and outcomes for, full-time and part-time BPTC students, by disability and first degree classification: UK/EU domic	iled
students - 2014-2016 aggregated	19
1. B. Profile of full-time and part-time BPTC students	20
1. B. 1. Age of full-time and part-time students (as at 1 October in the year of enrolling on the BPTC): students from all domiciles	20
1. B. 2. Domicile of full-time and part-time BPTC students	21
1. B. 3. First degree classification of full-time and part-time BPTC students: students from all domiciles	22
1. B. 4. First degree classification of full-time and part-time BPTC students, by domicile	23
1. B. 5. Ranking of university at which full-time and part-time BPTC students studied for first degree: students from all domiciles	24
1. B. 6. Full-time and part-time BPTC students who completed a law degree or Graduate Diploma in Law (GDL): students from all domiciles	25
1. B. 7. Ethnicity of full-time and part-time BPTC students by domicile	26
1. B. 8. Gender of full-time and part-time BPTC students by domicile	27
1. B. 9. Declared disability of full-time and part-time BPTC students: students from all domiciles	28

1. A. BPTC results and outcomes for full-time and part-time students

1. A. sets out an overview of the results and outcomes obtained by full-time and part-time students enrolled on the BPTC.

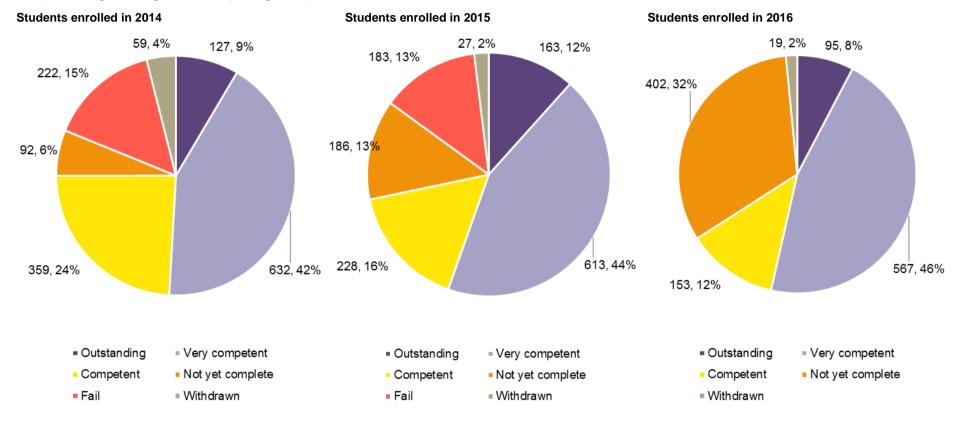
1. A. 1. BPTC applications and enrolments: students from all domiciles



- 1. The number of applications for 2014/15 has been sourced from the previous online applications system (Milkround). From 2015/16 there is a different system in use: BarSAS. It is possible that this is responsible for the increase in course applications, if applications are recorded using a different methodology.
- 2. The number of enrolments are those reported and validated by providers in the collection of key statistics.
- 3. The data above cover part-time and full-time students enrolled in October 2014, 2015 and 2016.
- 4. Enrolment numbers for previous years may differ from previous publications, as updated information is received from providers of the BPTC.

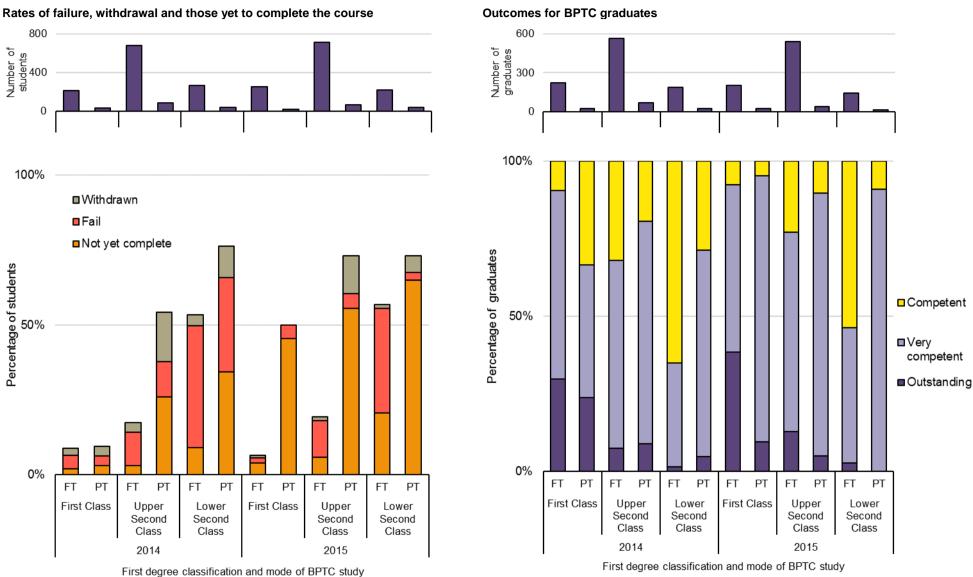
1. A. 2. BPTC results obtained by students: students from all domiciles

The following charts show the percentage of enrolled students in a particular year who obtained the overall grade outcomes of Outstanding/Very Competent/Competent or the non-grade outcomes of Not Yet Complete/Fail/Withdrawn. A detailed description of the criteria for each grade (including the percentages assigned to the pass grades) can be found in the <u>BPTC Handbook</u>.



- 1. The data above cover the following cohorts: 2014-15 full-time, 2015-16 full-time, 2016-17 full-time, 2014-16 part-time and 2015-17 part-time.
- 2. Up until 2016/17, a student who failed an assessment was usually permitted one further opportunity to re-take the failed assessment). From 2016/17 this was changed to two further opportunities. As of when this data was collected, students who enrolled in 2016/17 who undertook a re-sit and did not pass would be yet to undertake their second re-sit, meaning these students could not have yet failed the course.

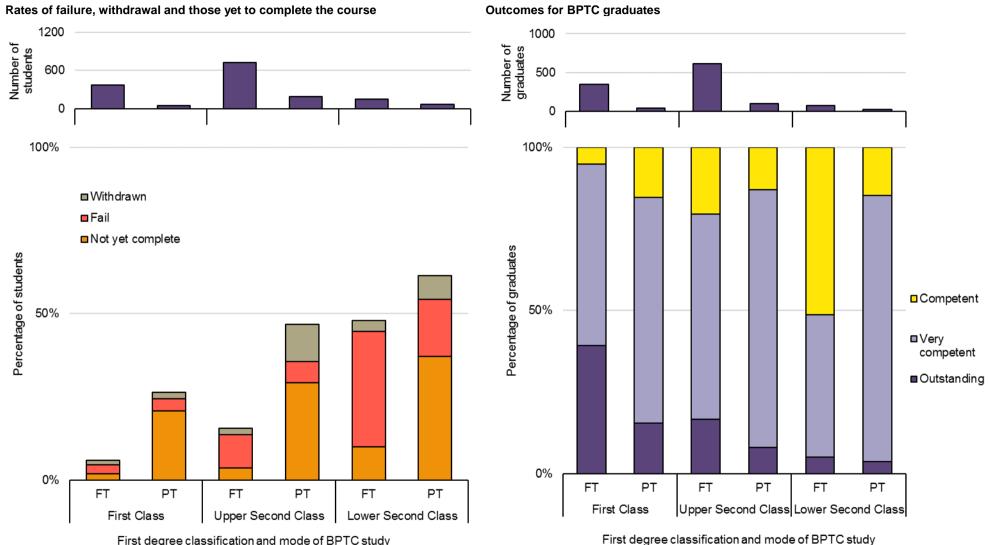
1. A. 3. 1. Grades obtained by, and outcomes for, full-time and part-time BPTC students, by year and first degree classification: students from all domiciles



Note

1. The data above cover the following cohorts: 2014-15 full-time, 2015-16 full-time, 2014-16 part-time and 2015-17 part-time.

1. A. 3. 2. Grades obtained by, and outcomes for, full-time and part-time BPTC students by first degree classification: UK/EU domiciled students - 2014-2015 aggregated



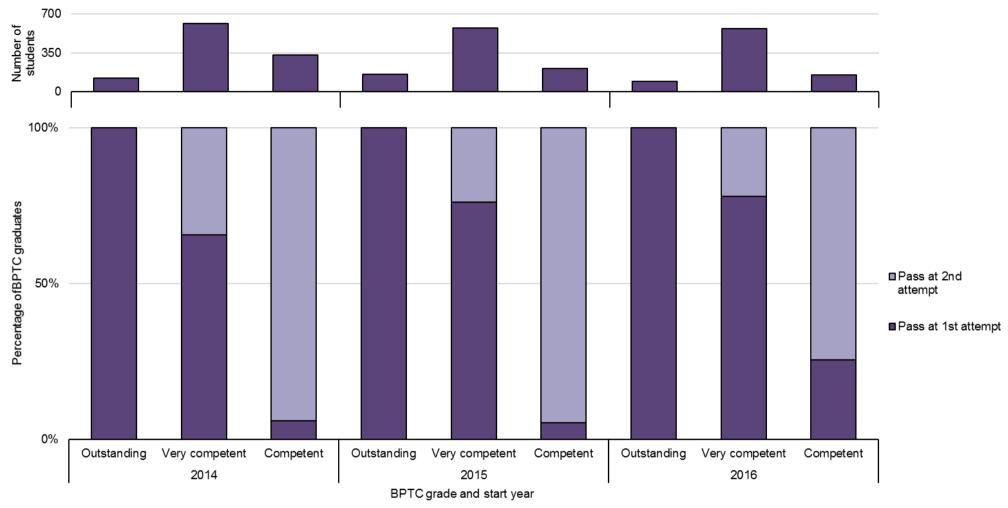
Note

The data above cover the following cohorts: 2014-15 full-time, 2015-16 full-time, 2014-16 part-time and 2015-17 part-time. 1.

First degree classification and mode of BPTC study

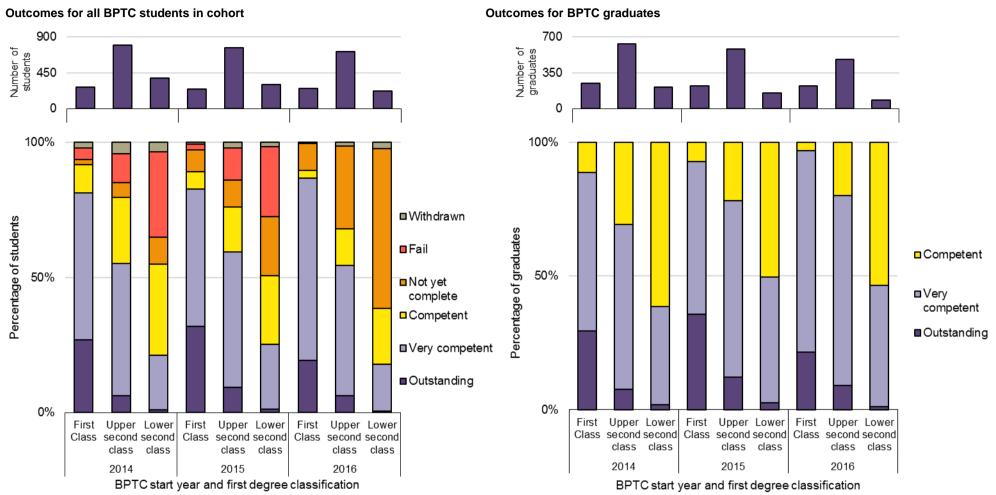
The number of overseas domiciled part-time students is relatively small. A separate graph has not been provided for this cohort as a result. 2.

1. A. 4. Grades obtained by full-time and part-time BPTC students (indicating whether all BPTC assessments were passed at the first attempt): students from all domiciles



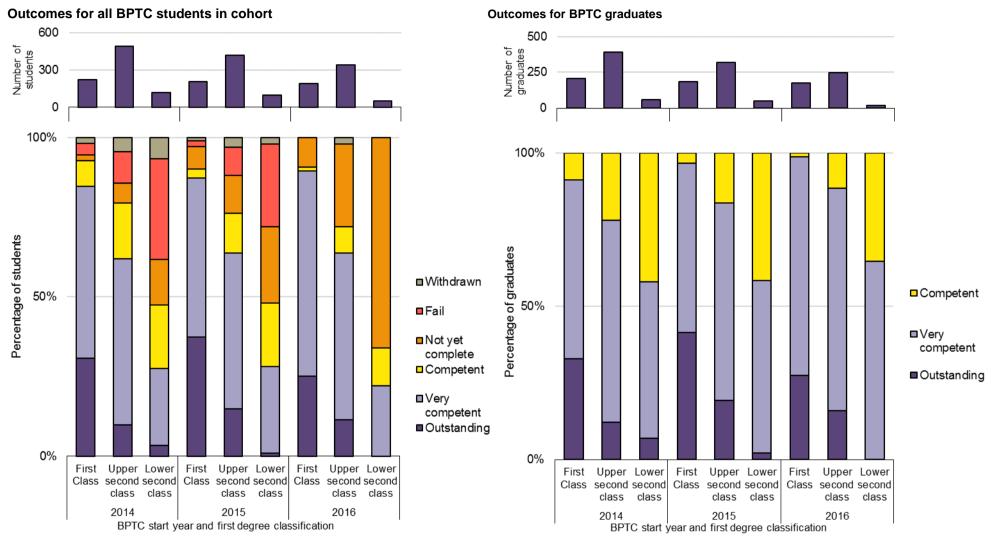
- 1. Up until 2016/17, a student who failed an assessment was usually permitted one further opportunity to re-take the failed assessment (shown as "Pass at 2nd attempt" in the chart). From 2016/17 this was changed to two further opportunities. Information on failure and re-assessment is contained in the BPTC
 Handbook.
- 2. If a student takes more than one attempt to pass all BPTC assessments they will not be able to achieve an Outstanding grade.
- 3. The data above cover the following cohorts: 2014-15 full-time, 2015-16 full-time, 2016-17 full-time, 2014-16 part-time and 2015-17 part-time.

1. A. 5. 1. Grades obtained by, and outcomes for, full-time and part-time BPTC students, by first degree classification: students from all domiciles



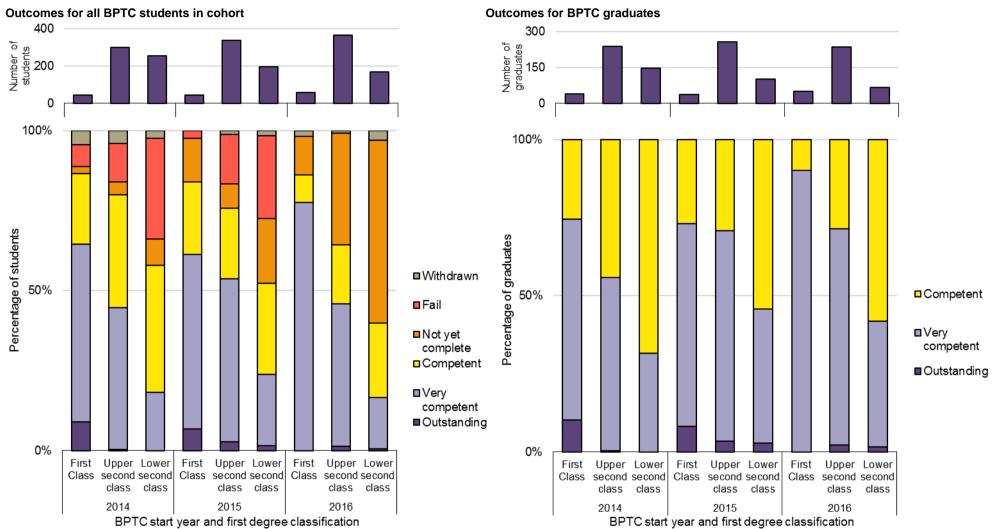
- 1. The minimum entry requirement for admission to the BPTC is a lower second class degree; in exceptional circumstances, students may be admitted to the BPTC with a different academic qualification. This is conditional on the granting of a waiver by the Bar Standards Board. Such students are not included in the above.
- 2. The data above cover the following cohorts: 2014-15 full-time, 2015-16 full-time, 2016-17 full-time, 2014-16 part-time and 2015-17 part-time.

1. A. 5. 2. Grades obtained by, and outcomes for, full-time and part-time BPTC students, by first degree classification: UK/EU domiciled students



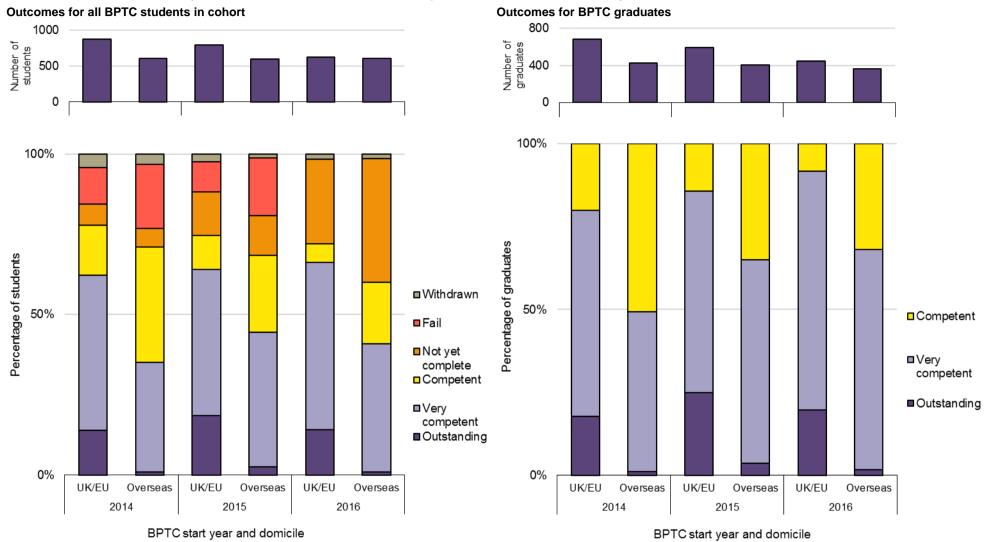
- 1. The minimum entry requirement for admission to the BPTC is a lower second class degree; in exceptional circumstances, students may be admitted to the BPTC with a different academic qualification. This is conditional on the granting of a waiver by the Bar Standards Board. Such students are not included in the above.
- 2. The data above cover the following cohorts: 2014-15 full-time, 2015-16 full-time, 2016-17 full-time, 2014-16 part-time and 2015-17 part-time.

1. A. 5. 3. Grades obtained by, and outcomes for, full-time and part-time BPTC students, by first degree classification: overseas domiciled students



- 1. The minimum entry requirement for admission to the BPTC is a lower second class degree; in exceptional circumstances, students may be admitted to the BPTC with a different academic qualification. This is conditional on the granting of a waiver by the Bar Standards Board. Such students are not included in the above.
- 2. The data above cover the following cohorts: 2014-15 full-time, 2015-16 full-time, 2016-17 full-time, 2014-16 part-time and 2015-17 part-time.

1. A. 6. Grades obtained by, and outcomes for, full-time and part-time BPTC students, by domicile

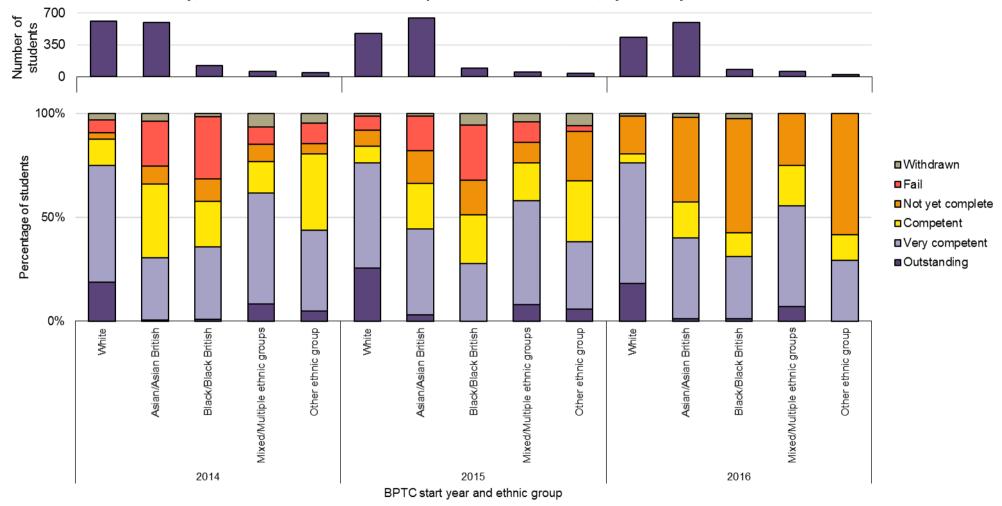


- 1. This chart shows domicile, ie the student's place of permanent residence prior to starting the course. The domicile codes used in the aggregation of the data are taken from the Higher Education Statistics Agency (HESA).
- 2. Data for students from the United Kingdom and the European Union have been merged.
- 3. The data above cover the following cohorts: 2014-15 full-time, 2015-16 full-time, 2016-17 full-time, 2014-16 part-time and 2015-17 part-time.

Tables A7, A8 and A9 set out data on protected characteristics in line with the Bar Standards Board equality and diversity guidelines.

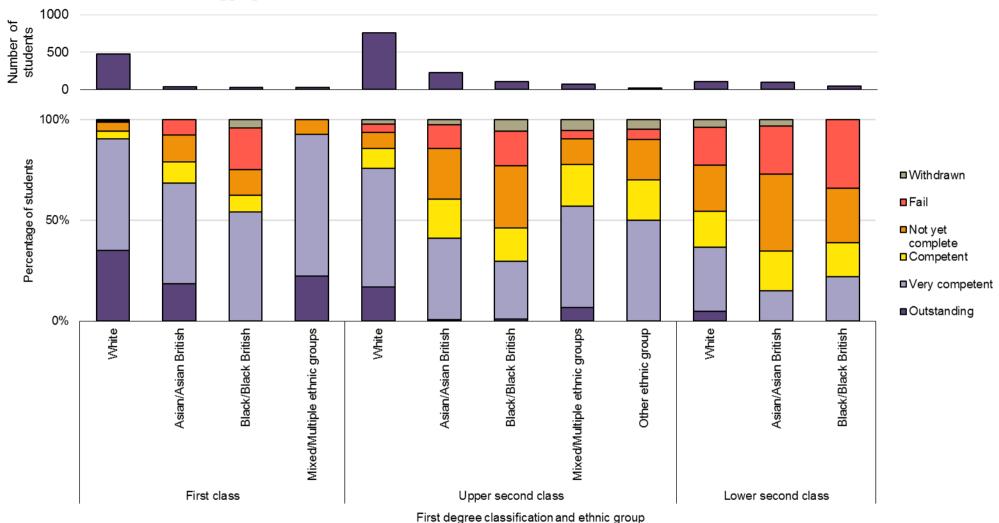
The requirement to retain and provide diversity data applies to all publicly funded higher education institutions in the United Kingdom; not all BPTC providers are governed by this requirement.

1. A. 7. 1. Grades obtained by, and outcomes for, full-time and part-time BPTC students, by ethnicity: students from all domiciles



- 1. Students are not required to declare their ethnicity.
- 2. The data above cover the following cohorts: 2014-15 full-time, 2015-16 full-time, 2016-17 full-time, 2014-16 part-time and 2015-17 part-time.

1. A. 7. 2. Grades obtained by, and outcomes for, full-time and part-time BPTC students, by ethnicity and first degree classification: UK/EU domiciled students - 2014-2016 aggregated

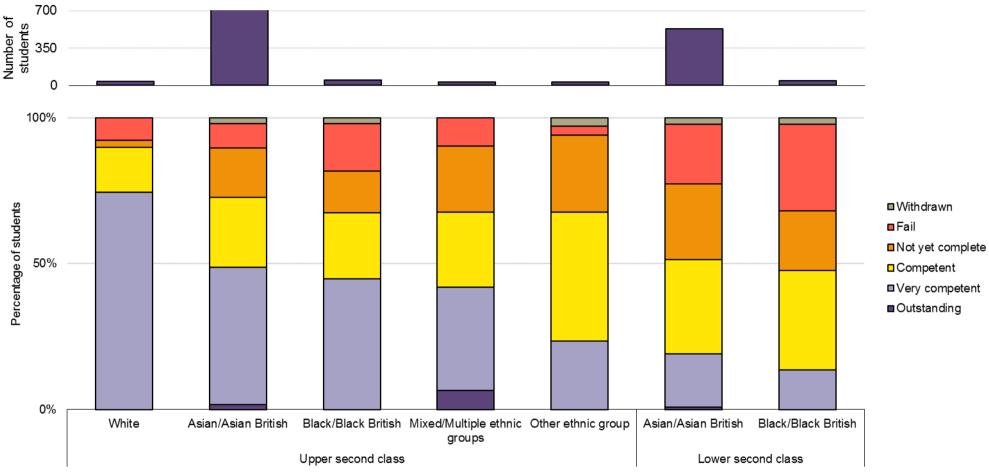


Notes

1. Students are not required to declare their ethnicity.

2. The data above cover the following cohorts: 2014-15 full-time, 2015-16 full-time, 2016-17 full-time, 2014-16 part-time and 2015-17 part-time.

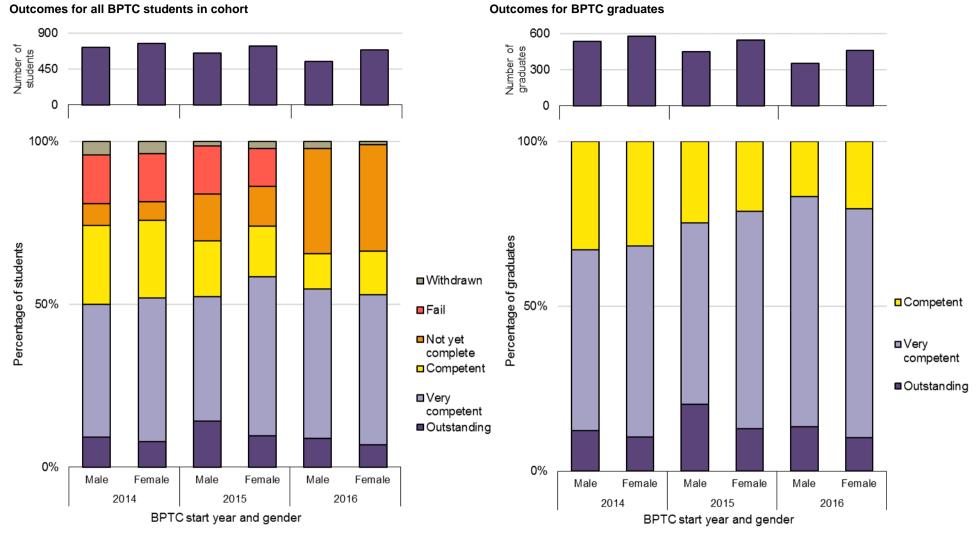
1. A. 7. 3. Grades obtained by, and outcomes for, full-time and part-time BPTC students, by ethnicity and first degree classification: overseas domiciled students - 2014-2016 aggregated



First degree classification and ethnic group

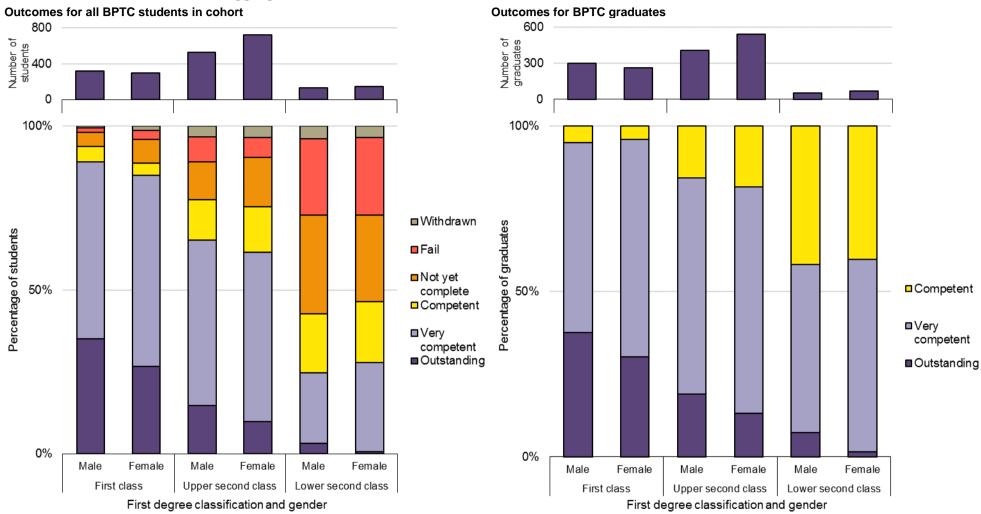
- 1. Students are not required to declare their ethnicity.
- 2. The data above cover the following cohorts: 2014-15 full-time, 2014-16 full-time, 2016-17 full-time, 2014-16 part-time and 2015-17 part-time.
- 3. The number of overseas domiciled students with a first class degree was too small to provide meaningful statistics.

1. A. 8. 1. Grades obtained by, and outcomes for, full-time and part-time BPTC students, by gender: students from all domiciles



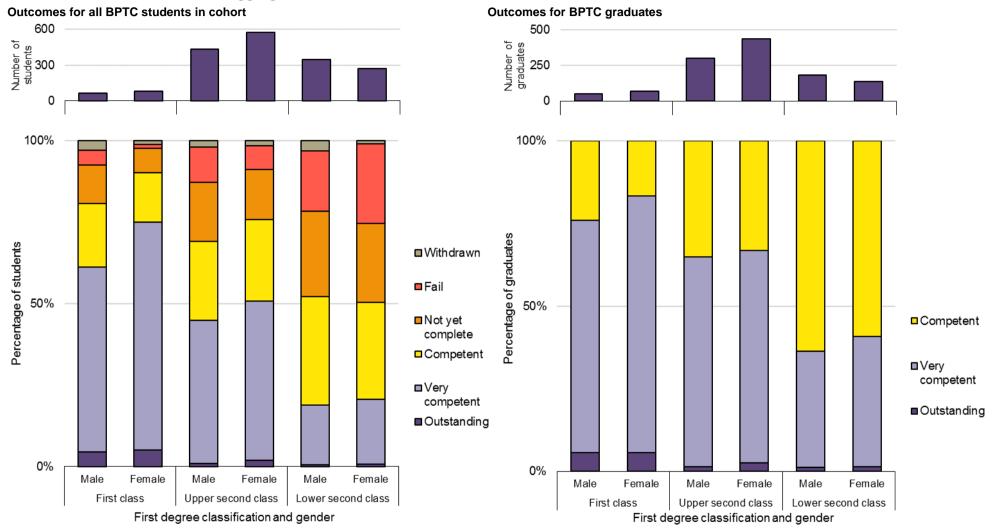
- 1. Students are not required to declare their gender.
- 2. The data above cover the following cohorts: 2014-15 full-time, 2015-16 full-time, 2016-17 full-time, 2014-16 part-time and 2015-17 part-time.

1. A. 8. 2. Grades obtained by, and outcomes for, full-time and part-time BPTC students, by gender and first degree classification: UK/EU domiciled students - 2014-2016 aggregated



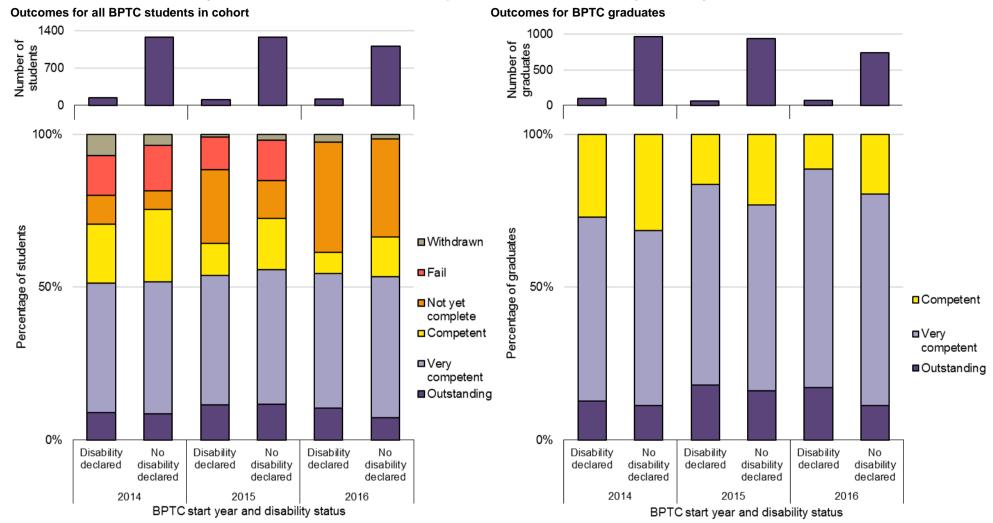
- 1. Students are not required to declare their gender.
- 2. The data above cover the following cohorts: 2014-15 full-time, 2015-16 full-time, 2016-17 full-time, 2014-16 part-time and 2015-17 part-time.

1. A. 8. 3. Grades obtained by, and outcomes for, full-time and part-time BPTC students, by gender and first degree classification: overseas domiciled students - 2014-2016 aggregated



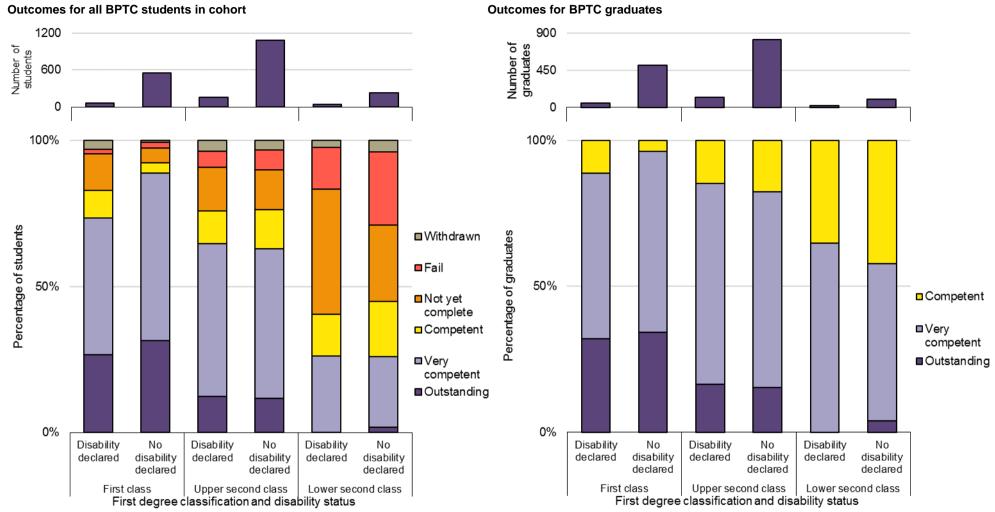
- 1. Students are not required to declare their gender.
- 2. The data above cover the following cohorts: 2014-15 full-time, 2015-16 full-time, 2016-17 full-time, 2014-16 part-time and 2015-17 part-time.

1. A. 9. 1. Grades obtained by, and outcomes for, full-time and part-time BPTC students, by disability: students from all domiciles



- 1. Students are not required to declare their disability status.
- 2. The data above cover the following cohorts: 2014-15 full-time, 2015-16 full-time, 2016-17 full-time, 2014-16 part-time and 2015-17 part-time.

1. A. 9. 2. Grades obtained by, and outcomes for, full-time and part-time BPTC students, by disability and first degree classification: UK/EU domiciled students - 2014-2016 aggregated

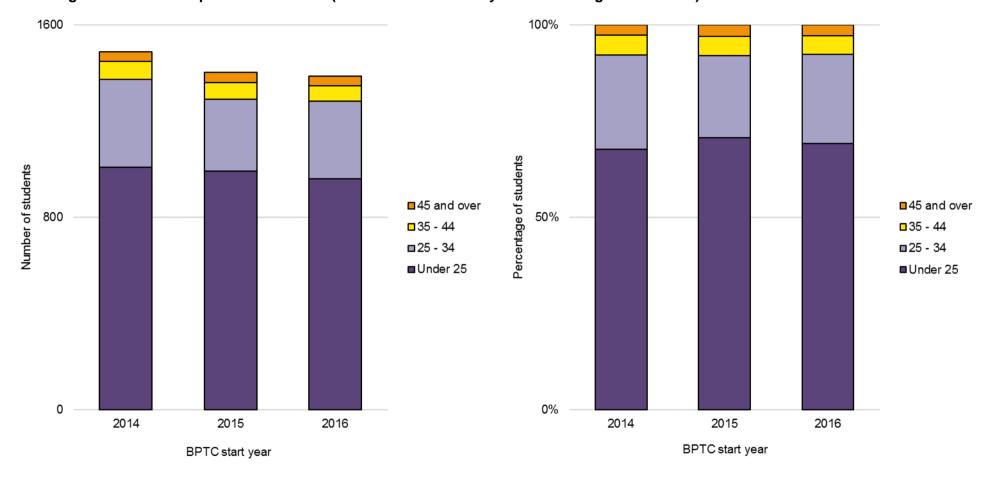


- 1. Students are not required to declare their disability status.
- 2. The data above cover the following cohorts: 2014-15 full-time, 2015-16 full-time, 2016-17 full-time, 2014-16 part-time and 2015-17 part-time.
- 3. There is a relatively small number of overseas domiciled students with a declared disability. For this reason a separate graph on declared disability for overseas domiciled students has not been provided.

1. B. Profile of full-time and part-time BPTC students

1. B. sets out an overview of key profile data for full-time and part-time students enrolled on the BPTC.

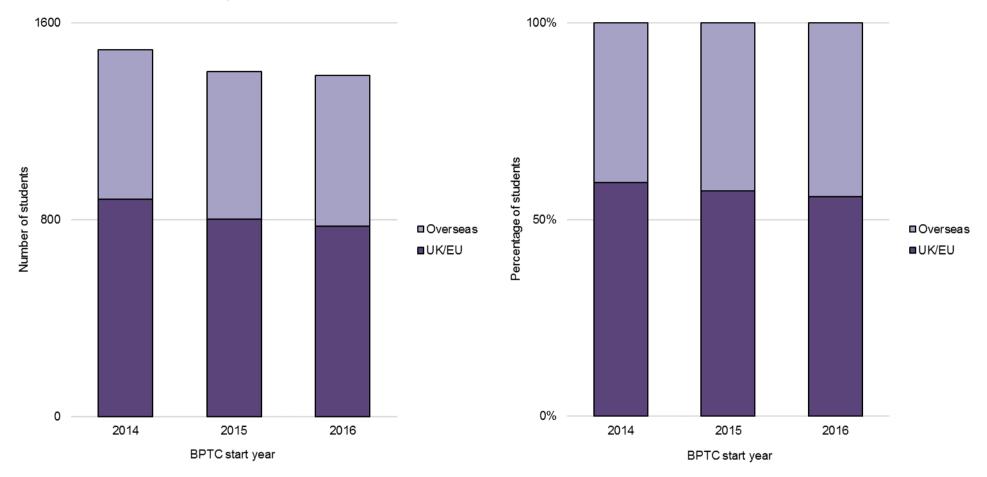
1. B. 1. Age of full-time and part-time students (as at 1 October in the year of enrolling on the BPTC): students from all domiciles



Note

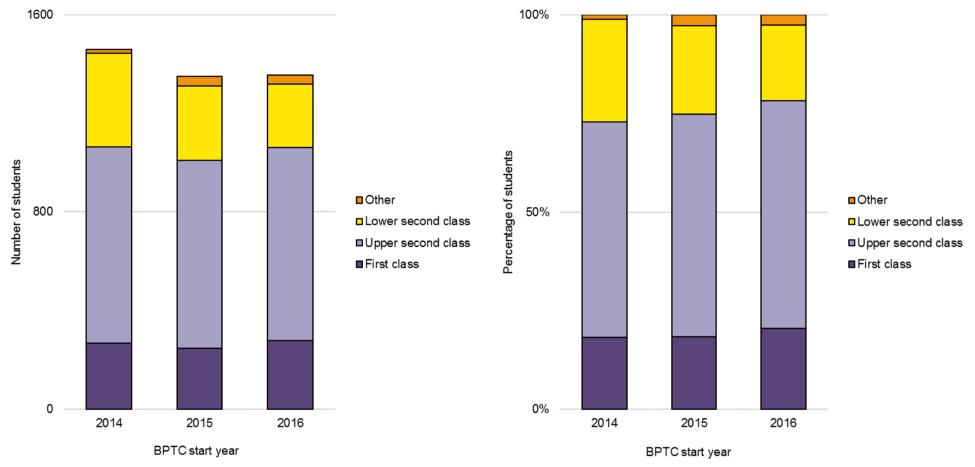
1. The data above cover part-time and full-time students enrolled in October 2014, 2015 and 2016.

1. B. 2. Domicile of full-time and part-time BPTC students



- 1. This chart shows domicile i.e. the student's place of permanent residence prior to starting the course. The domicile codes used in the aggregation of the data are taken from the Higher Education Statistics Agency (HESA).
- 2. Data for students from the United Kingdom and the European Union have been merged.
- 3. The data above cover part-time and full-time students enrolled in October 2014, 2015 and 2016.

1. B. 3. First degree classification of full-time and part-time BPTC students: students from all domiciles

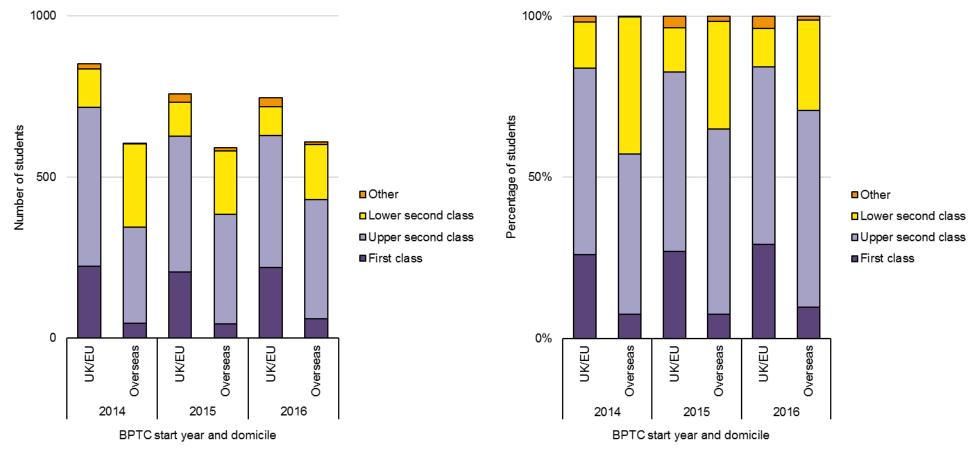


Notes

1. The minimum entry requirement for admission to the BPTC is a lower second class degree; in exceptional circumstances, students may be admitted to the BPTC with a different academic qualification. This is conditional on the granting of a waiver by the Bar Standards Board. Such students are classified as "Other".

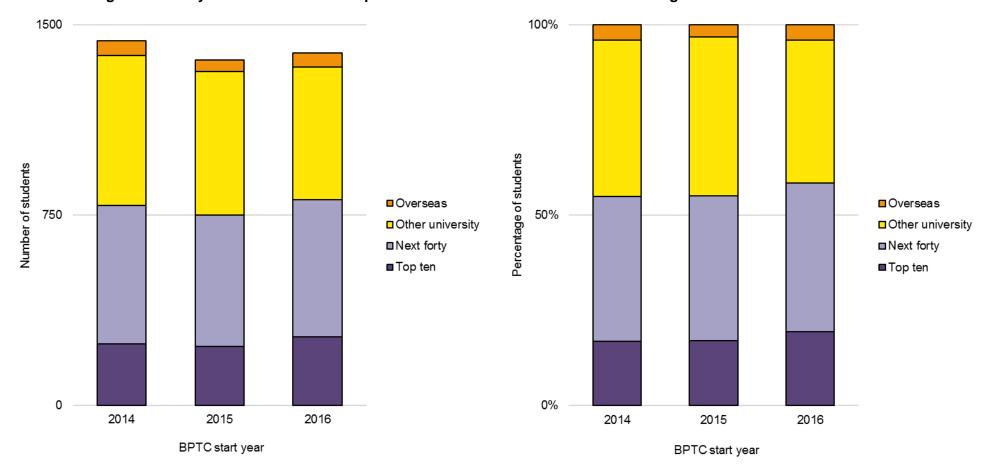
2. The data above cover part-time and full-time students enrolled in October 2014, 2015 and 2016.

1. B. 4. First degree classification of full-time and part-time BPTC students, by domicile



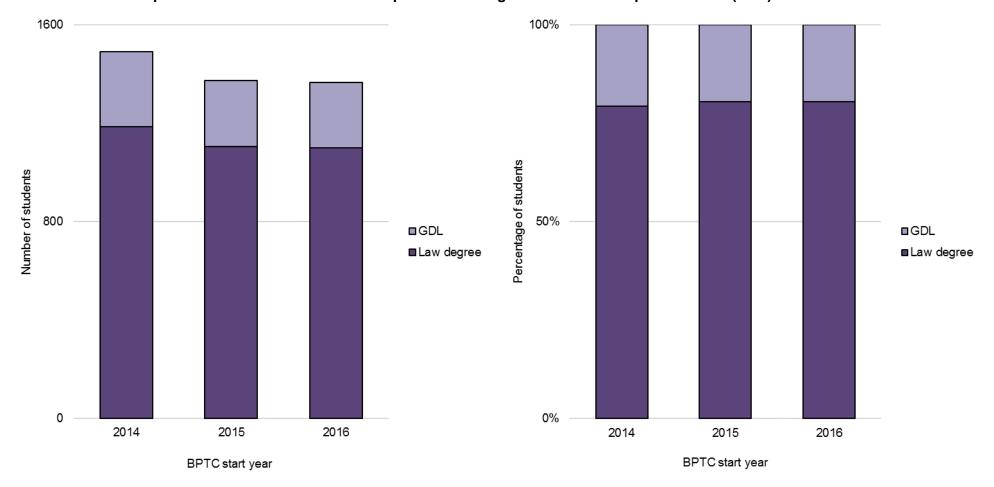
- 1. This table shows the distribution of first degree classifications grouped by domicile.
- 2. Not all BPTC providers have provided students' domicile and first degree classification.
- 3. Students who did not gain a first class, upper second class or lower second class degree and were admitted to the BPTC with a different academic qualification are classified as "Other".
- 4. The data above cover part-time and full-time students enrolled in October 2014, 2015 and 2016.

1. B. 5. Ranking of university at which full-time and part-time BPTC students studied for first degree: students from all domiciles



- 1. The top fifty universities for each year have been taken from the Times and Sunday Times Good University Guide (for each academic year).
- 2. The data above cover part-time and full-time students enrolled in October 2014, 2015 and 2016.

1. B. 6. Full-time and part-time BPTC students who completed a law degree or Graduate Diploma in Law (GDL): students from all domiciles

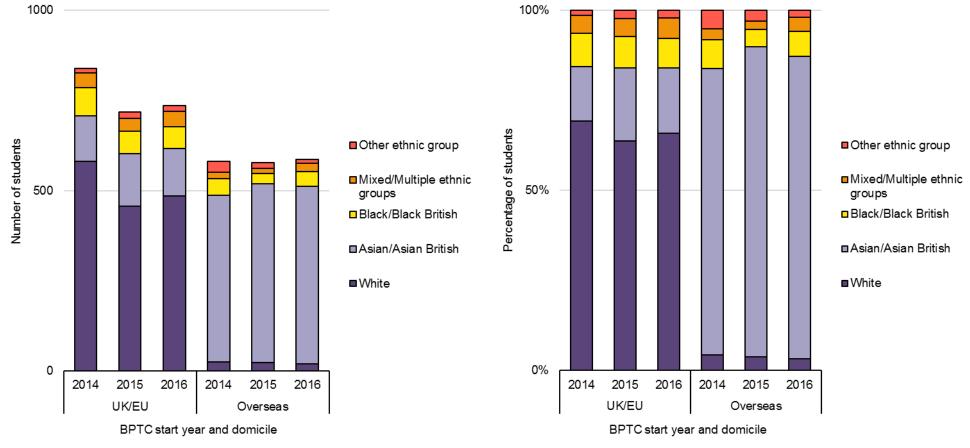


- 1. The specific entry requirements for the BPTC are contained in the BPTC Handbook.
- 2. The GDL is also known as the Common Professional Examination.
- 3. The data above cover part-time and full-time students enrolled in October 2014, 2015 and 2016.

Tables B7, B8 and B9 set out data on protected characteristics in line with the Bar Standards Board equality and diversity guidelines.

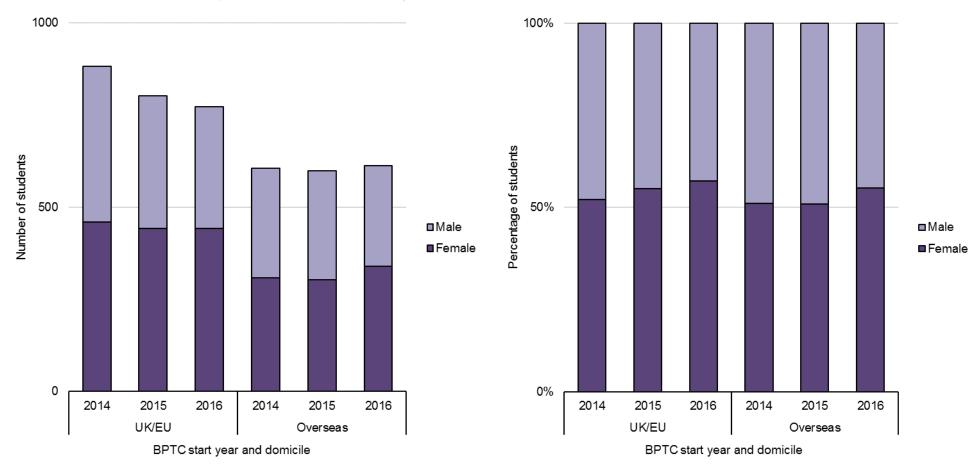
The requirement to retain and provide diversity data applies to all publicly funded higher education institutions in the United Kingdom; not all BPTC providers are governed by this requirement.

1. B. 7. Ethnicity of full-time and part-time BPTC students by domicile



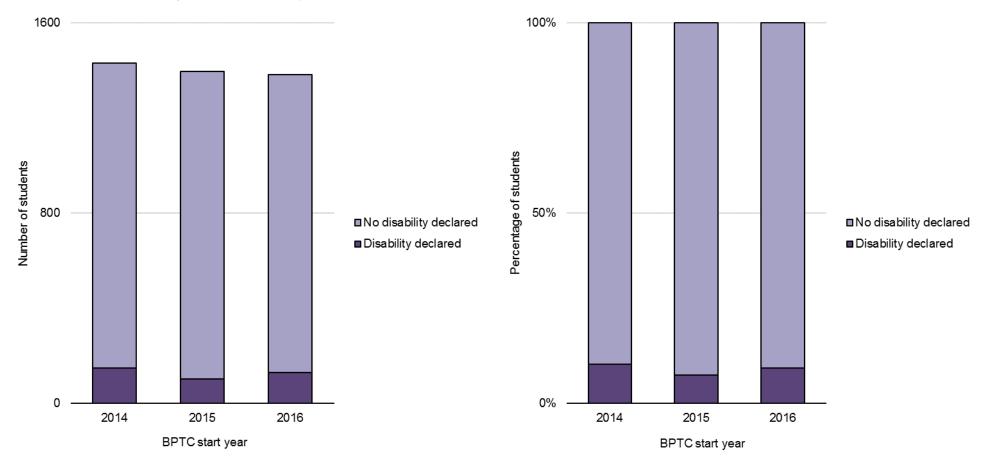
- 1. Students are not required to declare their ethnicity.
- 2. The data above cover part-time and full-time students enrolled in October 2014, 2015 and 2016.

1. B. 8. Gender of full-time and part-time BPTC students by domicile



- 1. Students are not required to declare their gender.
- 2. The data above cover part-time and full -time students enrolled in October 2014, 2015 and 2016.

1. B. 9. Declared disability of full-time and part-time BPTC students: students from all domiciles



- 1. Students are not required to declare their disability status.
- 2. The data above cover part-time and full-time students enrolled in October 2014, 2015 and 2016.

Part 1: Key statistics aggregated for all providers

Bar Standards Board 289 – 293 High Holborn LONDON