

BPTC Key Statistics 2016

Part 2: Key statistics by provider (full-time BPTC students)

Contents

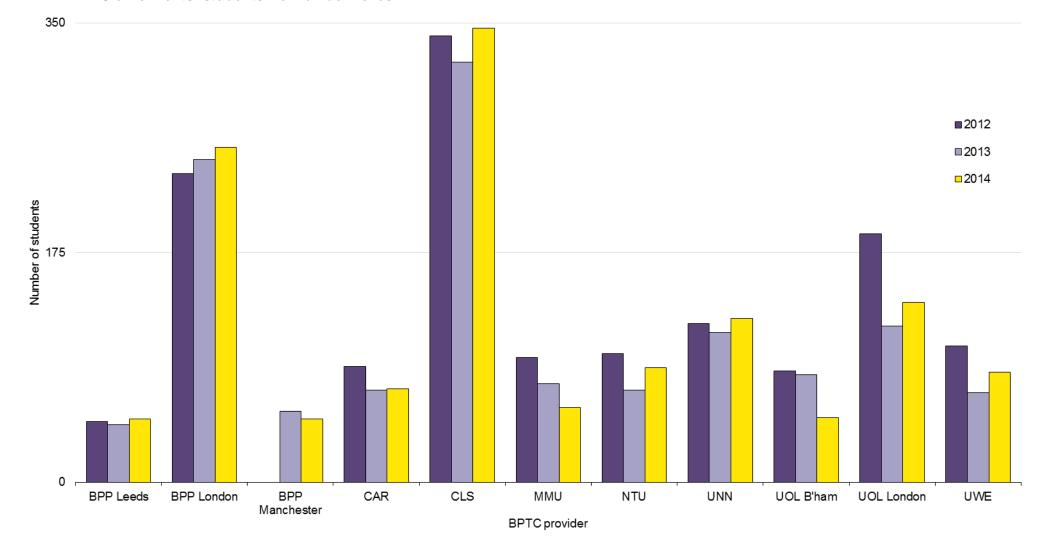
2. A. BPTC r	results and outcomes of full-time students	4
2. A. 1.	BPTC enrolments: students from all domiciles	4
2. A. 2. 1.		5
2. A. 2. 2.	BPTC results obtained by full-time students (grades of BPTC graduates only): students from all domiciles	6
2. A. 3.	Percentage of enrolled full-time students who have completed the BPTC as of summer 2015: students from all domiciles	7
2. A. 4.	Number of full-time students who passed all BPTC assessments at first attempt by provider	8
2. A. 5. 1.	Grades obtained by, and outcomes for, full-time BPTC students, by first degree classification: students from all domiciles enrolled in 2012	9
2. A. 5. 2.	Grades obtained by, and outcomes for, full-time BPTC students, by first degree classification: students from all domiciles enrolled in 2013	10
2. A. 5. 3.	Grades obtained by, and outcomes for, full-time BPTC students, by first degree classification: students from all domiciles enrolled in 2014	11
2. A. 5. 4.	Grades obtained by, and outcomes for, full-time BPTC students, by first degree classification: UK/EU domiciled students – 2012-2014 aggre	gated 12
2. A. 5. 5.	Grades obtained by, and outcomes for, full-time BPTC graduates, by first degree classification: UK/EU domiciled students – 2012-2014 aggr	regated
		13
2. A. 5. 6.	Grades obtained by, and outcomes for, full-time BPTC students, by first degree classification: overseas domiciled students – 2012-2014 agg	regated 14
2. A. 5. 7.	Grades obtained by, and outcomes for, full-time BPTC graduates, by first degree classification: overseas domiciled students – 2012-2014 ag	ggregated
		15
2. A. 6. 1.	Grades obtained by, and outcomes for, full-time BPTC students, by domicile: those with an Upper Second Class first degree classification or	nly –
	2012-2014 aggregated	16
2. A. 6. 2.		y – 2012-
	2014 aggregated	17
2. A. 7. 1.	Grades obtained by, and outcomes for, full-time BPTC students, by ethnicity: students from all domiciles – 2012-2014 aggregated	18
2. A. 7. 2.	Grades obtained by, and outcomes for, full-time BPTC students, by ethnicity: UK/EU domiciled students - 2012- 2014 aggregated	19
2. A. 7. 3.	Grades obtained by, and outcomes for, full-time BPTC students, by ethnicity: overseas domiciled students - 2012-2014 aggregated	20
2. A. 8. 1.	Grades obtained by, and outcomes for, full-time BPTC students, by gender: students from all domiciles - 2012-2014 aggregated	21
2. A. 8. 2.	Grades obtained by, and outcomes for, full-time BPTC students, by gender: UK/EU domiciled students - 2012-2014 aggregated	22
2. A. 8. 3.	Grades obtained by, and outcomes for, full-time BPTC students, by gender: overseas domiciled students - 2012-2014 aggregated	23
2. A. 9. 1.	Grades obtained by, and outcomes for, full-time BPTC students, by disability: students from all domiciles - 2012-2014 aggregated	24
2. A. 9. 2.	Grades obtained by, and outcomes for, full-time BPTC students, by disability: UK/EU domiciled students – 2012-2014 aggregated	25
2. B. Profile	of full-time BPTC students	26
2. B. 1.	Age of full-time students (as at 1 October in the year of enrolling on a BPTC): students from all domiciles	26
2. B. 2.	Domicile of full-time BPTC students	27
2. B. 3.	First degree classification of BPTC full-time students: students from all domiciles	28
2. B. 4. 1.		29
2. B. 4. 2.		30
2. B. 4. 3.		31
2. B. 5.	Ranking of university at which full-time BPTC students studied for first degree: students from all domiciles	32
2. B. 6.	Full-time BPTC students who completed a law degree or Graduate Diploma in Law (GDL): students from all domiciles	33
2. B. 7. 1.		34
2. B. 7. 2.	Ethnicity of full-time BPTC students: UK/EU domiciled students – 2012-2014 aggregated	35

2. B. 7. 3.	Ethnicity of full-time BPTC students: overseas domiciled students only – 2012-2014 aggregated	36
2. B. 8.	Gender of full-time BPTC students: students from all domiciles – 2012-2014 aggregated	37
2. B. 9.	Declared disability of full-time BPTC students: students from all domiciles - 2012-2014 aggregated	38

2. A. BPTC results and outcomes of full-time students

2. A. sets out an overview of the results and outcomes obtained by full-time students enrolled on the BPTC.

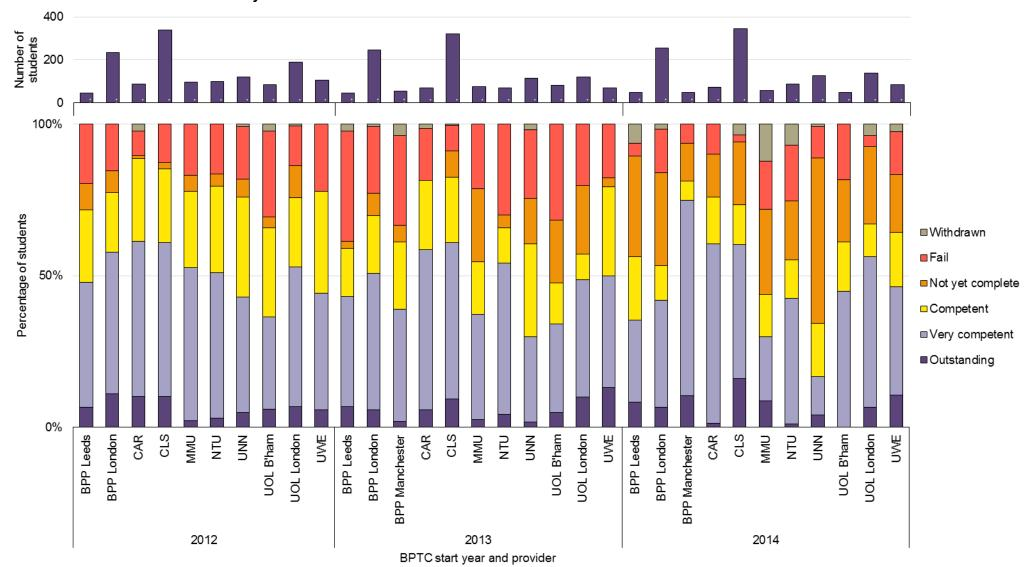
2. A. 1. BPTC enrolments: students from all domiciles



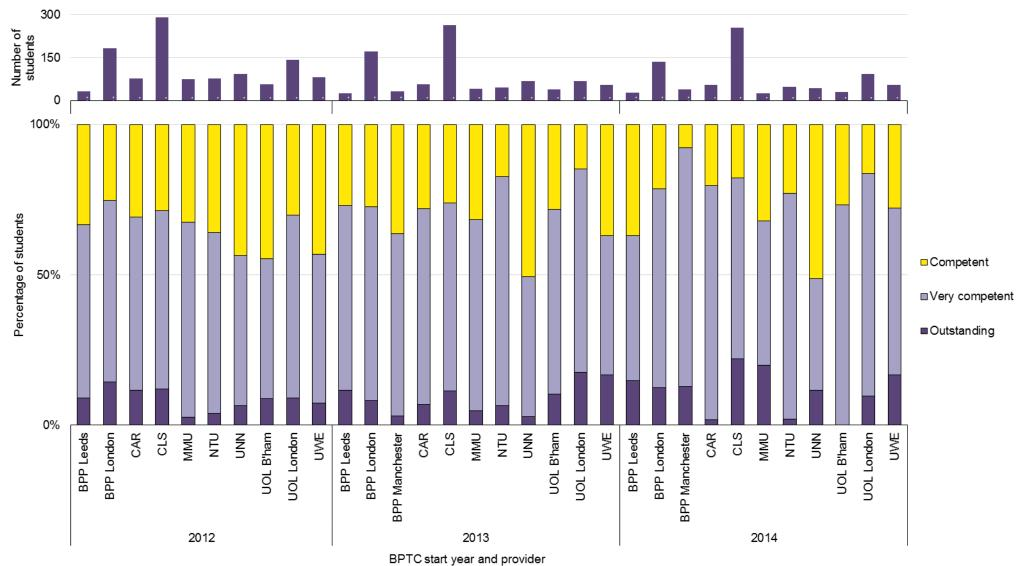
Note

1. The number of enrolments are those reported and validated by providers in the collection of key statistics.

2. A. 2. 1. BPTC results obtained by full-time students: students from all domiciles

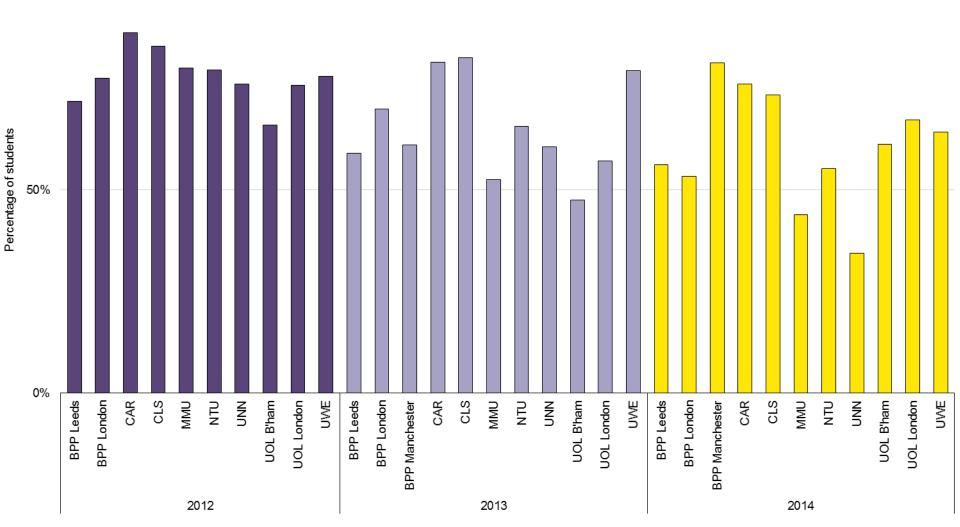


2. A. 2. 2. BPTC results obtained by full-time students (grades of BPTC graduates only): students from all domiciles

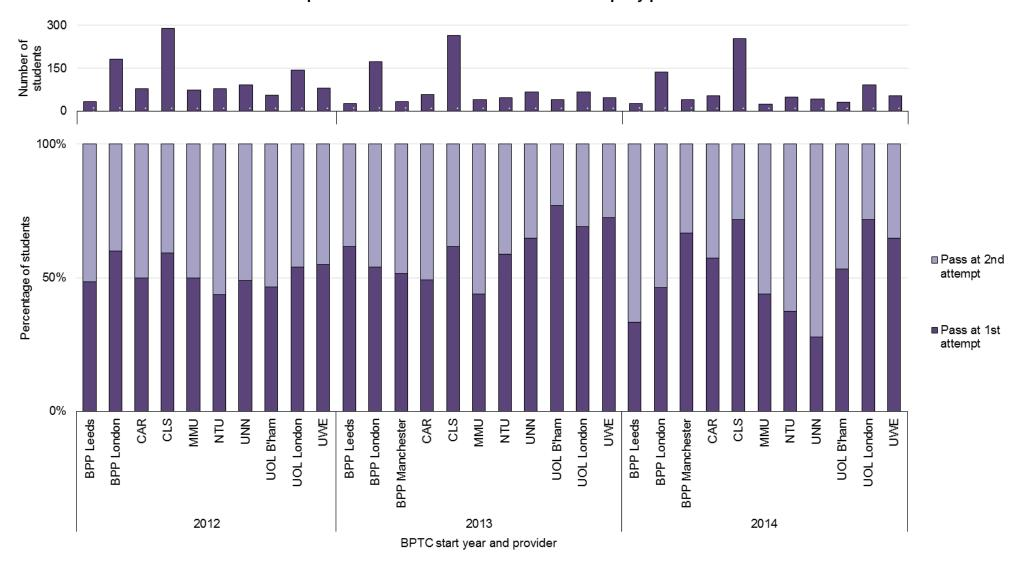


100%

2. A. 3. Percentage of enrolled full-time students who have completed the BPTC as of summer 2015: students from all domiciles

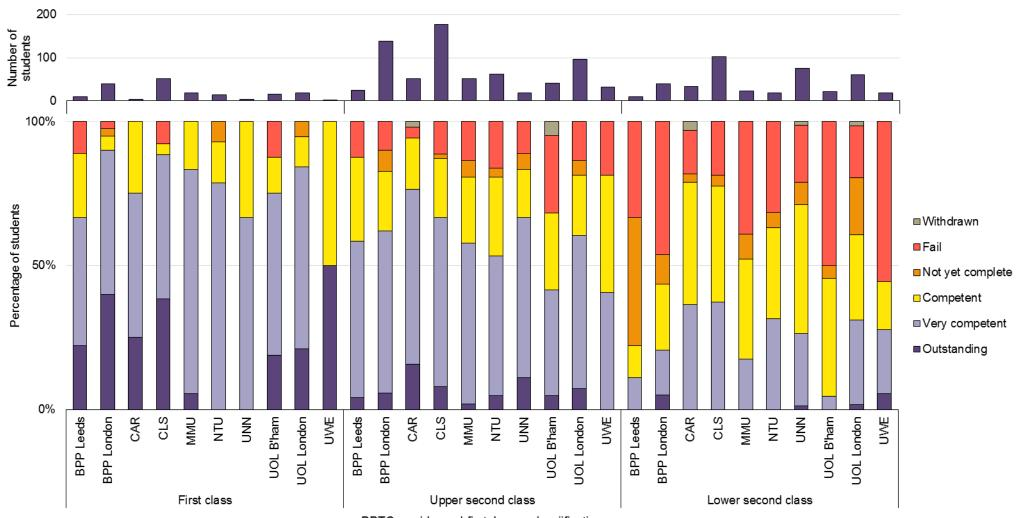


2. A. 4. Number of full-time students who passed all BPTC assessments at first attempt by provider: students from all domiciles



- 1. A student who fails an assessment is usually permitted one further opportunity to re-take the failed assessment (shown as "Pass at 2nd attempt" in the chart). Information on failure and re-assessment is contained in the BPTC Handbook.
- 2. If a student takes more than one attempt to pass all BPTC assessments they will not be able to achieve an "Outstanding" grade.

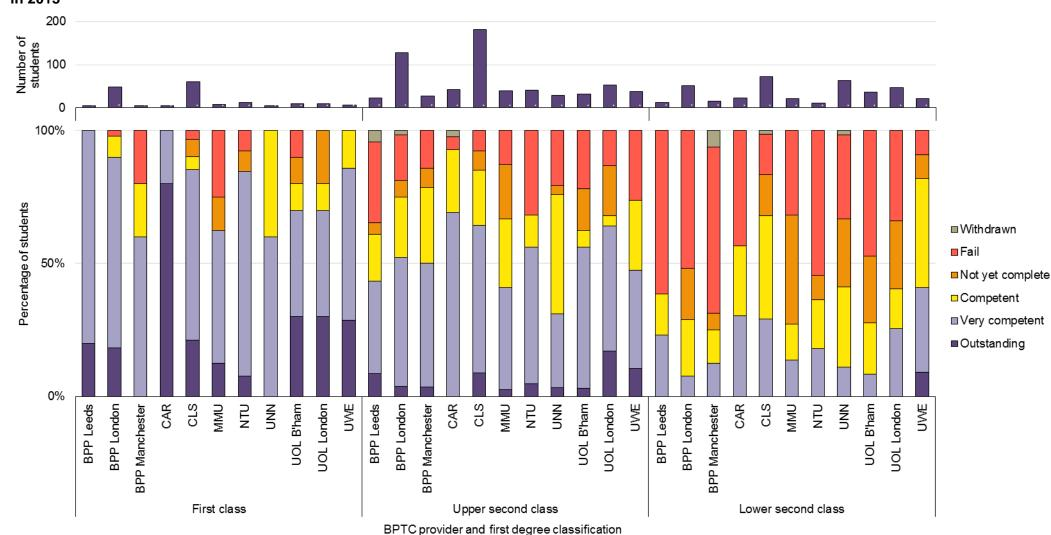
2. A. 5. 1. Grades obtained by, and outcomes for, full-time BPTC students, by first degree classification: students from all domiciles enrolled in 2012



BPTC provider and first degree classiification

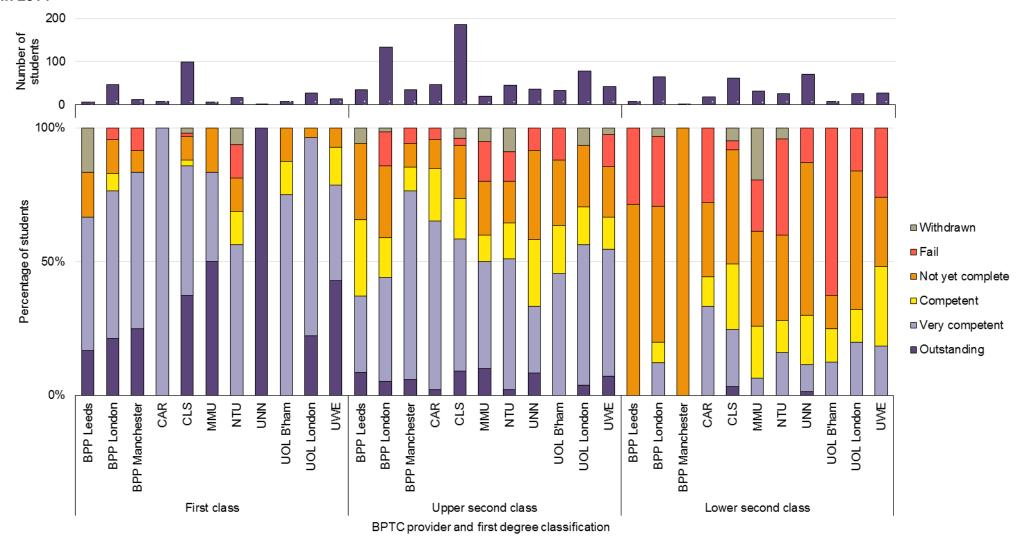
Note

2. A. 5. 2. Grades obtained by, and outcomes for, full-time BPTC students, by first degree classification: students from all domiciles enrolled in 2013



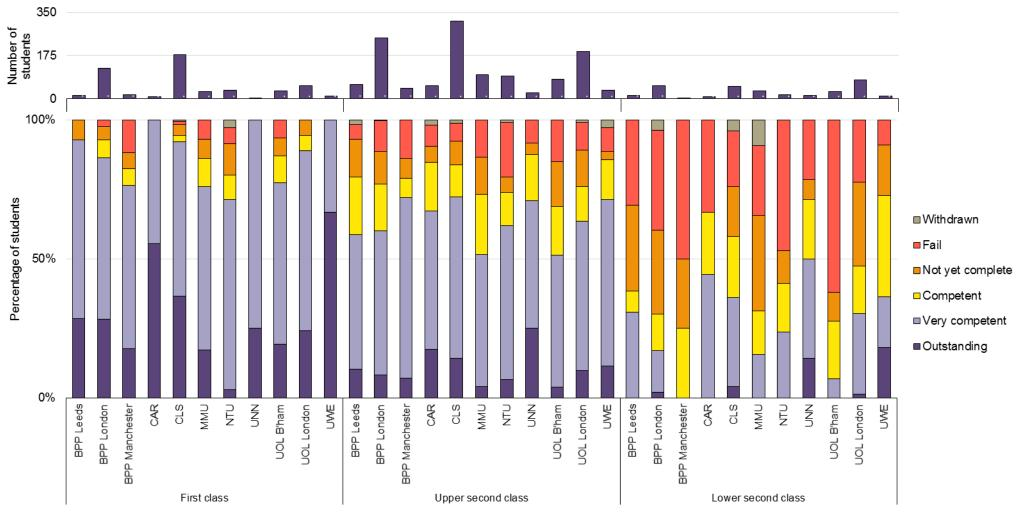
Note

2. A. 5. 3. Grades obtained by, and outcomes for, full-time BPTC students, by first degree classification: students from all domiciles enrolled in 2014



Note

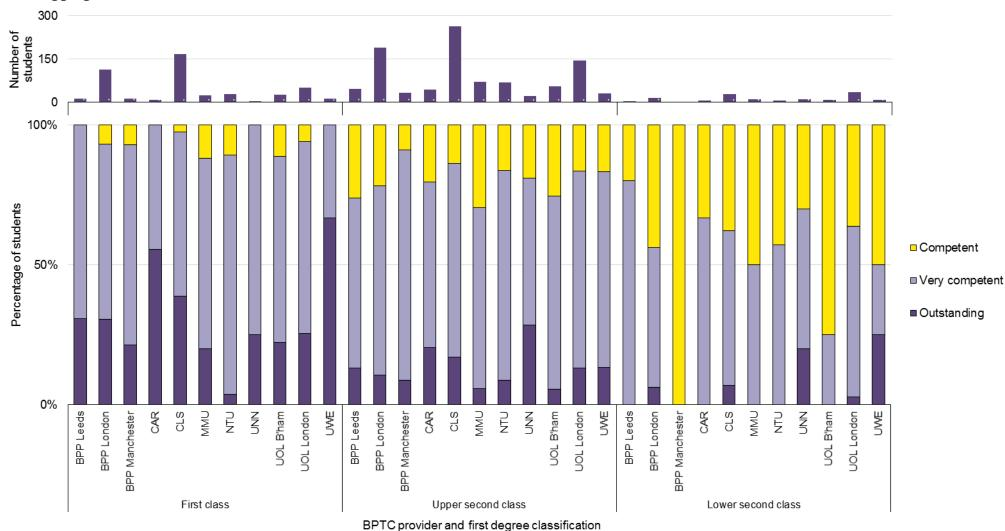
2. A. 5. 4. Grades obtained by, and outcomes for, full-time BPTC students, by first degree classification: UK/EU domiciled students – 2012-2014 aggregated



BPTC provider and first degree classification

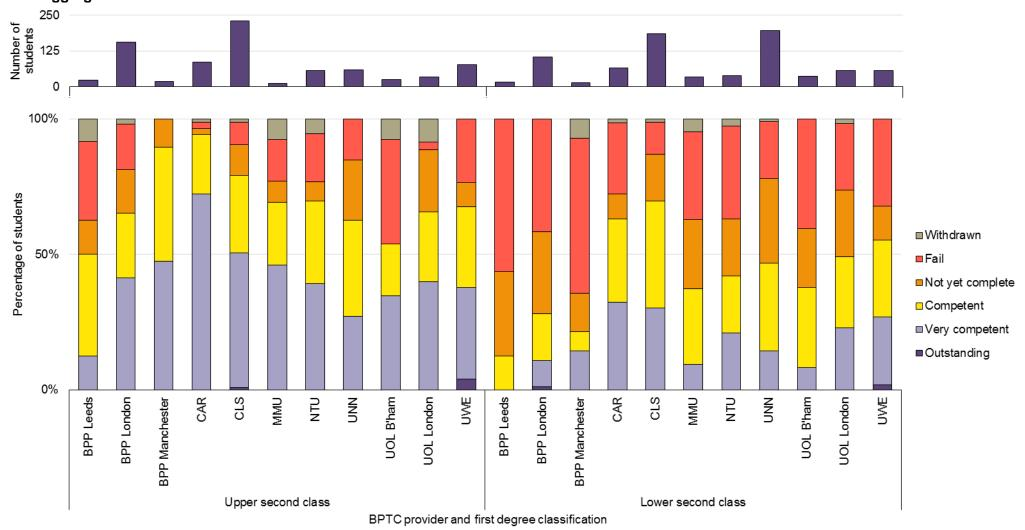
Note

2. A. 5. 5. Grades obtained by, and outcomes for, full-time BPTC graduates, by first degree classification: UK/EU domiciled students – 2012-2014 aggregated



Note

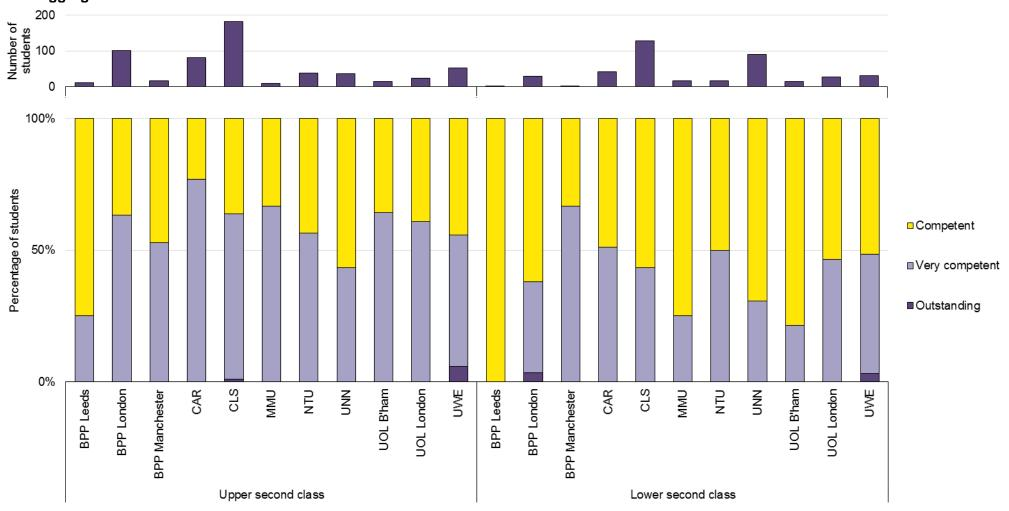
2. A. 5. 6. Grades obtained by, and outcomes for, full-time BPTC students, by first degree classification: overseas domiciled students – 2012-2014 aggregated



Note

- 1. The minimum entry requirement for admission to the BPTC is a lower second class degree; in exceptional circumstances, students may be admitted to the BPTC with a different academic qualification. This is conditional on the granting of a waiver by the Bar Standards Board. Such students are not included in these charts.
- 2. Those with a First Class degree have been omitted from the above chart owing to small numbers of overseas students with this first degree classification on the BPTC.

2. A. 5. 7. Grades obtained by, and outcomes for, full-time BPTC graduates, by first degree classification: overseas domiciled students – 2012-2014 aggregated

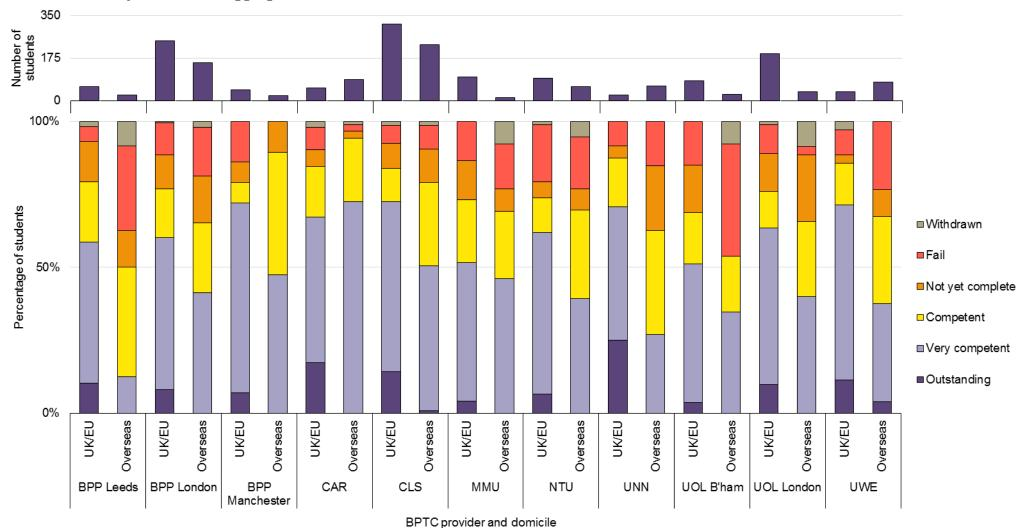


BPTC provider and first degree classification

Note

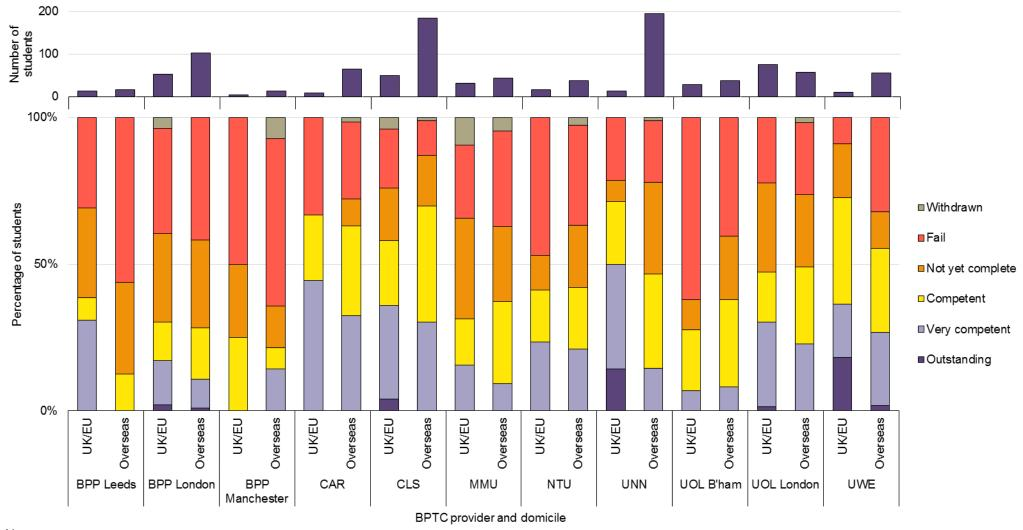
- 1. The minimum entry requirement for admission to the BPTC is a lower second class degree; in exceptional circumstances, students may be admitted to the BPTC with a different academic qualification. This is conditional on the granting of a waiver by the Bar Standards Board. Such students are not included in these charts.
- 2. Those with a First Class degree have been omitted from the above chart owing to small numbers of overseas students with this first degree classification on the BPTC.

2. A. 6. 1. Grades obtained by, and outcomes for, full-time BPTC students, by domicile: those with an Upper Second Class first degree classification only – 2012-2014 aggregated



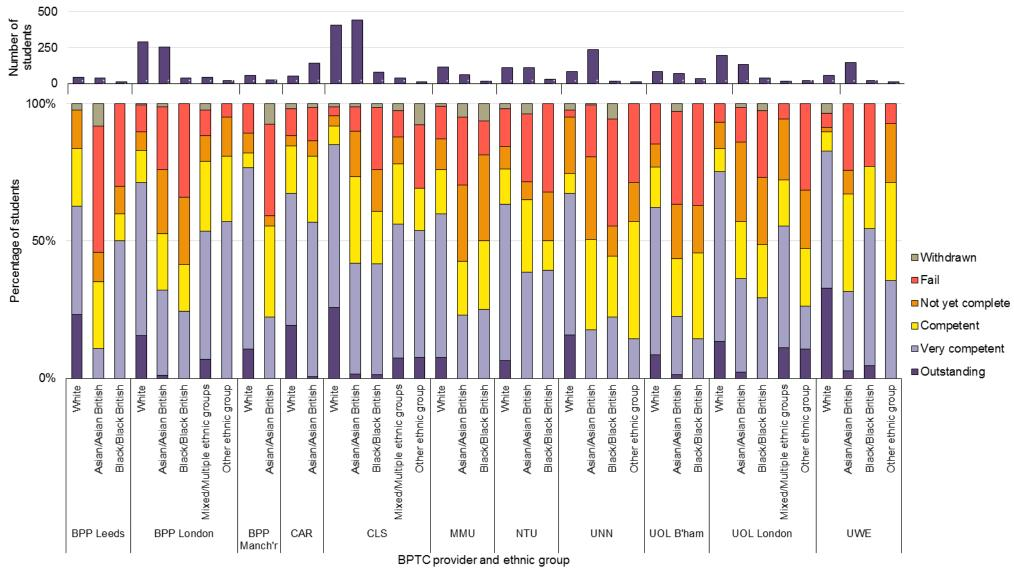
- 1. This chart shows domicile i.e. the student's place of permanent residence prior to starting the course. The domicile codes used in the aggregation of the data are taken from the Higher Education Statistics Agency (HESA).
- 2. Data for students from the United Kingdom and the European Union has been merged.

2. A. 6. 2. Grades obtained by, and outcomes for, full-time BPTC students, by domicile: those with a Lower Second Class first degree classification only – 2012-2014 aggregated



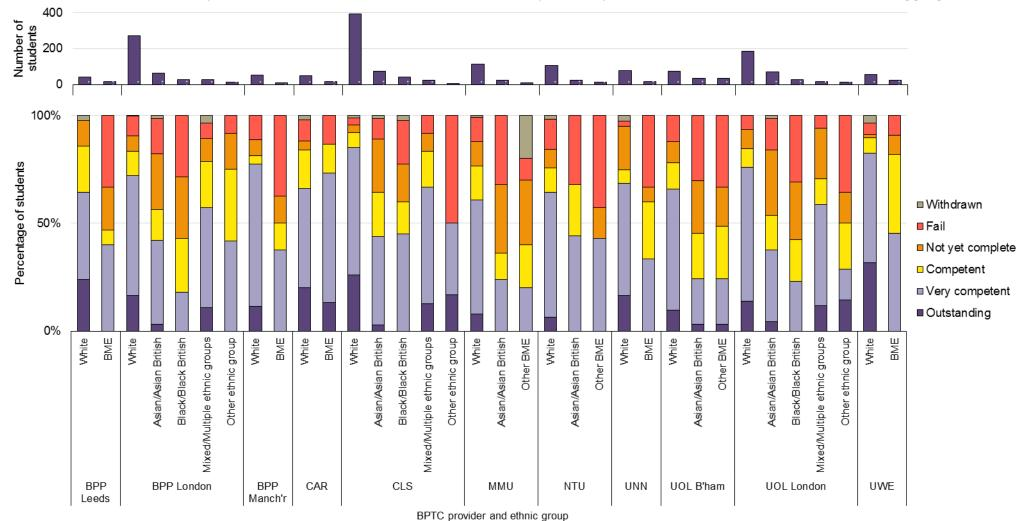
- 1. This chart shows domicile; ie the student's place of permanent residence prior to starting the course. The domicile codes used in the aggregation of the data are taken from the Higher Education Statistics Agency (HESA).
- 2. Data for students from the United Kingdom and the European Union has been merged.

2. A. 7. 1. Grades obtained by, and outcomes for, full-time BPTC students, by ethnicity: students from all domiciles – 2012-2014 aggregated



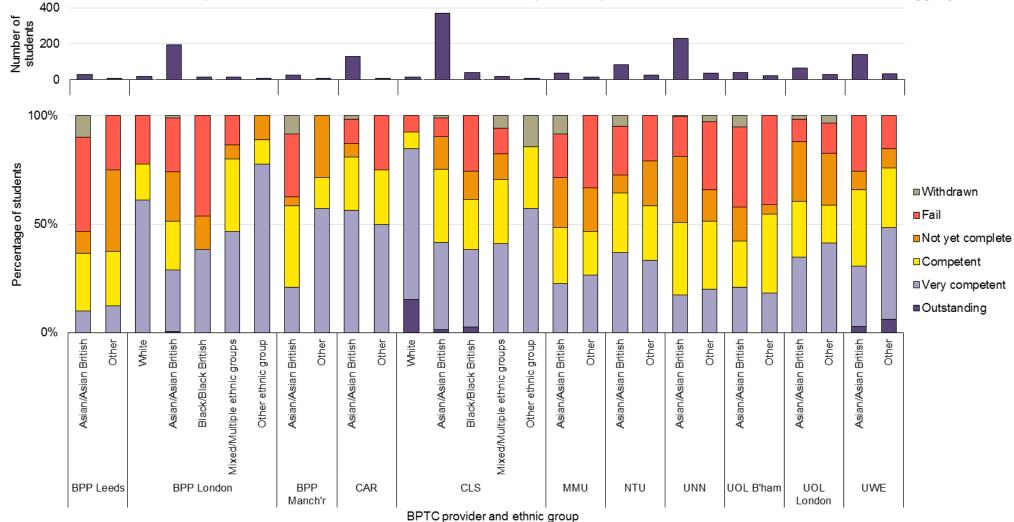
- 1. The ethnicity categories used are those advised for use by the UK Office for National Statistics.
- 2. Students are not required to declare their ethnicity.
- 3. Data has been grouped in cases where the number of students in the relevant ethnic groups are too small to provide meaningful statistics.

2. A. 7. 2. Grades obtained by, and outcomes for, full-time BPTC students, by ethnicity: UK/EU domiciled students - 2012- 2014 aggregated



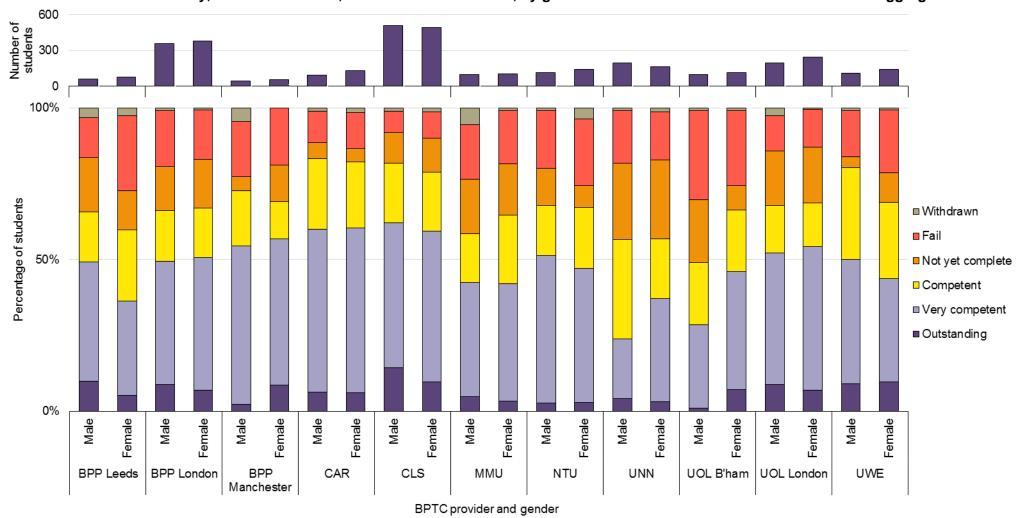
- 1. The ethnicity categories used are those advised for use by the UK Office for National Statistics.
- 2. Students are not required to declare their ethnicity.
- 3. Data has been grouped in cases where the number of students in the relevant ethnic groups are too small to provide meaningful statistics. Such groupings are categorised as "BME" (Black and minority ethnic) in the above.

2. A. 7. 3. Grades obtained by, and outcomes for, full-time BPTC students, by ethnicity: overseas domiciled students - 2012-2014 aggregated



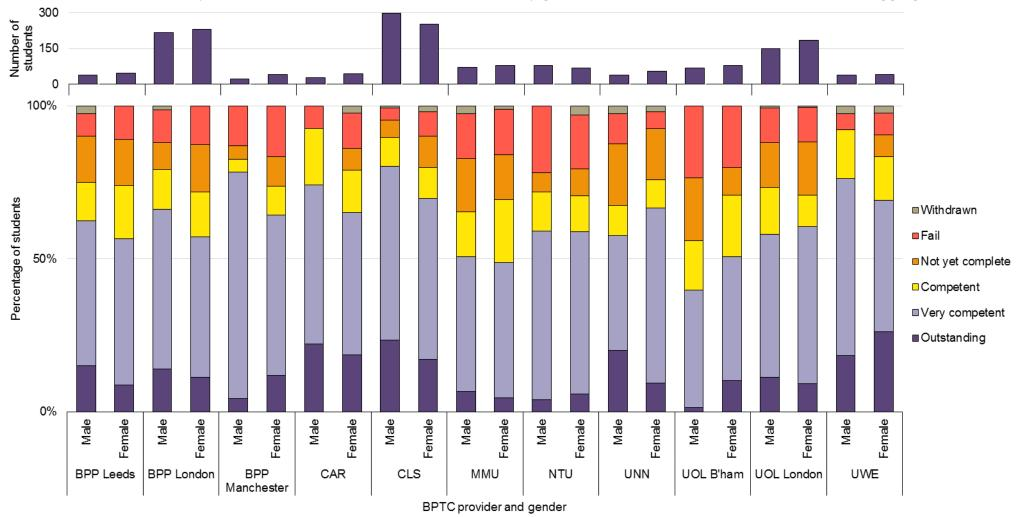
- 1. The ethnicity categories used are those advised for use by the UK Office for National Statistics.
- 2. Students are not required to declare their ethnicity.
- 3. Data has been grouped in cases where the number of students in the relevant ethnic groups are too small to provide meaningful statistics. Such groupings are categorised as "Other" in the above.

2. A. 8. 1. Grades obtained by, and outcomes for, full-time BPTC students, by gender: students from all domiciles - 2012-2014 aggregated



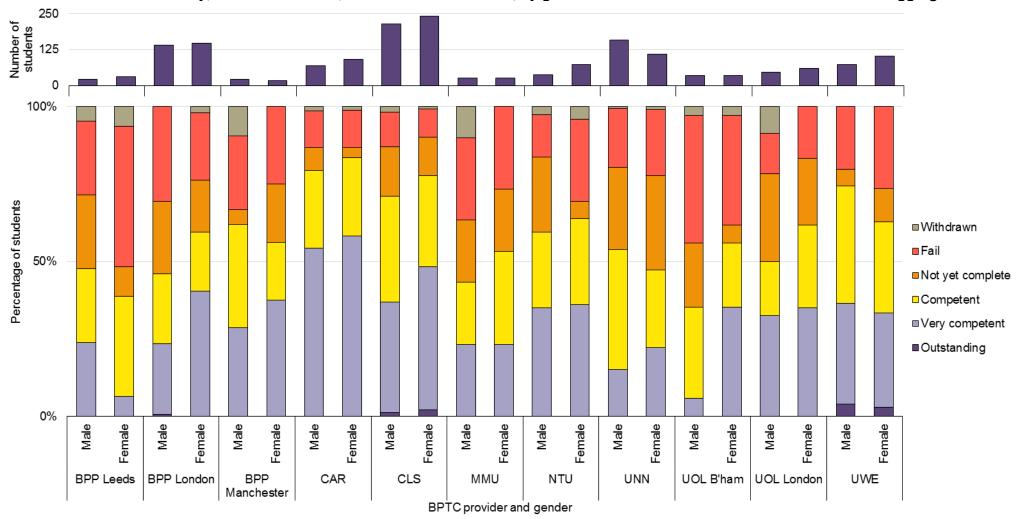
Note

2. A. 8. 2. Grades obtained by, and outcomes for, full-time BPTC students, by gender: UK/EU domiciled students - 2012-2014 aggregated



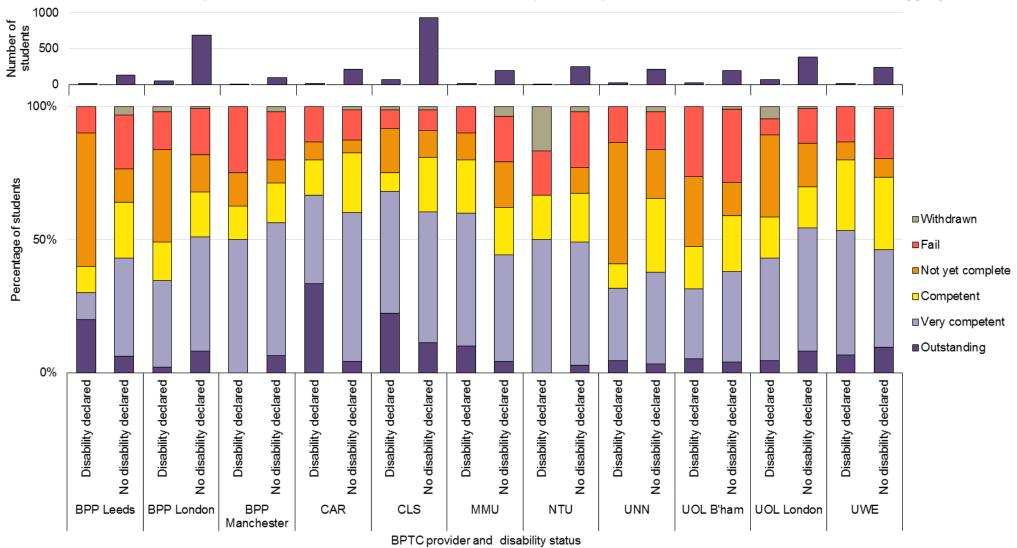
Note

2. A. 8. 3. Grades obtained by, and outcomes for, full-time BPTC students, by gender: overseas domiciled students - 2012-2014 aggregated



Note

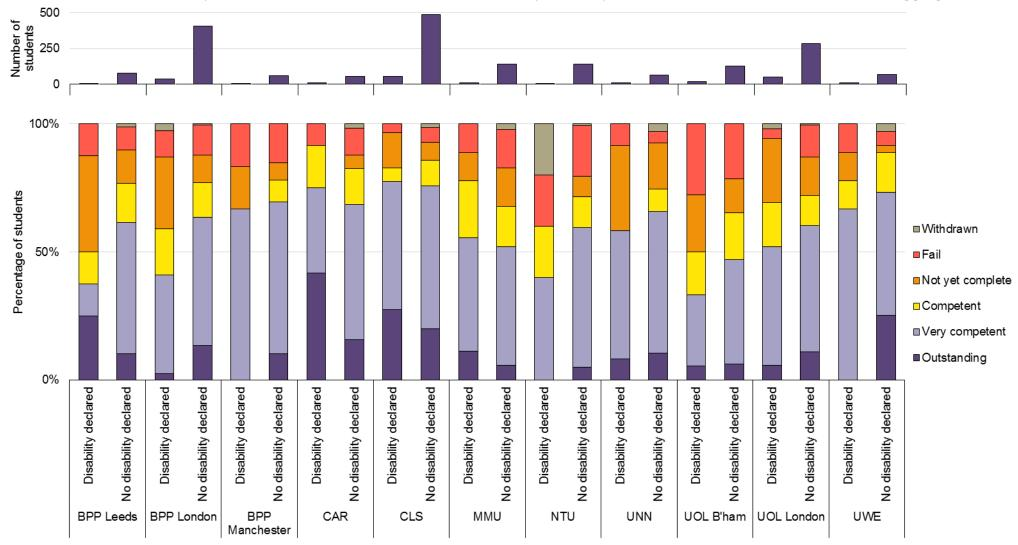
2. A. 9. 1. Grades obtained by, and outcomes for, full-time BPTC students, by disability: students from all domiciles - 2012-2014 aggregated



Note

1. Students are not required to declare their disability status.

2. A. 9. 2. Grades obtained by, and outcomes for, full-time BPTC students, by disability: UK/EU domiciled students - 2012-2014 aggregated



BPTC provider and disability status

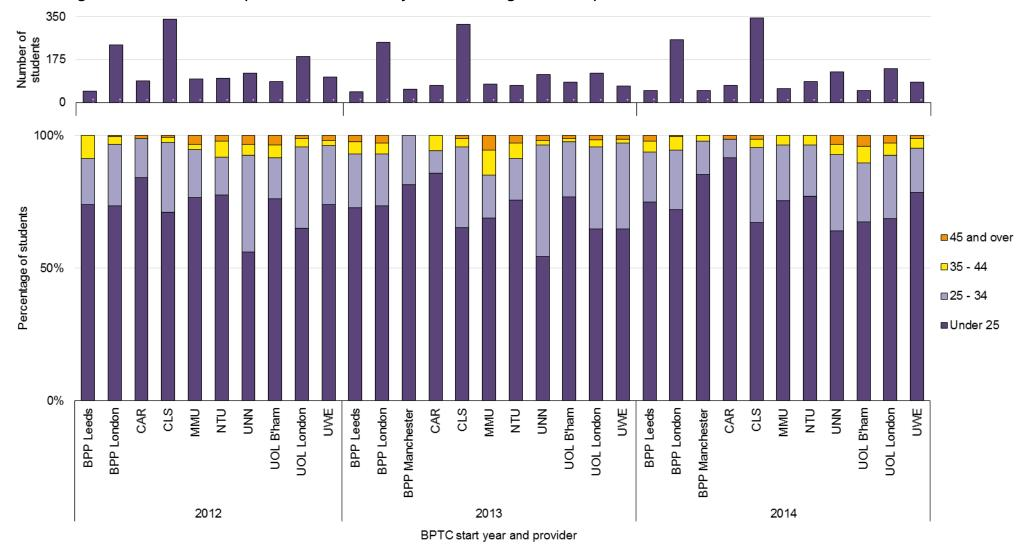
Note

- 1. Students are not required to declare their disability status.
- 2. The number of Overseas domiciled students with a declared disability was too small to provide additional charts for these students.

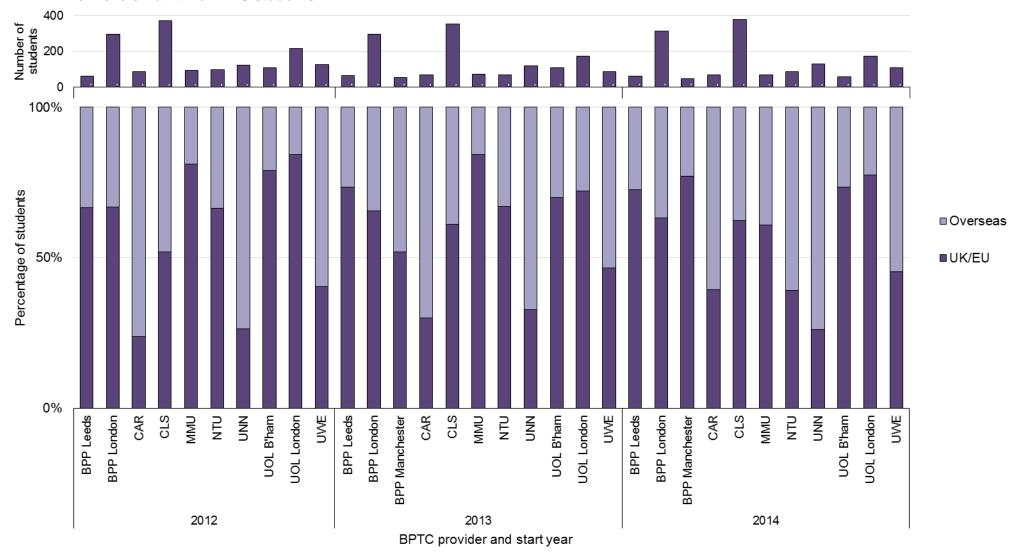
2. B. Profile of full-time BPTC students

2. B. sets out an overview of key profile data for full-time students enrolled on the BPTC.

2. B. 1. Age of full-time students (as at 1 October in the year of enrolling on a BPTC): students from all domiciles

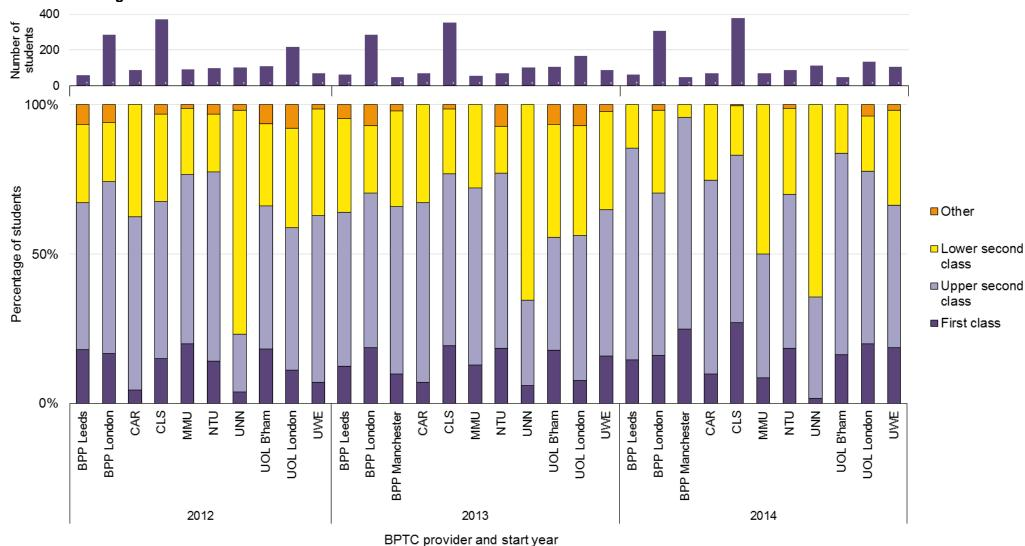


2. B. 2. Domicile of full-time BPTC students



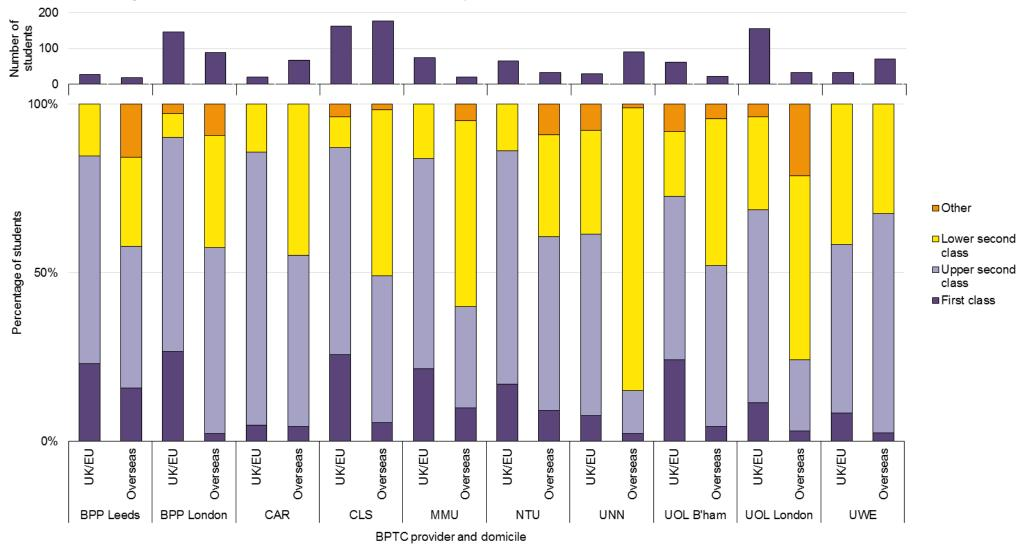
- 1. This chart shows domicile i.e. the student's place of permanent residence prior to starting the course. The domicile codes used in the aggregation of the data are taken from the Higher Education Statistics Agency (HESA).
- 2. Data for students from the United Kingdom and the European Union has been merged.

2. B. 3. First degree classification of BPTC full-time students: students from all domiciles



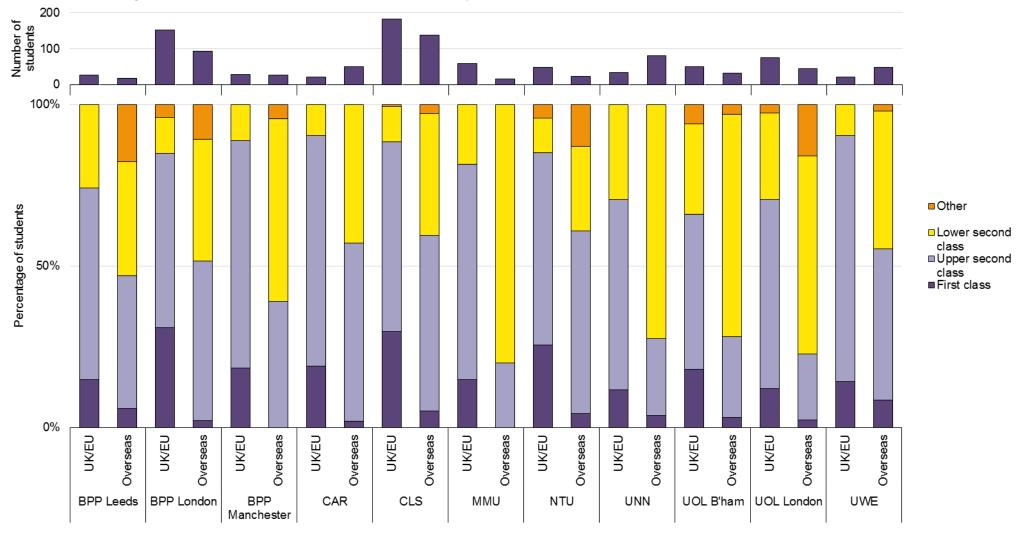
Notes

2. B. 4. 1. First degree classification of full-time BPTC students, by domicile: students enrolled in 2012



- 1. This table shows the distribution of first degree classifications grouped by domicile.
- 2. Not all BPTC providers have provided students' domicile and first degree classification.
- 3. Students who did not gain a first class, upper second class or lower second class degree and were admitted to the BPTC with a different academic qualification are classified as "Other".

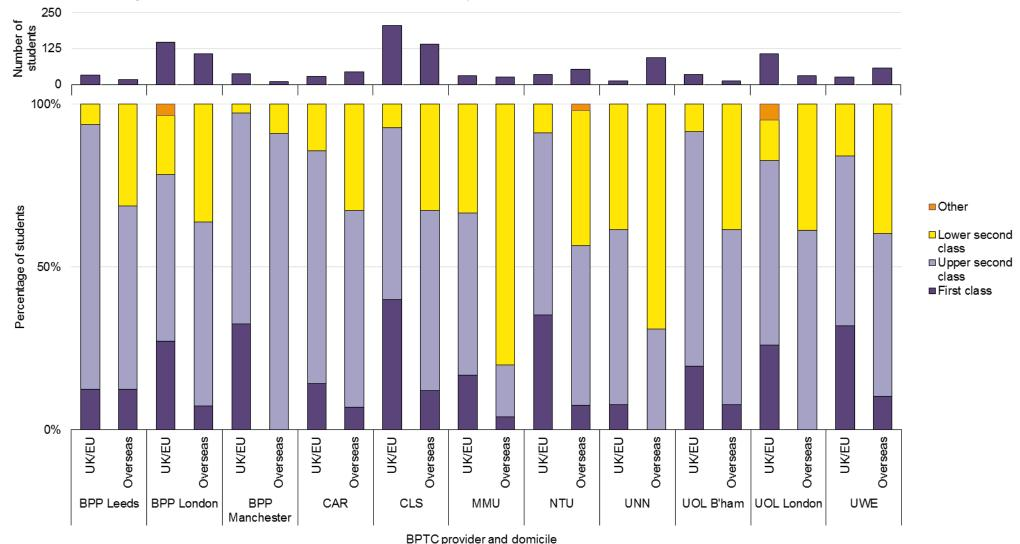
2. B. 4. 2. First degree classification of full-time BPTC students, by domicile: students enrolled in 2013



BPTC provider and domicile

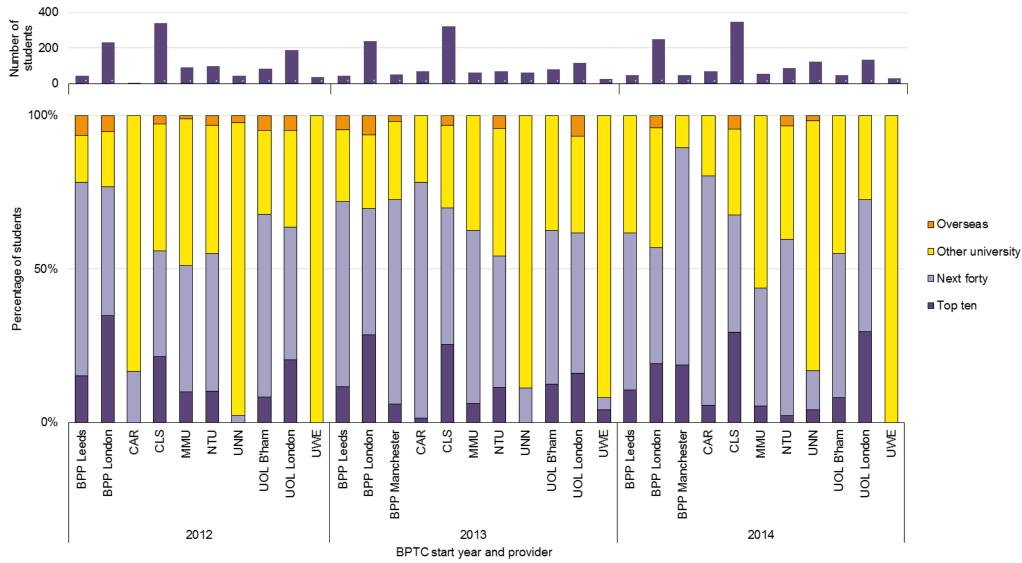
- 1. This table shows the distribution of first degree classifications grouped by domicile.
- 2. Not all BPTC providers have provided students' domicile and first degree classification.
- 3. Students who did not gain a first class, upper second class or lower second class degree and were admitted to the BPTC with a different academic qualification are classified as "Other".

2. B. 4. 3. First degree classification of full-time BPTC students, by domicile: students enrolled in 2014



- 1. This table shows the distribution of first degree classifications grouped by domicile.
- 2. Not all BPTC providers have provided students' domicile and first degree classification.
- 3. Students who did not gain a first class, upper second class or lower second class degree and were admitted to the BPTC with a different academic qualification are classified as "Other".

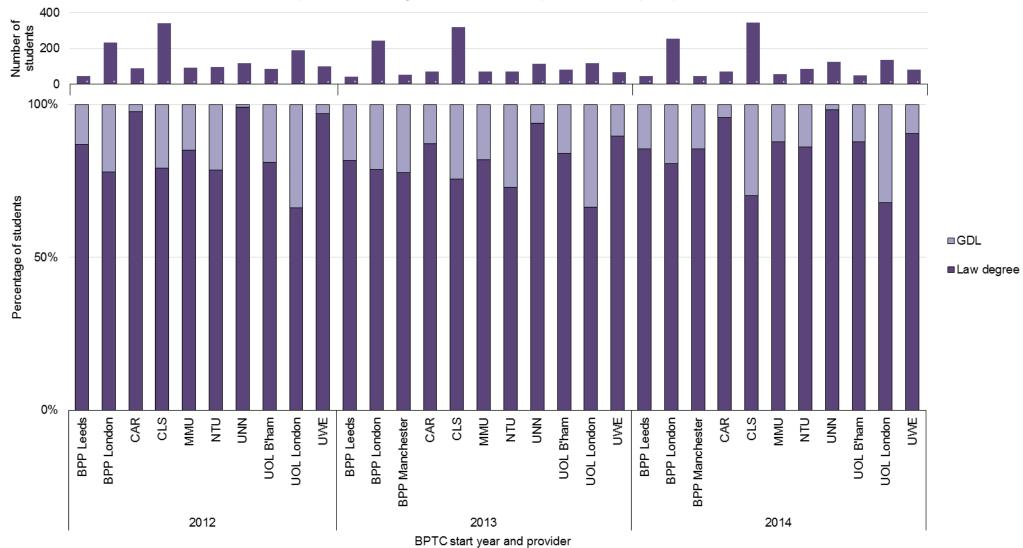
2. B. 5. Ranking of university at which full-time BPTC students studied for first degree: students from all domiciles



Note

1. The top fifty universities for each year have been taken from The Times and Sunday Times Good University Guide (2015 tables).

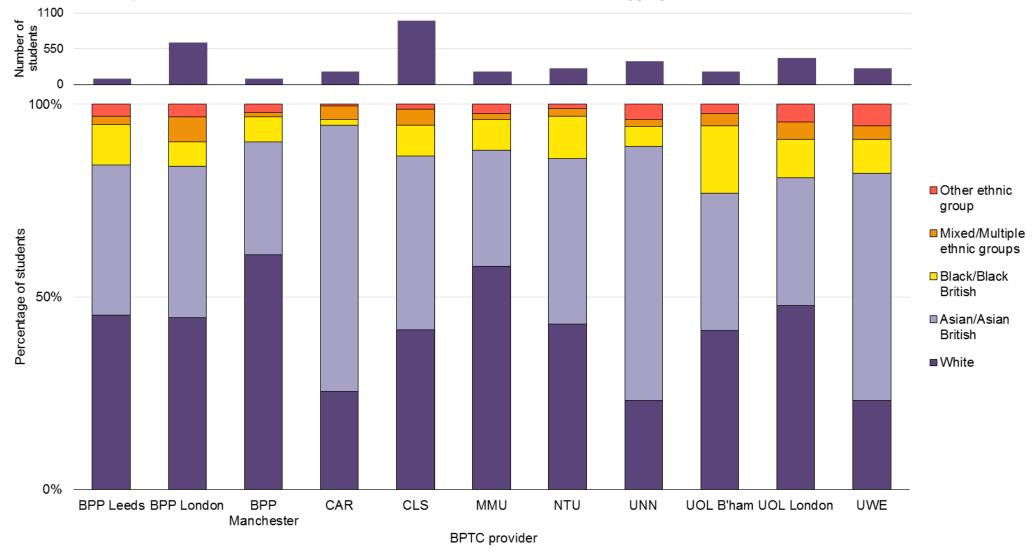
2. B. 6. Full-time BPTC students who completed a law degree or Graduate Diploma in Law (GDL): students from all domiciles



- 1. The specific entry requirements for the BPTC are contained in the BPTC Handbook.
- 2. The GDL is also known as the Common Professional Examination.

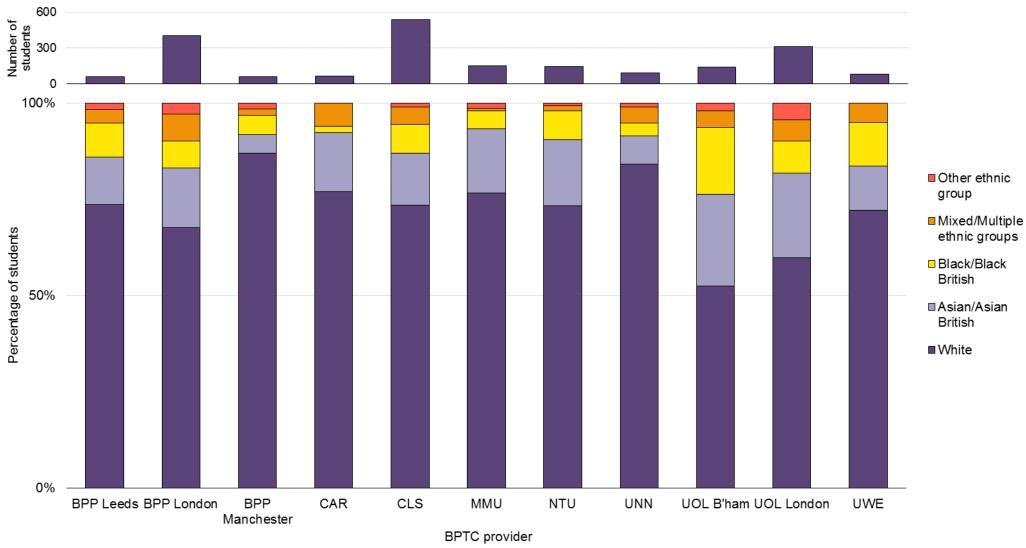
Tables B7, B8 and B9 set out data on protected characteristics in line with the Bar Standards Board equality and diversity guidelines

2. B. 7. 1. Ethnicity of full-time BPTC students: students from all domiciles – 2012-2014 aggregated



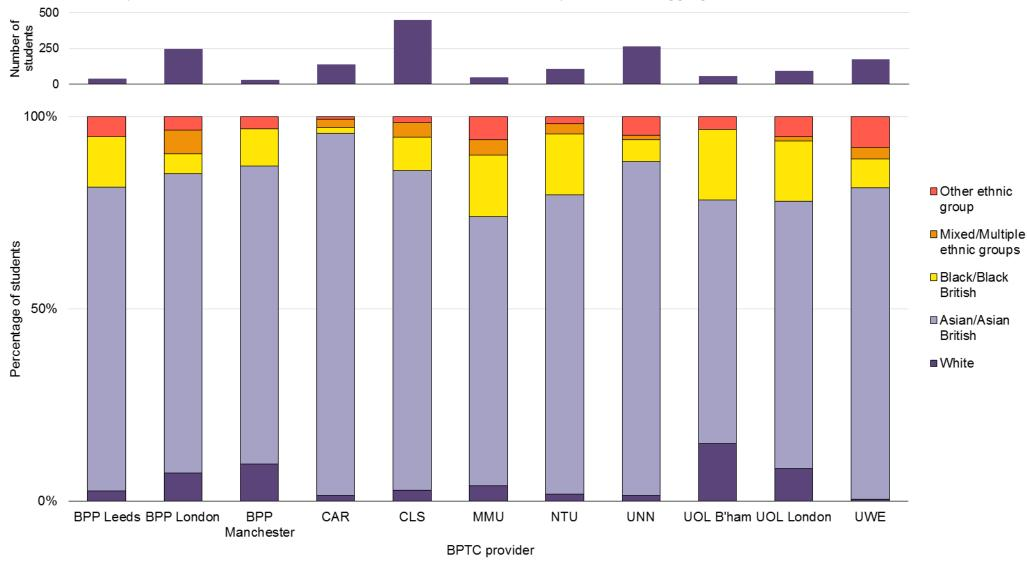
- 1. The ethnicity categories used are those advised for use by the UK Office for National Statistics.
- 2. Students are not required to declare their ethnicity.

2. B. 7. 2. Ethnicity of full-time BPTC students: UK/EU domiciled students - 2012-2014 aggregated



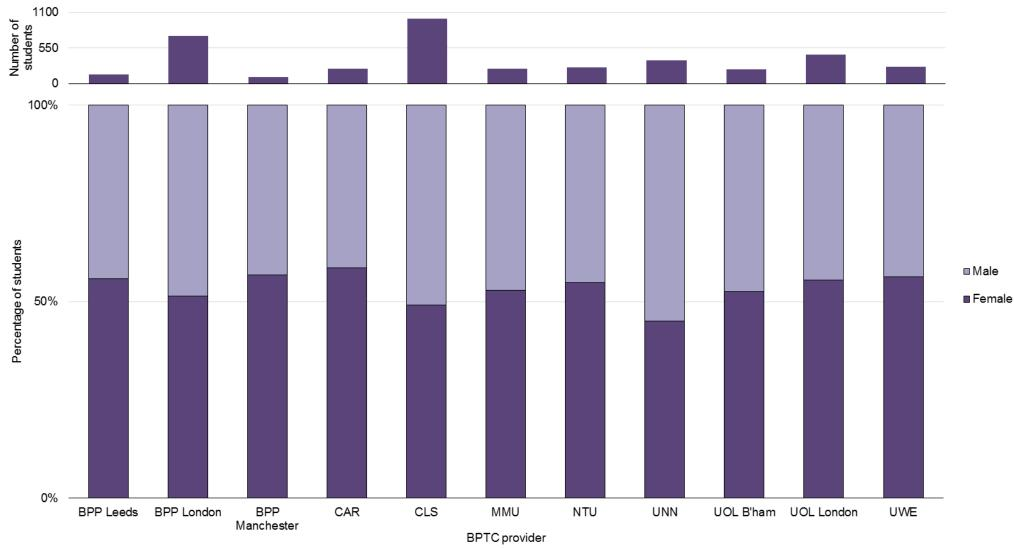
- 1. The ethnicity categories used are those advised for use by the UK Office for National Statistics.
- 2. Students are not required to declare their ethnicity.

2. B. 7. 3. Ethnicity of full-time BPTC students: overseas domiciled students only – 2012-2014 aggregated



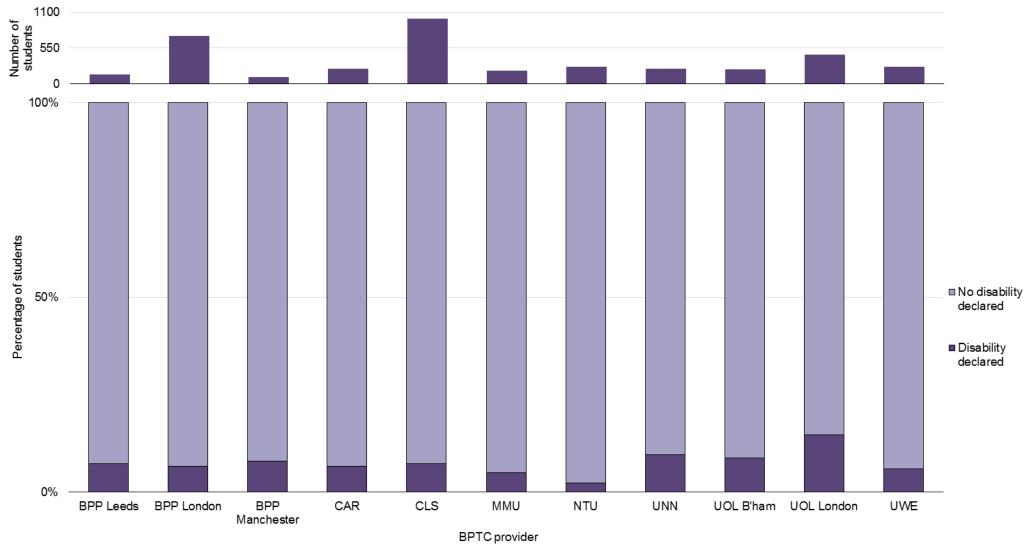
- 1. The ethnicity categories used are those advised for use by the UK Office for National Statistics.
- 2. Students are not required to declare their ethnicity.

2. B. 8. Gender of full-time BPTC students: students from all domiciles - 2012-2014 aggregated



Notes

2. B. 9. Declared disability of full-time BPTC students: students from all domiciles - 2012-2014 aggregated



Notes

1. Students are not required to declare their disability status.

Bar Standards Board 289 – 293 High Holborn LONDON