

REGULATING BARRISTERS

BPTC Key Statistics 2018

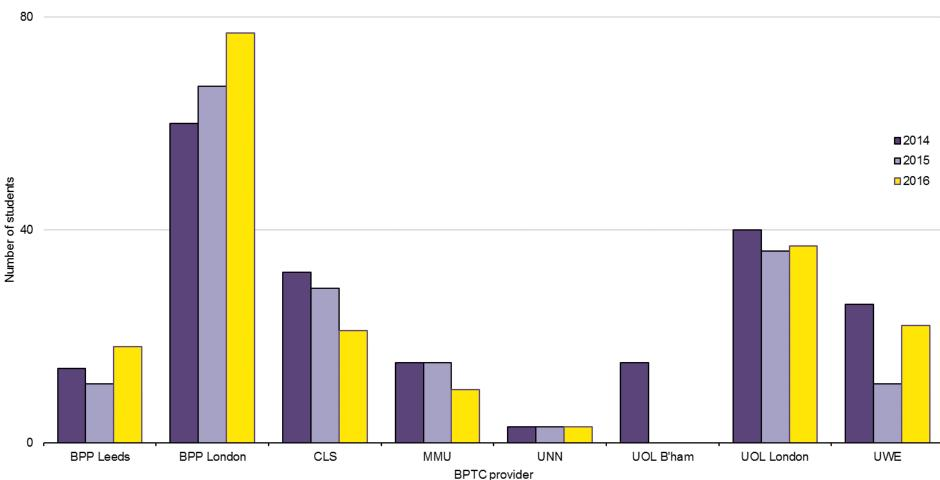
Part 3: Key statistics by provider (part-time BPTC students)

Contents

3. A. BPTC results and outcomes for part-time students	3
3. A. 1. BPTC enrolments: students from all domiciles	3
3. A. 2. BPTC results obtained by part-time students: students from all domiciles – 2014-2015 aggregated	4
3. A. 3. Percentage of enrolled part-time students who have completed the BPTC as of winter 2017: students from all domiciles - 2014-2015	
aggregated	5
3. A. 4. Number of part-time students who passed all BPTC assessments at first attempt: students from all domiciles – 2014-2015 aggregated	6
3. A. 5. Comparison in BPTC outcomes by provider between full-time and part-time students: students from all domiciles - 2014-2015 aggregated for	•
part-time students, and 2015-2016 aggregated for full-time students (comparison at time of graduation based upon course length)	7
3. A. 6. Comparison in BPTC outcomes by provider between full-time and part-time students: UK/EU domiciled - 2014-2015 aggregated for part-time	;
students, and 2015-2016 aggregated for full-time students (comparison at time of graduation based upon course length)	8
3. B. Profile of part-time BPTC students	9
3. B. 1. Age of part-time students (as at 1 October in the year of enrolling on a BPTC): students from all domiciles – 2014-2016 aggregated	9
 B. 2. Domicile of part-time BPTC students: students from all domiciles – 2014-2016 aggregated 	10
3. B. 3. First degree classification of part-time BPTC students: students from all domiciles – 2014-2016 aggregated	11
3. B. 4. First degree classification of part-time BPTC students: UK/EU domiciled - 2014-2016 aggregated	12
3. B. 5. Ranking of university at which part-time BPTC students studied for first degree: students from all domiciles – 2014-2016 aggregated	13
3. B. 6. Part-time BPTC students who completed a law degree or Graduate Diploma in Law (GDL): students from all domiciles – 2014-2016	
aggregated	14
3. B. 7. Ethnicity of part-time BPTC students: students from all domiciles – 2014-2016 aggregated	15
3. B. 8. Gender of part-time BPTC students: students from all domiciles – 2014-2016 aggregated	16
	17

3. A. BPTC results and outcomes for part-time students

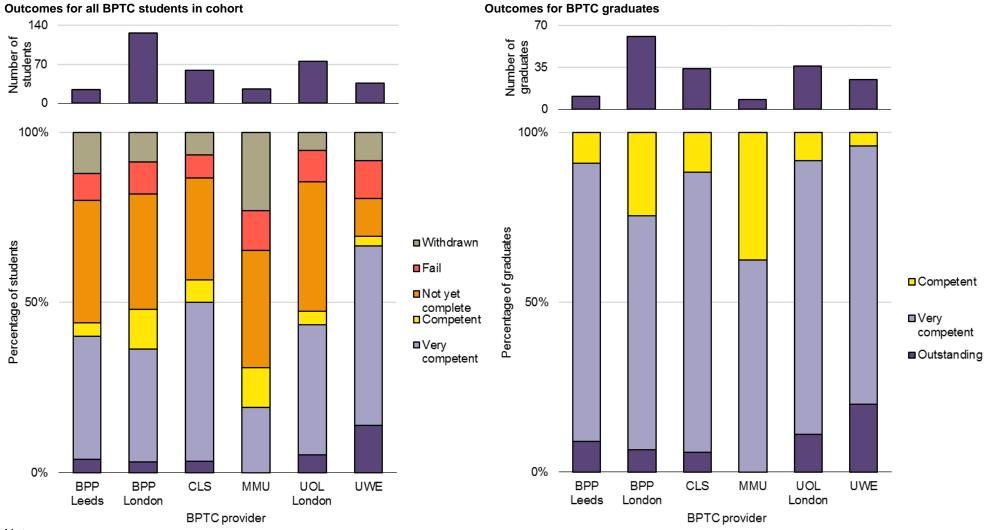
3. A. sets out an overview of the results and outcomes obtained by part-time students enrolled on the BPTC.



3. A. 1. BPTC enrolments: students from all domiciles

- 1. The number of enrolments are those reported and validated by providers in the collection of key statistics.
- 2. MMU did not run the BPTC course part-time for the 2013-14 academic year.
- 3. UOL Birmingham did not run the BPTC course part-time for the 2015-16 or 2016-17 academic years.

3. A. 2. BPTC results obtained by part-time students: students from all domiciles - 2014-2015 aggregated



Note

1. Due to a small cohort (<20), data for UNN and UOL B'ham have not been included in the above.

3. A. 3. Percentage of enrolled part-time students who have completed the BPTC as of winter 2017: students from all domiciles - 2014-2015 aggregated

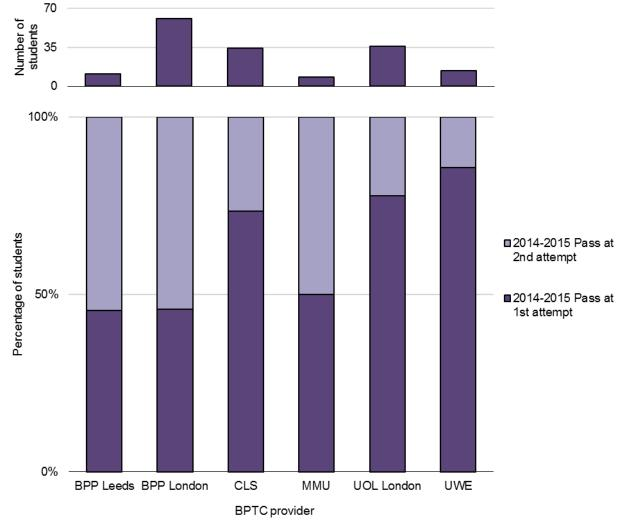
100%



BPTC start year and provider

Note

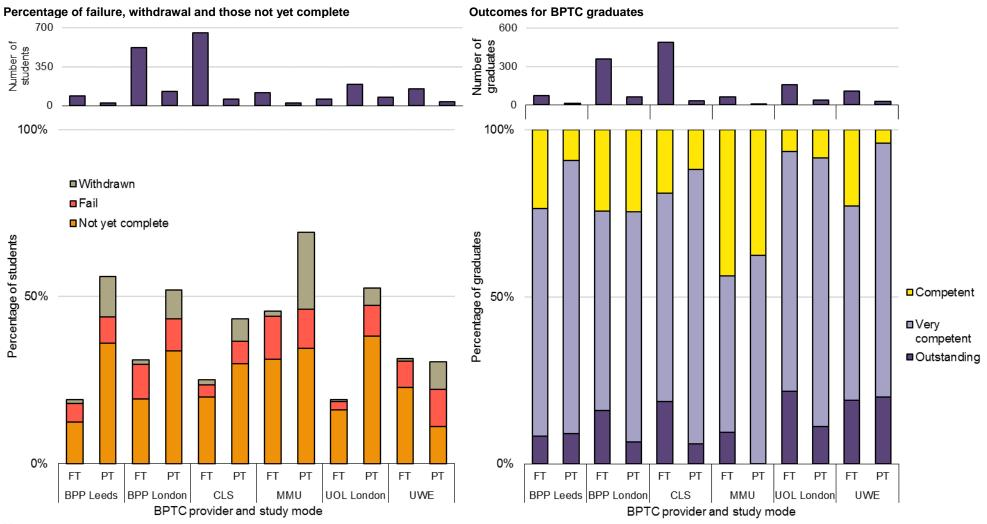
1. Due to a small cohort (<20), data for UNN, and UOL B'ham have not been included in the above.



3. A. 4. Part-time students who passed all BPTC assessments at first attempt: students from all domiciles – 2014-2015 aggregated

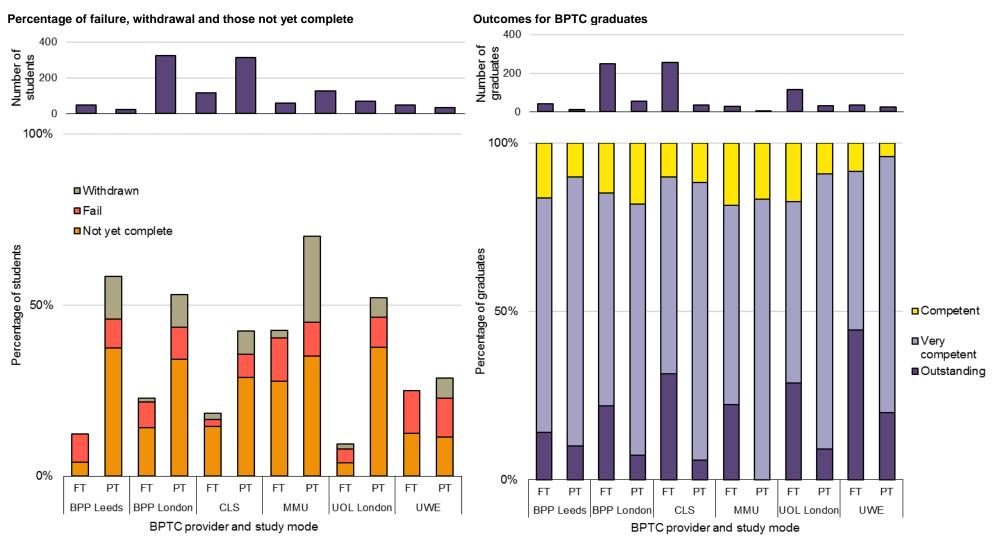
- 1. Up until 2016/17, a student who failed an assessment was usually permitted one further opportunity to re-take the failed assessment (shown as "Pass at 2nd attempt" in the chart). From 2016/17 this was changed to two further opportunities. Information on failure and re-assessment is contained in the BPTC Handbook.
- 2. If a student takes more than one attempt to pass all BPTC assessments they will not be able to achieve an "Outstanding" grade.
- 3. Due to a small cohort (<20), data for UNN, and UOL B'ham have not been included in the above.

3. A. 5. Comparison in BPTC outcomes by provider between full-time and part-time students: students from all domiciles – 2014-2015 aggregated for part-time students, and 2015-2016 aggregated for full-time students (comparison at time of graduation based upon course length)



- 1. The data above are intended to compare cohorts based upon predicted time of graduation from the BPTC based upon a part-time course length of two years, and full-time course length of one year.
- 2. Due to a small cohort (<20), data for UNN, and UOL B'ham have not been included in the above.

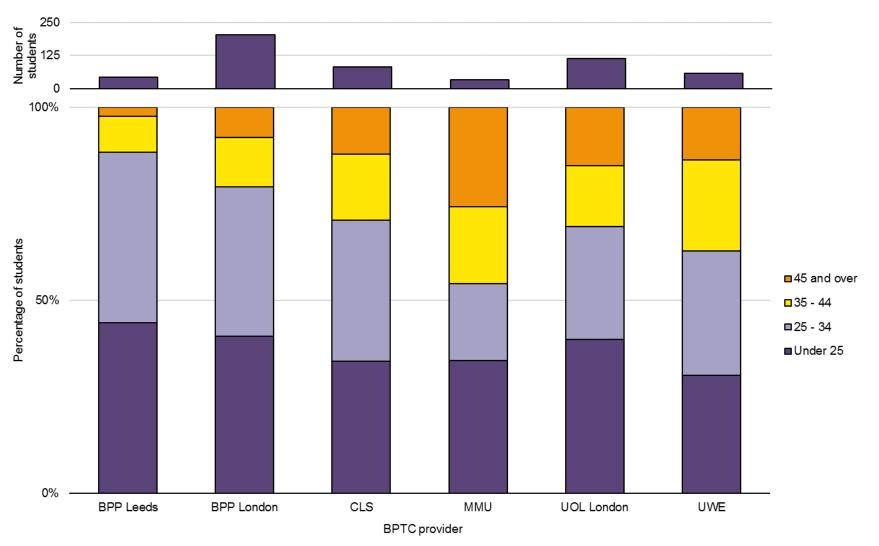
3. A. 6. Comparison in BPTC outcomes by provider between full-time and part-time students: UK/EU domiciled – 2014-2015 aggregated for part-time students, and 2015-2016 aggregated for full-time students (comparison at time of graduation based upon course length)

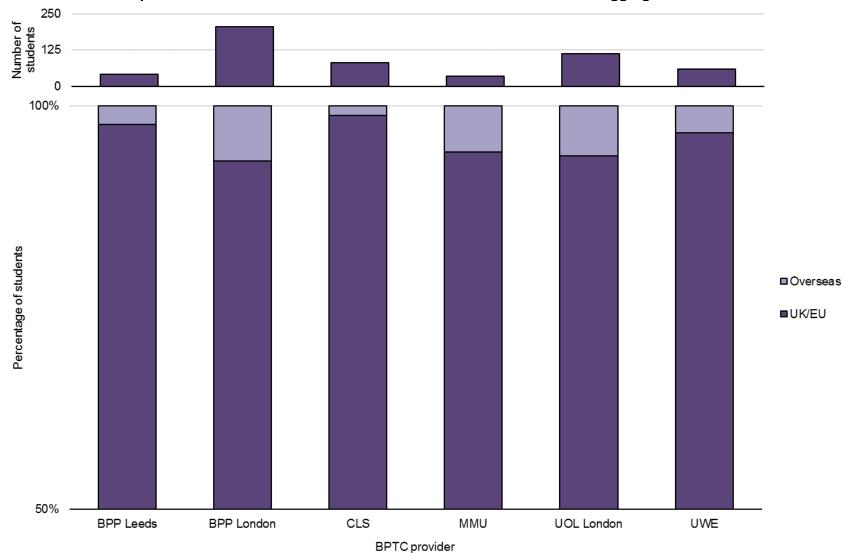


- 1. The data above is intended to compare cohorts based upon predicted time of graduation from the BPTC based upon a part-time course length of two years, and full-time course length of one year.
- 2. Due to a small cohort (<20), data for UNN, and UOL B'ham have not been included in the above.

3. B. Profile of part-time BPTC students

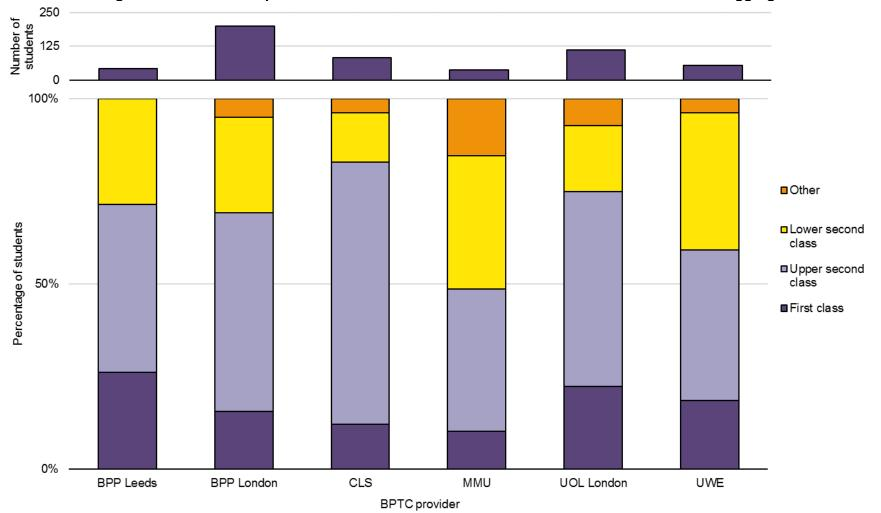
- 3. B. sets out an overview of key profile data for part-time students enrolled on the BPTC.
- 3. B. 1. Age of part-time students (as at 1 October in the year of enrolling on a BPTC): students from all domiciles 2014-2016 aggregated





3. B. 2. Domicile of part-time BPTC students: students from all domiciles - 2014-2016 aggregated

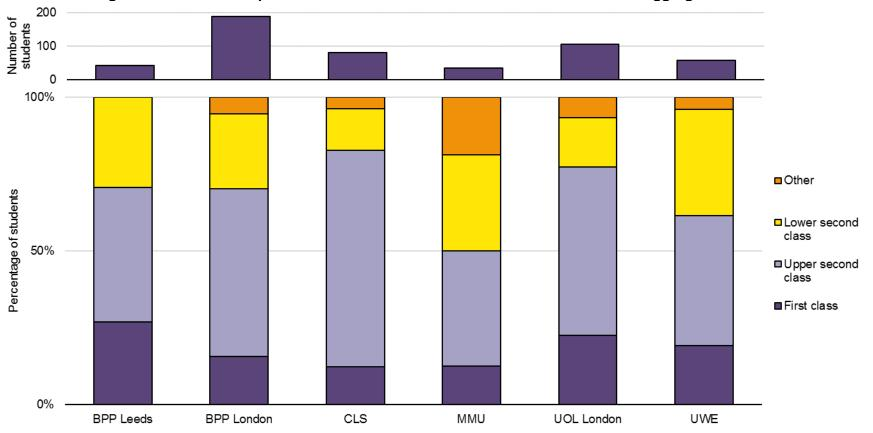
- 1. This chart shows domicile i.e. the student's place of permanent residence prior to starting the course. The domicile codes used in the aggregation of the data are taken from the Higher Education Statistics Agency (HESA).
- 2. Data for students from the United Kingdom and the European Union have been merged.



3. B. 3. First degree classification of part-time BPTC students: students from all domiciles - 2014-2016 aggregated

Note

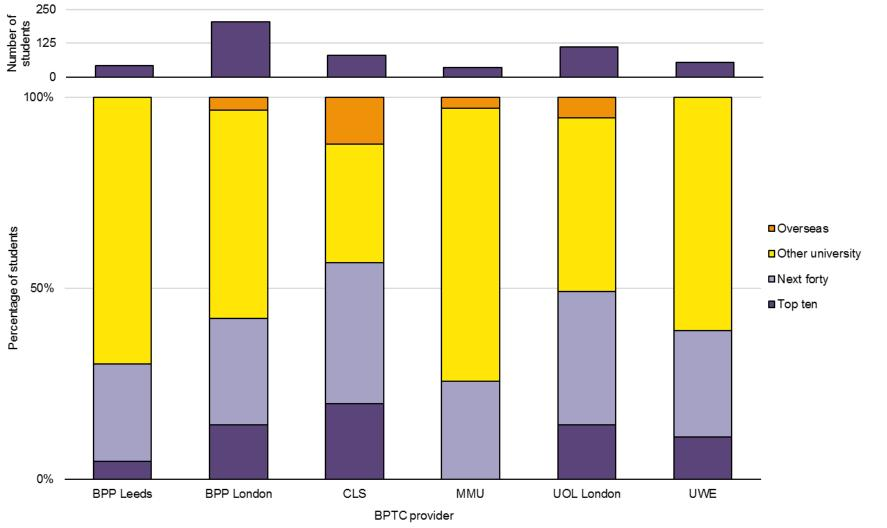
1. The minimum entry requirement for admission to the BPTC is a lower second class degree; in exceptional circumstances, students may be admitted to the BPTC with a different academic qualification. This is conditional on the granting of a waiver by the Bar Standards Board. Such students are classified as "Other".



3. B. 4. First degree classification of part-time BPTC students: UK/EU domiciled - 2014-2016 aggregated

BPTC provider and domicile

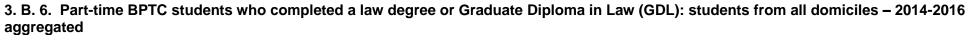
- 1. Not all BPTC providers have provided students' domicile and first degree classification.
- 2. Students who did not gain a first class, upper second class or lower second class degree and were admitted to the BPTC with a different academic qualification are classified as "Other".

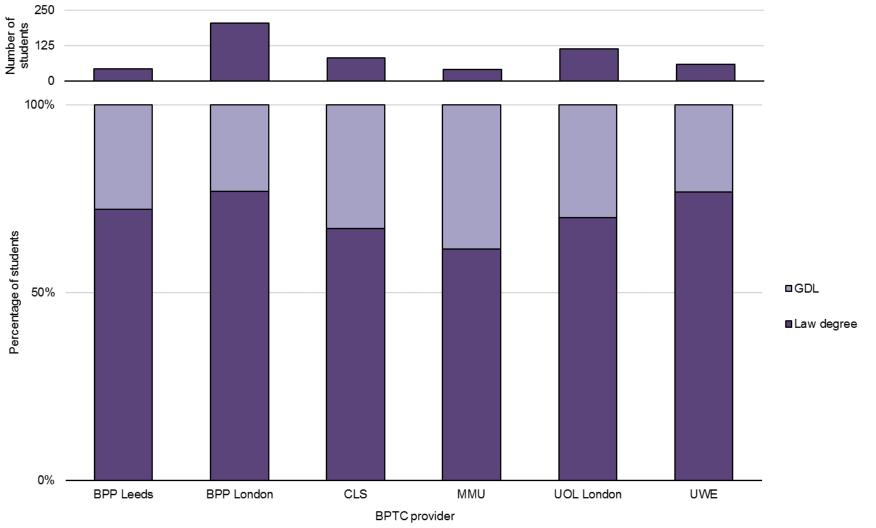


3. B. 5. Ranking of university at which part-time BPTC students studied for first degree: students from all domiciles – 2014-2016 aggregated

Note

1. The top fifty universities for each year have been taken from The Times and Sunday Times Good University Guide (for each academic year).



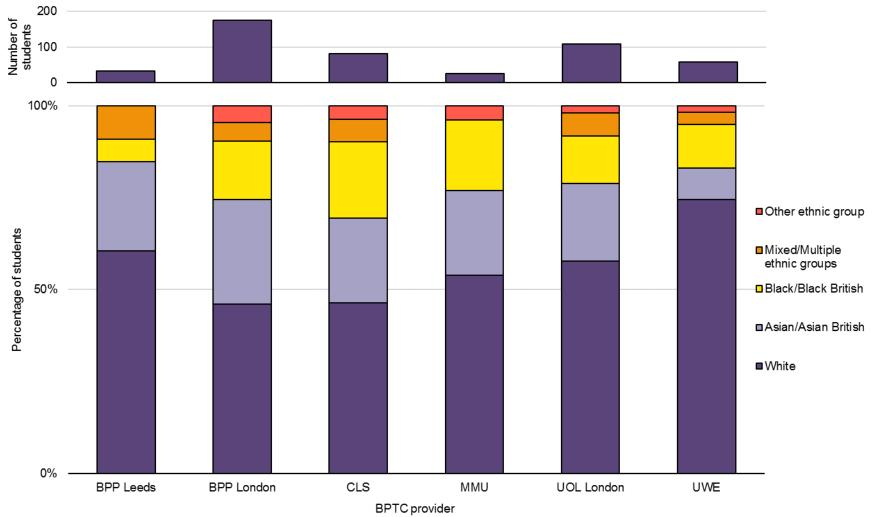


Note

1. The specific entry requirements for the BPTC are contained in the <u>BPTC Handbook</u>.

2. The GDL is also known as the Common Professional Examination.

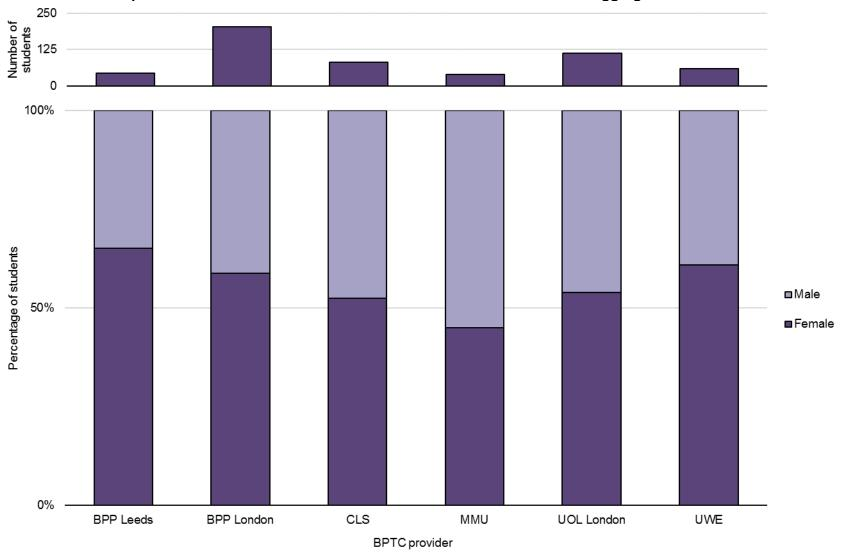
Tables B7, B8 and B9 set out data on protected characteristics in line with the Bar Standards Board equality and diversity guidelines





Note

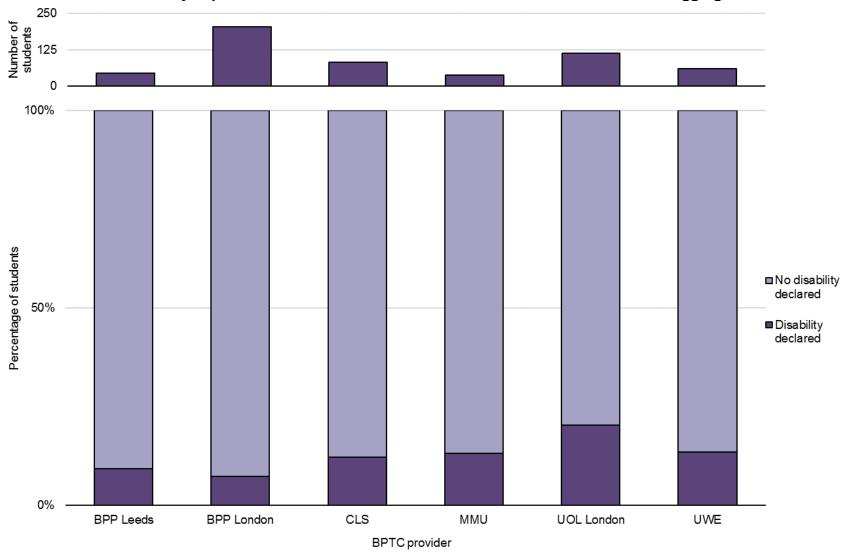
1. Students are not required to declare their ethnicity.



3. B. 8. Gender of part-time BPTC students: students from all domiciles - 2014-2016 aggregated

Note

1. Students are not required to declare their gender.



3. B. 9. Declared disability of part-time BPTC students: students from all domiciles – 2014-2016 aggregated

Note

1. Students are not required to declare their disability status.

Bar Standards Board 289 – 293 High Holborn LONDON